HEIGHT ADJUSTABLE

// 01

On the move, can't sit still, are you the modern mobile worker? If the answer to all the above is yes- don't worry, we've got just the thing. Our range of height adjustable desks is designed so that you can stretch your legs and increase your productivity while also carefully considering health and cleverly utilising multifunctionality.



CONTENTS

- 12 Height Adjustable Bench
- 14 Economy Height Adjustable Desk
- 15 Height Adjustable Desk

2 PERSON

PRBS1280/2P PRBS1480/2P

PRBS1680/2P

HEIGHT ADJUSTABLE BENCH











4 PERSON				
		Dimens	sions	RRP
	W	D	Н	
PRBS1280/4P	2400	1600	650 - 1300	£3854.00
PRBS1480/4P	2800	1600	650 - 1300	£3900.00
PRBS1680/4P	3200	1600	650 - 1300	£3942.00





2 PERSON EXTENSION

		Dimen	sions	RRP			Dimensi	ons	RRP
	W	D	Н			W	D	Н	
PRBS1280/2PX	1200	1600	650 - 1300	£1918.00	PRBSEC1263	1000	25	628	£252.00
PRBS1480/2PX	1400	1600	650 - 1300	£1941.00	PRBSEC1463	1200	25	628	£277.00
PRBS1680/2PX	1600	1600	650 - 1300	£1961.00	PRBSEC1663	1400	25	628	£302.00

TOP FINISHES // FRAME FINISH

1600 650 - 1300 **£1941.00**

1600 1600 650 - 1300 **£1961.00**
















ECONOMY HEIGHT ADJUSTABLE DESK











- The economy height adjustable desk boasts an attractive, clean style
- Standing desks increase blood flow and improve overall health
- Preset your four optimum working heights using the built-in memory and digital display
- Anti-collision
- Adjustable feet
- Featuring an adjustment range of 650-1290mm in height

RECTANGULAR DESK

		Dimensions		
	W	D	Н	
ECSS1280CP	1200	800	630 - 1290	£830.00
ECSS1480CP	1400	800	630 - 1290	£855.00
ECSS1680CP	1600	800	630 - 1290	£880.00

TOP FINISHES // FRAME FINISH

ВЕ	NO	DW
BEECH	NOVA OAK	DAR









HEIGHT ADJUSTABLE DESK



- Height-adjustable UK made desk, perfect for converting from a traditional to a standing desk during your working day
- Standing desks increase blood flow and improves overall health
- Effortless adjustment which moves 28mm per second
- Easy to operate and use
- Heat and stain resistant 25mm top and sturdy metal frame
- Adjustable feet
- Featuring an adjustment range of 650 1300mm in height

RECTANGULAR DESK

		Dimen	sions	RRP
	W	D	н	
EDKD1280CP	1200	800	650 - 1300	£1161.00
EDKD1480CP	1400	800	650 - 1300	£1227.00
EDKD1680CP	1600	800	650 - 1300	£1287.00

TOP FINISHES // FRAME FINISH














BENCH DESKING

//02

Bench desking doesn't always have to mean lots of people packed into one cramped space. The idea behind workbenches is to drive collaboration, optimise space and allow room for flexibility.

PREMIUM BENCH EXPLANATION

The Premium Bench platform is a speedy and straightforward Bench system with an edge. By using a telescopic beam, it allows the system to be fully flexible by allowing the scope to construct lots of different layouts and configurations. Change needn't mean unnecessary cost.

In addition to its sliding telescopic beam, sliding top bridges 1 can replace its existing fixed ones, and an additional large capacity cable tray 2 is available to add. Both of these extra accessories further enhance this bench systems ability to facilitate various layouts by allowing easy access to cables for alteration and hide them out of the way.

Screen

A variety of screen brackets are available dependent on the type and design of screen required.

Mass cable risers 3 are available to add to the intermediate legs to enable running cables up from the floor by a simple magnetic fixing method.

Screens Metal to metal connection allowing rigid connection for unrivaled strength Desktop Available with either cable ports or a cutout (shown) in 6 finishes and 3 widths

Cable tray Fitted to the underside of

the desktop allowing it to hinge down from either side for easy access. Includes zip tie cable points and cable holes

Intermediate leg

Added into the middle with the addition of each extra desk

End leg

Moved to the end with each additional desk

STEP 1

Top bracketGives the appearance of floating tops

Slot adjustable beams into the end legs; noting orientation and ensuring full engagement. Adjust beams to be the correct length for the desktop being used (1200 – 1800mm). The length of the beams can be secured into place using an M4 x 15mm bolt.

Slot adjustable beams into the intermediate leg or end leg (depending upon starter or extension); ensure full engagement prior to next step.

Secure cross rails to the intermediate leg using a steel top hat and secure using 4 x M6 x 15mm connector bolts.

Secure cross rails to the end leg using a steel top hat and secure using 2 x M6 x 15mm connector bolts.

Locate desktops and secure in place using the M6 x 20mm connector bolts.

STEP 2

Attach hanging brackets to the cable tray (optional accessory). The brackets simply hook onto the adjustable beam, which gives greater flexibility for any IT department.

To fit the cable riser, bolt the hook to the underside of the intermediate leg and then hook the side panel in place. Cables are then fed into position, and hook in the opposing panel to enclose the leg.

STEP 3

Attach screen brackets directly to the desktops using the bolts to secure these. Then simply slot the screens into place.

Tool rail and panel screens can be linked in-line with the integrated link strips supplied within each screen. Simply remove the upper or lower caps, discard one of the strips and use the remaining link strip by fitting on the centre line of the two screens, thus creating the link. To finish, re-fit the caps in place.

8 E&EO. All items are subject to VAT, where applicable.

1 PERSON STARTER

PRB1280CP/1P

PRB1480CP/1P

PRB1680CP/1P

Cut-out Option

PRB1280CO/1P

PRB1480CO/1P

PRB1680CO/1P

PREMIUM BENCH

















Cut-out Option	Cable Port Option	Dimensions		S	RRP
		W	D	Н	
PRB1280CO/1PX	PRB1280CP/1PX	1200	800	720	£341.00
PRB1480CO/1PX	PRB1480CP/1PX	1400	800	720	£361.00
PRB1680CO/1PX	PRB1680CP/1PX	1600	800	720	£382.00





2 PERSON STARTER

Cut-out Option	Cable Port Option	Dimensions			RRP
		W	D	Н	
PRB1280CO/2P	PRB1280CP/2P	1200	1600	720	£611.00
PRB1480CO/2P	PRB1480CP/2P	1400	1600	720	£632.00
PRB1680CO/2P	PRB1680CP/2P	1600	1600	720	£652.00

2 PERSON EXTENSION

Cut-out Option	Cable Port Option	Dimensions		RRP	
		W	D	Н	
PRB1280CO/2PX	PRB1280CP/2PX	1200	1600	720	£516.00
PRB1480CO/2PX	PRB1480CP/2PX	1400	1600	720	£536.00
PRB1680CO/2PX	PRB1680CP/2PX	1600	1600	720	£557.00

TOP FINISHES // FRAME FINISH

720 **£361.00**

720 **£382.00**



1600 800 720 **£402.00**















- Features a telescopic beam that allows the system to be flexible by allowing the scope to construct different configurations; this is ideal for saving costs in an evolving office



FIXED BEAM BENCH EXPLANATION

Bench is a speedy and straightforward system to assemble, using a minimum number of tools. Bench uses laser-cut rails and end legs to allow interference fit 'splicing' of the two parts together, offering unrivalled strength and lateral stability. Fitting of the tops is the final part of this connection, effectively laminating the entire structure together.

Clever 'hinge down' cable trays can be added by merely bolting the cable tray brackets to the tops. Mass cable risers are available to add to the intermediate legs to enable running cables up from the floor by simply bolting in the hook and clipping in place.

Lastly, screens are fitted using 'metal-to-metal' connection by bolting the screen brackets to the legs and then sliding the screens onto the bracket. This connection then offers rigid screen fixing for the ability to mount monitor arms or other accessories as required. For more detail, please see the three simple steps below:

Cable tray Fitted to the underside of the desktop allowing hinging down from either side for easy access. Includes zip tie cable points and cable holes Desktop Available in 6 finishes and 3 widths

Intermediate leg Added into the middle

with the addition of each extra desk

End leg

Moved to the end with each additional desk

STEP 1

Slot cross rails into the end legs; noting orientation and ensuring full engagement.
Secure cross rails to end legs using the M6 x
15mm connector bolts on the underside.

Slot cross rails into the intermediate leg or end leg (depending upon starter or extension); ensure full engagement prior to the next step.

Secure cross rails to the intermediate leg using M6 x 15mm connector bolts on underside. Insert end caps into open ends of cross rails. Insert desktop spacers into holes provided on legs.

Locate desktops and secure in place using the M6 x 55mm connector bolts making sure they pass through the desktop spacers, therefore, completing the frame.

STEP 2

Cable management riser
Can be added into intermediate
leg to help control cables

Cable trays first need hanging brackets breaking off each end of the tray. These brackets can then be screwed directly to the pre-inserted positions on the underside of the desktops. The tray then simply hooks in place.

To fit the cable riser, bolt the hook to the underside of the intermediate leg and then hook the side panel in place. Finally, feed cables into position, hook in the opposing panel to enclose the leg.

STEP 3

Screens

Metal to metal connection

unrivaled strength

allowing rigid connection for

Fix the end leg brackets with M8 bolts provided, to the end legs. Then fix the intermediate brackets with the M8 bolts provided to the intermediate leg, then simply slot the screens in place.

The screens can then be linked in-line with the integrated link strips supplied within each screen. Simply remove the upper or lower caps, discard one of the strips and use the remaining link strip by fitting on the centre line of the two screens, thus creating the link. To finish, re-fit the caps in place.

SINGLE BENCH











2 PERSON

	RRP	Cut-out Option	Cable Port Option	Dimensions		ns	RRP
1				W	D	Н	
10	£330.00	CB1280CO/2SP	CB1280CP/2SP	2400	800	740	£560.00
10	£357.00	CB1480CO/2SP	CB1480CP/2SP	2800	800	740	£620.00
10	£371.00	CB1680CO/2SP	CB1680CP/2SP	3200	800	740	£650.00

SINGLE EXTENSION

Cut-out Option	Cable Port Option	Dimensions			RRP
		W	D	Н	
CB1280CO/1PX	CB1280CP/1PX	1200	800	740	£310.00
CB1480CO/1PX	CB1480CP/1PX	1400	800	740	£342.00
CB1680CO/1PX	CB1680CP/1PX	1600	800	740	£356.00

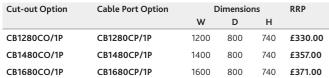
RETURN

	Dimensions			RRP
	W	D	Н	
CB6080/1RT	600	800	740	£243.00
CB6010/1RT	600	1000	740	£254.00

- Modular bench desking range, ideal for modern offices with scope to expand
- Horizontal and vertical cable management options available



1 PERSON



















BACK TO BACK BENCH













2 PERSON

Cut-out Option	Cable Port Option	Dimensions			RRP
		W	D	Н	
CB1280CO/2P	CB1280CP/2P	1200	1600	740	£549.00
CB1480CO/2P	CB1480CP/2P	1400	1600	740	£603.00
CB1680CO/2P	CB1680CP/2P	1600	1600	740	£631.00

4 PERSON

Cut-out Option	Cable Port Option	Dimensions			RRP
		W	D	Н	
CB1280CO/4P	CB1280CP/4P	2400	1600	740	£898.00
CB1480CO/4P	CB1480CP/4P	2800	1600	740	£1008.00
CB1680CO/4P	CB1680CP/4P	3200	1600	740	£1062.00

2 PERSON EXTENSION

Cut-out Option	Cable Port Option	Dimensions			RRP
		W	D	Н	
CB1280CO/2PX	CB1280CP/2PX	1200	1600	740	£462.00
CB1480CO/2PX	CB1480CP/2PX	1400	1600	740	£505.00
CB1680CO/2PX	CB1680CP/2PX	1600	1600	740	£538.00

D-END

• D-end only fits a 2 person unit

	D	RRP		
	W	D	Н	
CB1660DE	1600	600	740	£222.00
D and brackets included as standard				

 Modular bench desking range, ideal for modern offices with scope to expand • Horizontal and vertical cable management options available

TOP FINISHES // FRAME FINISH







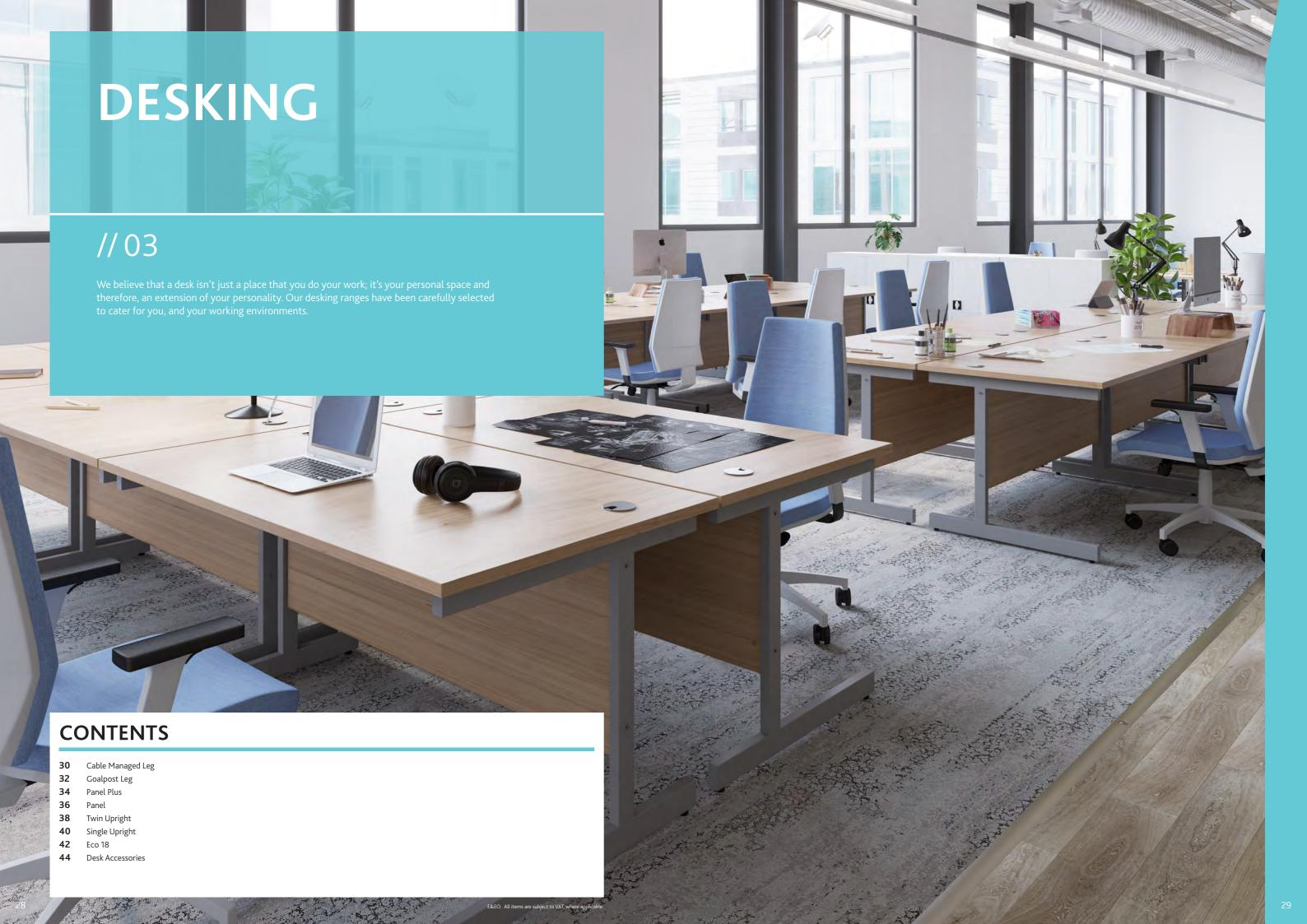












CABLE MANAGED LEG

600 DEEP RECTANGULAR DESK

CAB1260REC

CAB1460REC

CAB1660REC

CAB1860REC

















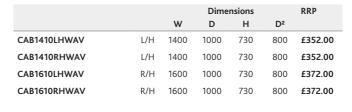






		D	imensio	ns	RRP
		W	D	Н	
(CAB8080REC	800	800	730	£252.00
(CAB1280REC	1200	800	730	£312.00
(CAB1480REC	1400	800	730	£322.00
(CAB1680REC	1600	800	730	£332.00
(CAB1880REC	1800	800	730	£342.00





RADIAL DESK

			RRP			
		W	D	Н	D ²	
CAB1212(*)RAD	L/H & R/H	1200	1200	730	800	£375.00
CAB1412(*)RAD	L/H & R/H	1400	1200	730	800	£400.00
CAB1612(*)RAD	L/H & R/H	1600	1200	730	800	£428.00
CAB1812(*)RAD	L/H & R/H	1800	1200	730	800	£438.00

* Please specify LH or RH in code, e.g CAB1212 \mathbf{LH} RAD for left hand desk

TOP FINISHES // FRAME FINISH

1800 600 730 **£332.00**

730 **£242.00**

730 **£302.00**

730 **£322.00**















- Integrated cable management to ensure a safe and tidy work space
- For stocked screens, see page 60



GOALPOST LEG

















600 DEEP RECTANGULAR DESK

GP1260REC

GP1460REC

GP1660REC

GP1860REC

DEEP RECTANG	GULAR DESK
--------------	------------

D	Dimensio	ns	RRP			Dime	nsions	RRP
W	D	Н			ν	/ [Н	
1200	600	730	£242.00	GP1280REC	120	00 80	0 730	£252.00
1400	600	730	£252.00	GP1480REC	14	00 80	730	£262.00
1600	600	730	£272.00	GP1680REC	160	00 80	730	£282.00
1800	600	730	£282.00	GP1880REC	180	00 80	730	£292.00

RECTANGULAR DESK WITH RETURN





		Dimensions			RRP
		W	D	Н	
GP1212(*)RAD	L/H & R/H	1200	1200	730	£350.00
GP1412(*)RAD	L/H & R/H	1400	1200	730	£380.00
GP1612(*)RAD	L/H & R/H	1600	1200	730	£402.00
GP1812(*)RAD	L/H & R/H	1800 1200 730		£420.00	

* Please specify LH or RH in code, e.g GP1212**LH**RAD for left hand desk

TOP FINISHES // FRAME FINISHES







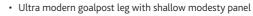












• For stocked screens, see page 60



PANEL PLUS





















600 DEEP RECTANGULAR DESK

PP1660REC PP1860REC

	D	imensio	ns	RRP	
	W	D	Н		
PP8060REC	800	600	730	£177.00	PP8080RI
PP1260REC	1200	600	730	£217.00	PP1280RE
PP1460REC	1400	600	730	£250.00	PP1480RE

800 DEEP RECTANGULAR DESK

	Dimensions			RRP
	W	D	Н	
PP8080REC	800	800	730	£184.00
PP1280REC	1200	800	730	£227.00
PP1480REC	1400	800	730	£260.00
PP1680REC	1600	800	730	£270.00
PP1880REC	1800	800	730	£298.00

TOP FINISHES



1600 600 730 **£260.00**

1800 600 730 **£286.00**











WAVE DESK

		Dimensions				RRP
		W	D	Н	D ²	
PP1410LHWAV	L/H	1400	1000	730	800	£282.00
PP1410RHWAV	R/H	1400	1000	730	800	£282.00
PP1610LHWAV	L/H	1600	1000	730	800	£302.00
PP1610RHWAV	R/H	1600	1000	730	800	£302.00



		Dimensions				RRP
		W	D	Н	D ²	
PP1212(*)RAD	L/H & R/H	1200	1200	730	800	£252.00
PP1412(*)RAD	L/H & R/H	1400	1200	730	800	£282.00
PP1612(*)RAD	L/H & R/H	1600	1200	730	800	£292.00
PP1812(*)RAD	L/H & R/H	1800	1200	730	800	£382.00

* Please specify LH or RH in code, e.g PP1212**LH**RAD for left hand desk

- All desks come with white legs and modesty panels
- Contemporary panel desk with integrated grey cable ports
- · Metal to metal fixings for added strength
- Adjustable feet for levelling on uneven floors
- For stocked screens, see page 60



PANEL



















600 DEEP RECTANGULAR DESK

	- 1	Dimensions		
	W	D	Н	
PAN8060REC	800	600	730	£177.00
PAN1260REC	1200	600	730	£217.00
PAN1460REC	1400	600	730	£250.00
PAN1660REC	1600	600	730	£260.00
PAN1860REC	1800	600	730	£286.00

800 DEEP RECTANGULAR DESK

D	Dimensions		
W	D	Н	
800	800	730	£184.00
1200	800	730	£227.00
1400	800	730	£260.00
1600	800	730	£270.00
1800	800	730	£298.00
	W 800 1200 1400 1600	W D 800 800 1200 800 1400 800 1600 800	W D H 800 800 730 1200 800 730 1400 800 730 1600 800 730

TOP FINISHES // FRAME FINISH

















WAVE DESK

		Dimensions			RRP	
		W	D	Н	D ²	
PAN1410LHWAV	L/H	1400	1000	730	800	£282.00
PAN1410RHWAV	R/H	1400	1000	730	800	£282.00
PAN1610LHWAV	L/H	1600	1000	730	800	£302.00
PAN1610RHWAV	R/H	1600	1000	730	800	£302.00

RADIAL DESK

		Dimensions				RRP
		W	D	Н	D ²	
PAN1212(*)RAD	L/H & R/H	1200	1200	730	800	£252.00
PAN1412(*)RAD	L/H & R/H	1400	1200	730	800	£282.00
PAN1612(*)RAD	L/H & R/H	1600	1200	730	800	£292.00
PAN1812(*)RAD	L/H & R/H	1800	1200	730	800	£382.00

* Please specify LH or RH in code, e.g PAN1212LHRAD for left hand desk

- Contemporary panel desk with integrated grey cable ports
- · Metal to metal fixings for strength
- Adjustable feet for levelling on uneven floors
- For stocked screens, see page 60



TWIN UPRIGHT LEG

600 DEEP RECTANGULAR DESK

TWU1260REC

TWU1460REC

TWU1660REC

TWU1860REC

















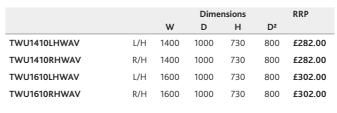






	D	Dimensio	ns	RRP
	W	D	Н	
TWU8080REC	800	800	730	£184.0
TWU1280REC	1200	800	730	£227.00
TWU1480REC	1400	800	730	£260.0
TWU1680REC	1600	800	730	£270.0
TWU1880REC	1800	800	730	£298.0

WAVE DESK





RADIAL DESK

• A cost-effective workstation range with white or silver cantilever legs and a range of wooden desktop finishes

		Dimensions				RRP
		W	D	Н	D ²	
TWU1212(*)RAD	L/H & R/H	1200	1200	730	800	£252.00
TWU1412(*)RAD	L/H & R/H	1400	1200	730	800	£282.00
TWU1612(*)RAD	L/H & R/H	1600	1200	730	800	£292.00
TWU1812(*)RAD	L/H & R/H	1800	1200	730	800	£382.00
	5					

* Please specify LH or RH in code, e.g TWU1212 ${f LH}$ RAD for left hand desk

TOP FINISHES // FRAME FINISH

1800 600 730 **£286.00**

730 **£177.00**

730 **£217.00**















• Adjustable feet for levelling on uneven floors

• Grey cable ports supplied as standard

• For stocked screens, see page 60



SINGLE UPRIGHT LEG

















600 DEEP RECTANGULAR DESK

SU8060REC

SU1260REC

SU1460REC

SU1660REC

SU1860REC

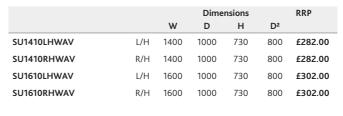






		Dimensions		
	W	D	Н	
SU8080REC	800	800	730	£184.00
SU1280REC	1200	800	730	£227.00
SU1480REC	1400	800	730	£260.00
SU1680REC	1600	800	730	£270.00
SU1880REC	1800	800	730	£298.00







		Dimensions				RRP	
		W	D	Н	D ²		
SU1212(*)RAD	L/H & R/H	1200	1200	730	800	£252.00	
SU1412(*)RAD	L/H & R/H	1400	1200	730	800	£282.00	
SU1612(*)RAD	L/H & R/H	1600	1200	730	800	£292.00	
SU1812(*)RAD	L/H & R/H	1800	1200	730	800	£382.00	
*D							

* Please specify LH or RH in code, e.g SU1212**LH**RAD for left hand desk

TOP FINISHES // FRAME FINISH

1800 600 730 **£286.00**







RRP

730 **£177.00**

730 **£217.00**











- Adjustable feet for levelling on uneven floors Modesty panels included
- For stocked screens, see page 60

Modern cantilever leg desk with integrated grey cable ports



ECO 18











SINGLE DESK						
	D	Dimensions				
	W	D	Н			
EF1275REC	1200	750	730	£151.00		
EF1575REC	1500	750	730	£181.00		
FF1875RFC	1800	750	730	£191.00		



SINGLE DESK & 2 DRAWER PEDESTAL

	Dimensions			RRP
	W	D	Н	
EF1275REC2DP	1200	750	730	£252.00
EF1575REC2DP	1500	750	730	£282.00
EF1875REC2DP	1800	750	730	£282.00



SINGLE DESK & 3 DRAWER PEDESTAL

	Dimensions			RRP
	W	D	Н	
EF1275REC3DP	1200	750	730	£252.00
EF1575REC3DP	1500	750	730	£282.00
EF1875REC3DP	1800	750	730	£282.00



SINGLE DESK & 2 + 3 DRAWER PEDESTALS

	Dimensions		RRP	
	W	D	Н	
EF1575REC5DP	1500	750	730	£352.00
EF1875REC5DP	1800	750	730	£382.00



PANEL DESK

	Dimensions		RRP	
	W	D	Н	
EP1075REC	1000	750	726	£141.00
EP1275REC	1200	750	726	£151.00
EP1575REC	1500	750	726	£171.00



2 & 3 DRAWER MOBILE PEDESTALS

		Dimensions		RRP	
		W	D	Н	
EMP2D	2 Drawer	1500	750	525	£181.00
EMP3D	3 Drawer	1800	750	525	£181.00

TOP FINISHES









DESK ACCESSORIES



POLE MOUNTED MONITOR ARM

		RRP
МВМА	Available in black, silver and white	£78.00

- Cable management clips
- Includes pre-assembled clamp and through desk fixing
- Installed in under 2 minutes without the use of any tools



TWIN POLE MOUNTED MONITOR ARM

		RRP
MBTA	Available in black, silver and white	£114.00

- Cable management clips
- Includes pre-assembled clamp and through desk fixing
- Installed in under 2 minutes without the use of any tools



SINGLE SPRING ASSISTED MONITOR ARM

		RRP
SGAMA	Available in black and white	£259.00

• Discrete cable management



TWIN SPRING ASSISTED MONITOR ARM

		NNP
TGAMA	Available in black and white	£382.00

- Discrete cable management
- Screens must be the same make, size and weight on either side



DESKTOP POWER MODULES

		RRP
DM02	2 power sockets & twin USB ports	£160.00
DM03	2 power sockets, twin USB ports & 1 data port	£176.00
DM04	2 power sockets & 2 data ports	£94.00

- Does not come with power lead as standard
- · Available in black and white
- Clamps to the back of the desk
- Sockets all individually fused plus 1 spare fuse per socket in unique holder



POWER MODULES

		RRP
PM2BK	Power module	£183.00
PMCB3M	3m power cable	£30.00

- Power module cable: 1 x UK socket, 2 x smart charge, 500mm lead, 3m length
- Fits in cable port hole





	Length	RRP
PMCB2M	2m	£27.00
PMCB3M	3m	£30.00
PMCB4M	4m	£35.00
PMCB5M	5m	£39.00



POWER MODULES

		RRP
UPM203	2 point power socket	£42.00
UPM303	3 point power socket	£58.00
UPM403	4 point power socket	£68.00

- Power Modules can be linked in series with connector leads (see below connector leads)
- UK individually fused 5A power sockets
- Only available in black



MAGNETIC SINGLE CABLE RISER

Colour	RRP
Silver	£21.00
White	£21.00
	Silver

• Fits Goalpost leg desk, Premium Bench and Bench



VERTICAL CABLE MANAGER

		RRP
CBS	Available in black, silver and white	£38.00

- Flexible design provides protection and movement
- Can accommodate cables totalling up to approximately 2.5cm x 2.5cm

- A sturdy steel mesh basket ensures cables are neat, safe and visible
- Can be cut to required length







E&EO. All items are subject to VAT, where applicable.



DIVIDE TYPE 1 SCREEN - SINGLE TOOLRAIL







FABRIC FINISH // FRAME FINISH












- Robust aluminium extruded frame
- Fully upholstered in fire retardant fabric
- Straight top screen profile
- Integral linking strip
- Superior build quality
- · Lightweight construction
- Epoxy powder coated frame available in white or silver
- Comes with black feet as standard
- Stabilising foot available. Please order two Delta feet for each screen

	Dime	nsions	RRP		Dime	Dimensions	
	W	Н			W	Н	
TKFST1Z0810UN	800	1125	£337.00	TKFST1Z0815UN	800	1500	£362.00
TKFST1Z1010UN	1000	1125	£388.00	TKFST1Z1015UN	1000	1500	£415.00
TKFST1Z1210UN	1200	1125	£388.00	TKFST1Z1215UN	1200	1500	£415.00
TKFST1Z1410UN	1400	1125	£415.00	TKFST1Z1415UN	1400	1500	£440.00
TKFST1Z1610UN	1600	1125	£415.00	TKFST1Z1615UN	1600	1500	£440.00
TKFST1Z1810UN	1800	1125	£440.00	TKFST1Z1815UN	1800	1500	£491.00
TKFST1Z0812UN	800	1200	£337.00	TKFST1Z0818UN	800	1800	£415.00
TKFST1Z1012UN	1000	1200	£388.00	TKFST1Z1018UN	1000	1800	£440.00
TKFST1Z1212UN	1200	1200	£388.00	TKFST1Z1218UN	1200	1800	£440.00
TKFST1Z1412UN	1400	1200	£415.00	TKFST1Z1418UN	1400	1800	£466.00
TKFST1Z1612UN	1600	1200	£415.00	TKFST1Z1618UN	1600	1800	£466.00
TKFST1Z1812UN	1800	1200	£466.00				
				TKFST2ZDFOOT - Delta foot (each)		£33.00	









FABRIC FINISH // FRAME FINISH









- · Robust aluminium extruded frame
- Fully upholstered in fire retardant fabric
- Straight top screen profile
- Integral linking strip
- Superior build quality
- · Lightweight construction
- Stabilising foot available. Please order two Delta feet for each screen
- Epoxy powder coated frame available in white or silver



	Dimensions		RRP
	W	Н	
TKFST2Z0810UN	800	1125	£352.00
TKFST2Z1010UN	1000	1125	£404.00
TKFST2Z1210UN	1200	1125	£404.00
TKFST2Z1410UN	1400	1125	£456.00
TKFST2Z1610UN	1600	1125	£456.00
TKFST2Z1810UN	1800	1125	£476.00
TKFST2ZDFOOT - Delta foot (each)			£33.00

* Priced in Band 1 fabric

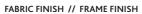
* Priced in Band 1 fabric E&EO. All items are subject to VAT, where applicable.

MOBILE SCREENS



















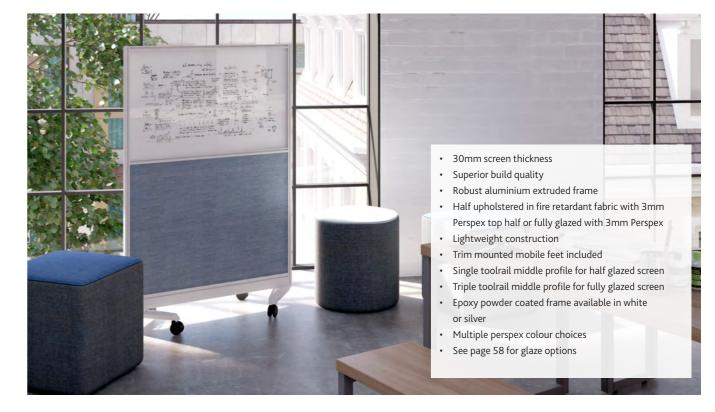
TYPE 1 - SINGLE TOOLRAIL

Dime	nsions	RRP
W	Н	
800	1500	£543.00
1000	1500	£621.00
800	1800	£558.00
1000	1800	£646.00
	800 1000 800	W H 800 1500 1000 1500 800 1800



TYPE 2 - TRIPLE TOOLRAIL

	Dime	Dimensions	
	W	Н	
TKT2SKT0815UN	800	1500	£558.00
TKT2SKT1015UN	1000	1500	£621.00
TKT2SKT0818UN	800	1800	£573.00
TKT2SKT1018UN	1000	1800	£662.00



FABRIC FINISH // FRAME FINISH









TYPE 3 - HALF GLAZED

	Dimensions		RRP
	W	Н	
TKT3SKT0815UN	800	1500	£621.00
TKT3SKT1015UN	1000	1500	£646.00
TKT3SKT0818UN	800	1800	£646.00
TKT3SKT1018UN	1000	1800	£672.00

TYPE 4 - FULLY GLAZED

	Dime	ensions	RRP
	W	Н	
TKT4SKT0815UN	800	1500	£672.00
TKT4SKT1015UN	1000	1500	£697.00
TKT4SKT0818UN	800	1800	£697.00
TKT4SKT1018UN	1000	1800	£723.00

* Priced in Band 1 fabric

CONTEMPO SCREENS





ELCO SCREENS









TYPE 1 - ROUNDED

TYPE 3 - CHAMFER

	Dimensions		RRP
	W	Н	
TKT1COSY12UN	1200	380	£229.00
TKT1COSY14UN	1400	380	£250.00
TKT1COSY16UN	1600	380	£270.00

	Dime	ISIONS	KKP
	W	Н	
TKT3COSY12UN	1200	380	£229.00
TKT3COSY14UN	1400	380	£250.00
TKT3COSY16UN	1600	380	£270.00





STRAIGHT

TKDMSECST12UN TKDMSECST14UN 1400 380 **£156.00** TKDMSECST16UN 380 **£177.00**

ARC

	Dimer	nsions	RRP
	W	Н	
TKDMSECA12UN	1200	380	£146.00
TKDMSECA14UN	1400	380	£156.00
TKDMSECA16UN	1600	380	£177.00



- Defines the working zone on bench and desk systems
- · Allows privacy; increasing productivity
- 25mm screen thickness
- Fully upholstered screen with matching fabric trim
- Fully upholstered in fire retardant fabric
- Accessory hanging facility available, see page 57
- Radiused on all four corners
- Superior build quality
- Grip is simple and fast to reposition no bracket needed // NOTE: Only fits 25mm desktops

GRIP

	Dime	nsions	RRP
	W	Н	
TKDMSECGREGUIN	600	352	£209.00





* Priced in Band 1 fabric

53



52


LYLE DESK SCREENS












STRAIGHT

WAVE

	Dimensions		RRP
	W	Н	
TKDMSLYST10UN	1000	380	£104.00
TKDMSLYST12UN	1200	380	£114.00
TKDMSLYST14UN	1400	380	£124.00
TKDMSLYST16UN	1600	380	£135.00

	Dime	nsions	RRP
	W	Н	
TKDMSLYWV10UN	1000	380	£104.00
TKDMSLYWV12UN	1200	380	£114.00
TKDMSLYWV14UN	1400	380	£124.00
TKDMSLYWV16UN	1600	380	£135.00



• See page 52 for brackets

ARC

	Dime	nsions	RRP
	W	Н	
TKDMSLYA10UN	1000	380	£104.00
TKDMSLYA12UN	1200	380	£114.00
TKDMSLYA14UN	1400	380	£124.00
TKDMSLYA16UN	1600	380	£135.00

FABRIC FINISH // TRIM FINISH





* Priced in Band 1 fabric


TOOLRAIL SCREENS





55





TYPE 2 TOOLBAR

	Dimensions		RRP
	W	Н	
TKDMSTR12UN	1200	380	£232.00
TKDMSTR14UN	1400	380	£243.00
TKDMSTR16UN	1600	380	£254.00

TYPE 2 RETURN TOOLBAR

	Dime	nsions	RRP
	W	Н	
TKDMSTR80RUN	785	380	£126.00





TYPE 3 HALF GLAZED

	Dime	RRP	
	W	Н	
TKDMSHG12UN	1200	380	£209.00
TKDMSHG14UN	1400	380	£229.00
TKDMSHG16UN	1600	380	£250.00

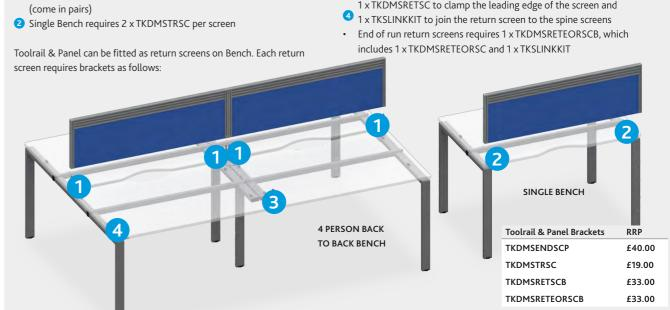
TYPE 3 RETURN HALF GLAZED

	Dime	nsions	RRP
	W	Н	
TKDMSHG80RUN	785	380	£177.00

TOOLRAIL & PANEL BRACKETS

These are fitted with 'metal-to-metal' connection brackets as follows:

- 1 Back to back Bench requires 1 x TKDMSENDSCP per screen
- Mid run return screens requires 1 x TKDMSRETSCB, which includes 1 x TKDMSRETSC to clamp the leading edge of the screen and



PANEL SCREENS






SCREEN ACCESSORIES







TYPE 5 WAVE

	Dime	nsions	RRP
	W	Н	
TKDMSW12UN	1200	380	£126.00
TKDMSW14UN	1400	380	£146.00
TKDMSW16UN	1600	380	£167.00

TYPE 5 RETURN WAVE

	Dime	nsions	RRP
	W	Н	
TKDMSW80RUN	785	380	£105.00





TYPE 6 ARC

	Dime	nsions	RRP
	W	Н	
TKDMSA12UN	1200	380	£126.00
TKDMSA14UN	1400	380	£146.00
TKDMSA16UN	1600	380	£167.00

TYPE 6 RETURN ARC

	Dime	nsions	RRP
	W	Н	
TKDMSA80RUN	785	380	£105.00





TYPE 7 STRAIGHT PVC TOP

* Priced in Band 1 fabric

	Dime	nsions	RRP
	W	Н	
TKDMSP12	1200	380	£144.00
TKDMSP14	1400	380	£148.00
TKDMSP16	1600	380	£155.00

TYPE 7 RETURN STRAIGHT PVC TOP

	Dime	nsions	RRP
	W	Н	
TKDMSP80RUN	785	380	£105.00

FABRIC FINISH // FRAME FINISH







ACCESSORY RAIL

TOOLRAIL ACCESSORIES

TKDMSTRPTA4

TKDMSTRPEN

TKDMSTRTP

TKDMSTRPH

	Din	nensions	RRP
	Rail Width	To Fit Screen Width	
TKDMSTR08AR	600	800	£26.00
TKDMSTR10AR	800	1000	£28.00
TKDMSTR12AR	1000	1200	£31.00
TKDMSTR14AR	1200	1400	£33.00
TKDMSTR16AR	1400	1600	£38.00

- Handy accessory rail simply slots over the top of a straight screen, allowing screen accessories to be utilised
- Available in 5 different widths to suit varying screen sizes
- Epoxy powder coated to match desk frames

// NOTE: Sizes are to suit screen size - actual lengths are 200mm shorter





RRP

£30.00

£25.00

£25.00

£25.00

FINISHES

A4 Letter Tray

Pencil Pot

Trinket Pot

Phone Holder





- A unique set of screen hung accessories to provide personal storage above the desk
- All accessories can be hung from the Elco accessory rail and Toolrail screens
- The phone holder is compatible with a wide range of smartphones, such as an Iphone X for size reference
- The pencil and trinket pots help tidy worksurfaces by lifting personal effects off the desktop
- · Available in white and silver finish





SCREEN FINISH GUIDE

Too much choice? Let us help you with that. Whether it's a Granite grey, an Ocean blue or a Jezebel red; we've created a guide to help you pick your perfect fabric.

Should you need more information regarding screen finishes and their application, please give us a call.

TOOLRAIL / PANEL / DIVIDE / MOBILE SCREENS

Screen Fabric Bands				
Band 1	Band 2	Band 3	Band 4	
Cara	Lucia	Gravity	24/7 Flax	
	L2	Advantage	24/7+	
	Racer	Manhattan	Main Line Flax	
	Phoenix	Canopy	Hi-Tech	
	Era	Sprint	Synergy	
	Castillo	Xtreme	Hemp	
	Citadel	Chateau	Landscape Synergy	
	Sonus	X2	Silk	
	Rivet	Velocity	Intervene Plain & Texture	
	Lucia CS	Nexus	Blazer	
		Blazer Lite	Aquarius	
		Urban	Track	
		Synergy 170	Oxygen	
		Main Line Plus	Halcyon - Linden	
		Aspect	Halcyon - Cedar	
		Patina	Halcyon - Poplar	

ELCO SCREENS

Screen Fabric Bands				
Band 1	Band 2	Band 3	Band 4	
Cara	Lucia L2 Racer Era Castillo Sonus	Nexus Blazer Lite Synergy 170	_	
	Lucia CS			

CONTEMPO SCREENS

	Screen Fa	bric Bands	
Band 1	Band 2	Band 3	Band 4
_	_	Blazer Lite	_

PERSPEX SELECTION

Colour	Toolrail	Divide	Mobile
Aurora Violet	•	•	•
Perfect Plum	•	•	•
Acid Green	•	•	_
Chilli Red	•	•	•
Mandarin Orange	•	•	•
Lime Zest	•	•	•
Glacier Green	•	•	•
Electric Blue	•	•	•
Polar White	•	•	•
Slate Grey	•	•	•
Opal (drywipe)	_	_	•



MAGNUM SCREENS





FINISHES



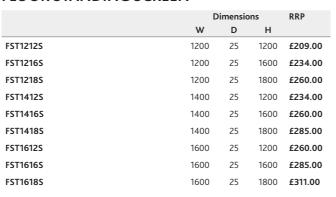




• Made from fire retardant materials

Feet included







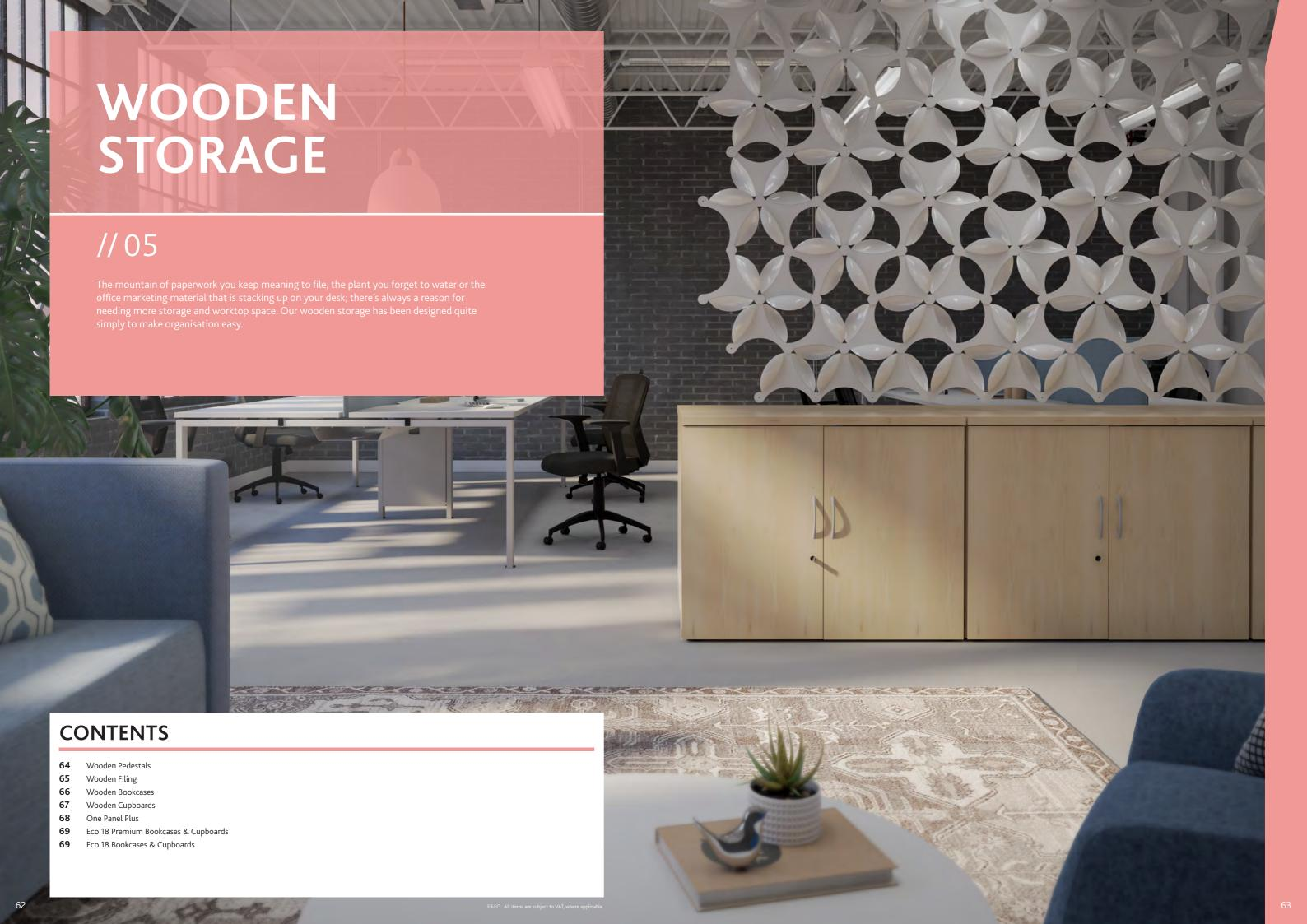
STRAIGHT SCREEN

	5			
	D	imensio	ns	RRP
	W	D	Н	
DMS1200S	1200	25	400	£91.00
DMS1400S	1400	25	400	£101.00
DMS1600S	1600	25	400	£111.00
DMS1800S	1800	25	400	£121.00

- Strong and durable construction
- Made from fire retardant materials
- G-clamp brackets included







WOODEN PEDESTALS









WOODEN FILING













Fixed glides

TESUDP3

3 DRAWER DESK HIGH MOBILE PEDESTAL

Hidden castors

TESUHMP3

690 **£276.00**





HEAVY DUTY SIDE FILER

		Dimensio	ns	RRP
	W	D	Н	
TKDH800SF	800	600	730	£658.00



2 DRAWER MOBILE PEDESTAL

UNDER DESK STATIC PEDESTAL

		Dimensio	ns	RRP
	W	D	Н	
TESMP2	404	500	595	£196.00



3 DRAWER MOBILE PEDESTAL

		Dimensions		
	W	D	Н	
TESMP3	400	500	595	£196.00

// NOTE: Does not support A4 or Foolscap filing



2 & 3 DRAWER FILING CABINETS

		Dimensio	ns	RRP
	W	D	Н	
TES2FC	464	600	710	£352.00
TES3FC	464	600	1030	£382.00



	1	Dimensions		
	W	D	Н	
TES4FC	464	600	1365	£483.00







2 DRAWER FIXED PEDESTAL

	Dimensions			RRP
	W	D	Н	
TESHP2	404	500	495	£191.00
TESHP2/655	404	655	495	£193.00

// NOTE: TESHP2/655 can only be used with single upright desks



3 DRAWER FIXED PEDESTAL

FINISHES





WOODEN BOOKCASES





WOODEN CUPBOARDS







FINISHES

















- 25mm top and bottom panels
- Black adjustable feet for levelling
- Fully adjustable shelves





FINISHES
















- 25mm top and bottom panels
- Lockable doors with silver handles
- Black adjustable feet for levelling
- Fully adjustable shelves

WDS745CP WDS845CP WDS1045CP WDS1245CP WDS1645CP WDS1845CP WDS1845CP	1 1 2 3 3 4	800 800 800 800 800	Dimension D 450 450 450 450	730 800 1000	£242. £302.
WDS845CP WDS1045CP WDS1245CP WDS1645CP WDS1845CP	1 2 3 3	800 800 800	450 450	800 1000	£242. £242. £302.
WDS1045CP WDS1245CP WDS1645CP WDS1845CP	2 3 3	800 800	450	1000	£302.
WDS1245CP WDS1645CP WDS1845CP	3	800			
WDS1645CP WDS1845CP	3		450	1200	
WDS1845CP		800		1200	£342
	1		450	1600	£362
WDS2045CP	4	800	450	1800	£382
	4	800	450	2000	£423
1					

PANEL PLUS CUPBOARDS







DOOR FINISHES // FRAME FINISH














1		Lockable doors with s Black adjustable feet	silver handle	es			
	i		Shelves	W	Dimensio D	ns H	RRP
		WDS745CPWH	1	800	450	730	£242.00
		WDS845CPWH	1	800	450	800	£242.00
SALATA TAKE		WDS1045CPWH	2	800	450	1000	£302.00
		WDS1245CPWH	3	800	450	1200	£342.00
		WDS1645CPWH	3	800	450	1600	£362.00
		WDS1845CPWH	4	800	450	1800	£382.00
1.1		WDS2045CPWH	4	800	450	2000	£423.00
				11			

ECO 18 PREMIUM BOOKCASES & CUPBOARDS



18MM SHELVES & BACK THICKNESS



FINISHES





ECO 18 BOOKCASES & CUPBOARDS



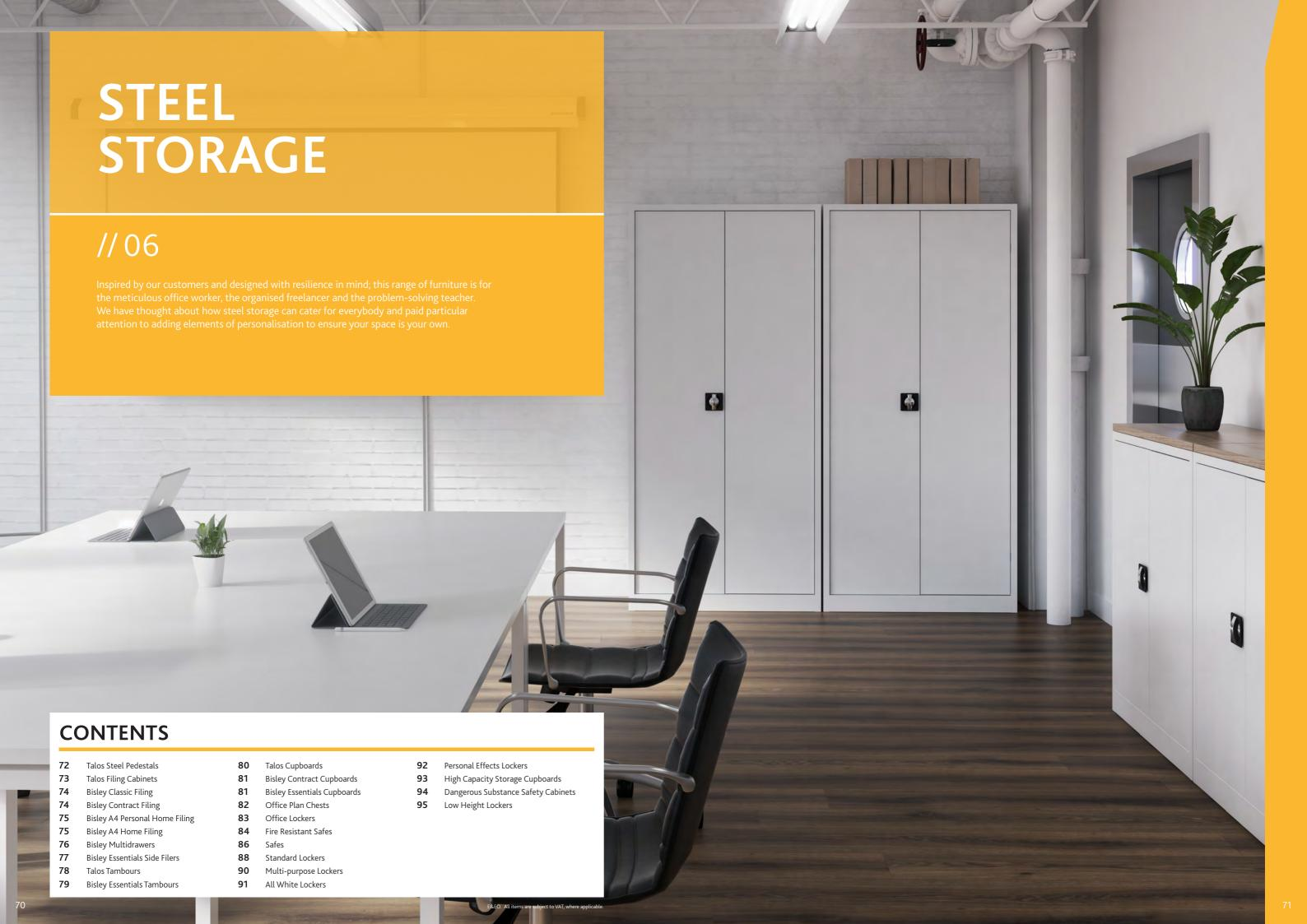




- 3mm one piece MFC back panel
- Floating shelves (apart from 1750 high which has 1 fixed shelf)
- Wood finishes match Eco 18 range only

		Shelves	Dimensions			RRP
			W	D	Н	
E800BC	Bookcase	1	750	400	800	£121.00
E1200BC	Bookcase	2	750	400	1200	£156.00
E1750BC	Bookcase	3	750	400	1750	£186.00
E800CP	Cupboard	1	750	400	800	£201.00
E1200CP	Cupboard	2	750	400	1200	£257.00
E1750CP	Cupboard	3	750	400	1750	£287.00

E&EO. All items are subject to VAT, where applicable.



TALOS STEEL PEDESTALS





		Dimensions		
	W	D	Н	
TKIISMP3	380	470	615	£257.00

• Pen tray included with this model













SLIMLINE MOBILE PEDESTAL

	L	/IIIIeiisio	15	KKF
	W	D	Н	
TKUSSMP3	300	470	615	£257.00

FINISHES





TALOS FILING CABINETS COMPONENT GUARANTEE



FINISHES // TOP FINISHES















BISLEY CLASSIC FILING



- Built to last fully welded construction
- · Double skin drawer fronts
- · Suitable for foolscap and A4 filing



	Drawers	Dimensions		Dimensions		ns	RRP
		W	D	Н			
BS2E	2	470	622	711	£362.00		
BS3E	3	470	622	1016	£443.00		
BS4E	4	470	622	1321	£483.00		

// NOTE: Each drawer can hold up to 45kg of hanging suspension files. For use with suspension files only. Drawer bottoms are not load bearing.

FINISHES











BISLEY CONTRACT FILING














- · Manufactured to meet British Standards for strength and stability
- Fitted with recessed handles
- Drawer label holders
- Central locking
- · Anti-tilt to prevent more than one drawer being opened at a time

		Drav
	AOC2	2
	AOC3	3
	AOC4	4
		9

	Drawers	Dimensions			KKP
		W	D	Н	
AOC2	2	470	622	711	£302.00
VOC3	3	470	622	1016	£342.00
AOC4	4	470	622	1321	£352.00

// NOTE: Each drawer can hold up to 35kg of hanging suspension files. For use with suspension files only. Drawer bottoms are not load bearing.

FINISHES





WH



BISLEY A4 PERSONAL HOME FILING







LOCKABLE

- Suitable for use with A4 suspension files
- Drawer loading capacity of 15kg
- Suitable for foolscap filing
- 2 drawer supplied with 1 lock and 2 keys
- 3 and 4 drawer units supplied with 2 locks and 2 keys for each
- · Moulded plastic centre pull handle

			Drawers	Dimens	sions	RRP
				W D	Н	
		A4PHF2D	2	413 400	672	£141.00
		A4PHF3D	3	413 400	1015	£222.00
0	D	A4PHF4D	4	413 400	1321	£237.00
			avai avai	FE: 2 drawer a able in all col able in goose /blue	lours, 4 dra	wer only
				FINISHES		





BISLEY A4 HOME FILING

A4NMHF3D









- · Lightweight storage ideal for the home office
- Suitable for use with A4 suspension files
- Drawer loading capacity of 15kg

A4HF2D

- Units supplied with 1 lock and 2 keys
- Single action lock secures 2 drawers (bottom 2 on 3 drawer)
- · Moulded plastic centre pull handle

		Dimensions		RRP	
		W	D	Н	
A4NMHF3D	3 Drawer non mobile	413	400	672	£171.00
A4MHF2D	2 Drawer mobile	413	400	529	£131.00
A4MHF3D	3 Drawer mobile	413	400	529	£180.00



A4MHF3D

// NOTE: 3 drawer non mobile model available in all colours with 2 and 3 drawer mobile models only available in goose grey and black

FINISHES











MADE IN BRITAIN

BISLEY

BISLEY MULTIDRAWERS









	_	
		10
(3)(14/3)		!
		878
		5.5
		4
	E_34	*
	E N	*
		**
-	EN	1

• Drawer height - 87mm high

BISLEY	
---------------	--

• Drawer height - 51mm high

В	SL	EY

	Drawers	Dimensions		RRP		
		W	D	Н		
H29/6NL	6	279	380	590	£161.00	H29/
H39/9NL	9	279	380	860	£222.00	H39/

	Drawers	Dimensions		ns	RRP
		W	D	Н	
H29/10NL	10	279	380	590	£181.00
H39/15NL	15	279	380	860	£232.00



BASE OPTION

	RRP
HMDPLNTH - Black plinth base, single for 10 & 15 drawer	£25.00



Compartment trays available, please speak to sales for details





STOCKED FINISH





MADE	MADE TO ORDER FINISHES							
AA3	вр5	AV1	вр2	BE2	AV4			
ANTHRACITE	AZURE	BLACK	BISLEY YELLOW	FUSHIA	GOOSE GREY			
AV7	BN6	AY8	AB9	AV5	AV6			
LIGHT GREY	BISLEY ORANGE	CARDINAL RED	CHALK	COFFEE	CREAM			
BP8	AY7	BA5	ARN					
MIMOSA	OXFORD	TRAFFIC	SILVER					

BISLEY ESSENTIALS SIDE FILERS











STOCKED FINISHES



MTO FINISHES





















- Fits A4 and foolscap suspension filing
- All units have adjustable feet



693 **£734.00**

TALOS TAMBOURS











BISLEY ESSENTIALS TAMBOURS





FINISHES // OPTIONAL WOODEN TOP FINISHES


















- Lockable side-opening shutter door
- Able to mix flat shelves and suspension frames together
- · Included shelves can used for under shelf filing

TCSOTFF

	Shelves	D	imensio	ns	RRP
		W	D	Н	
TCSOT1050	2	1000	450	1050	£535.00
TCSOT1950	4	1000	450	1950	£696.00
TCSOTFF - Roll out Tambou	ur filing frame. Sold in	ndividuall	y		£161.00
TCS-TAM-SHELF - Dual pur	rpose Tambour shelf.	Sold indiv	vidually		£38.00
TCS-TAM-TOP - Wooden to	op. Sold individually				£54.00
					Y



MTO ORDER FINISHES

Adjustable feetPriced empty, for interior fittings see page 81

SHUTTER FINISHES



STOCKED FINISHES



OS

TALOS CUPBOARDS














FINISHES // TOP FINISHES



- · A flexible alternative to wooden storage
- Square lockable handles
- d for under shelf filing

		 Included shelves can used 180° door opening 	d for under shel	f filing	
			Shelves	W	Dimensio D
		TCSDDC1000	2	920	420
		TCSDDC1790 TCSDDC1950	4	920 920	420 420
0		TCS-SHELF-BK - Dual purpose TCS-CUP-TOP - Wooden top. 9		Sold ind	ividually
	0	60	TCS-SH	ELF-BK	
		"	10311	LLI-UK	



1000 **£267.00** 1790 **£367.00** 420 1950 **£432.00**

£28.00

£49.00

BISLEY CONTRACT CUPBOARDS



• 3 point locking system · Included shelves can used for under shelf filing

	Shelves	Dimensions			RRP
		W	D	Н	
E402A01	1	914	400	1000	£322.00
E722A03	3	914	400	1806	£423.00
E782A04	4	914	400	1950	£483.00
E198P1/BLK - Extra dual purpose shelf, black only					£31.00

FINISHES



LOCKABLE





BISLEY ESSENTIALS CUPBOARDS

- Wide range of interior fittings available
- Levelling feet
- Standard shelves can used for under shelf filing



	Dimensions			KKP
	W	D	Н	
ESCB101	914	470	1015	£352.00
ESCB158	914	470	1585	£402.00
ESCB198	914	470	1985	£503.00
YETBUS10 - Standard shelf				£34.00
ROSFF/BLK - Roll-out suspension filing frame				£149.00
BSSPDP1BLK - Slotted shelf				£59.00
SHDV85P5PS - Pack of 5 dividers for slotted she	elf			£62.00
ROSH/BLK - Roll-out shelf				£131.00

STOCKED FINISH MTO ORDER FINISHES















OFFICE PLAN CHESTS






OFFICE RECYCLE CUPBOARDS







FINISHES // FRAME FINISH











A1 SQUARE FRAME PLAN CHESTS

	Drawers	[Dimensio	ns	RRP			Drawers		imensio	ns	RRP	
		W	D	Н					W	D	Н		
PC8 A1	8	992	707	830	£725.00	•	PC8 A0	8	1340	960	830	£993.00	•
PC6 A1	6	992	707	830	£554.00	•	PC6 A0	6	1340	960	830	£745.00	•
PC3 A1	3	992	707	830	£418.00	•	PC3 A0	3	1340	960	830	£501.00	•
PC1 A1	1	992	707	830	£379.00	•	PC1 AO	1	1340	960	830	£439.00	•

• Will accommodate paper size 841 x 594mm

- Will accommodate paper size 1189 x 841mm
 Top panel: 18mm with 2mm edge
 Leg frame: 25mm square tubing



	Apertures	Dimensions			RRP	
		W	D	Н		
RU8/4/7	2	800	400	725	£458.00	•
RU8/5/7	2	800	500	725	£508.00	•
RU8/4/10	2	800	400	1000	£508.00	•
RU8/5/10	2	800	500	1000	£564.00	•
RU10/4/7	3	990	400	725	£551.00	•
RU10/5/7	3	990	500	725	£609.00	•
RUB - Replacement boxes		300	300	600	£14.00	•



MADE TO ORDER FINISHES

A/S	C/S	B/S	O/S	W/S	G/S	GNO	WE	иио	WI
ASH	AUTUMN CHERRY	BEECH	CHESTER OAK	ENGLISH WALNUT	GREY	GREY NEBRASKA	LAURENTII WENGE	NATURAL NEBRASKA	WHIT



FIRE RESISTANT SAFES







WORLD CLASS VERTICAL FIRE FILE FS2250K/E SERIES

	Drawers	Weight	Dimensions			RRP	
		KG	W	D	Н		
FS2252K	2	140	525	675	720	£1353.00 •	,
FS2252E	2	140	525	675	720	£1508.00 •	
FS2254K	4	266	525	675	1405	£1991.00 •	
FS2254E	4	266	525	675	1405	£2146.00 •	,
FSDPI08 - Data protect	tion insert	20				£441.00 •	









Electronic Locking (F), Key Locking (K). 90 Minutes fire protection for paper records & data when FSDPI08 is used. Water resistant seals prevent damage to contents against sprinkler systems. Able to accommodate Foolscap, A4 & A5 files using width adjustable rails. Independent drawer locking allows any combinations of open or locked drawers.







FIRE COMMANDER FS1910E SERIES

	Litres	Weight	Dimensions		RRP		
		KG	W	D	Н		
FS1911E	220	260	690	650	1160	£1828.00	•
FS1912E	338	340	690	650	1685	£2715.00	•
FS1913E	332	358	950	650	1160	£3186.00	•
FS1914E	626	554	1125	650	1685	£3691.00	•

Tested to the Swedish NT Fire 017 120 Paper standard, providing 120 minutes fire protection for paper documents. Tested to MTC DIP120 - 60DM Fire Test standard providing up to 60 minutes fire protection for DVDs, memory sticks and hard drives. Recommended for an overnight cash risk of £2,500.00 or £25,000.00 valuables. Fitted with a high security and user friendly electronic lock with clear LED display. Supplied with height adjustable shelves.

FIRE RANGER FS1510K/E SERIES

	Litres	Weight	D	imensio	RRP	
		KG	W	D	Н	
FS1511K	230	77	600	520	1225	£1078.00 •
FS1511E	230	77	600	520	1225	£1180.00 •
FS1512K	359	106	930	520	1225	£1388.00 •
FS1512E	359	106	930	520	1225	£1449.00 •
FS1513K	615	152	930	520	1950	£1737.00 •
FS1513E	615	152	930	520	1950	£1830.00 •
FS1514K	851	194	1255	520	1950	£2169.00 •
FS1514E	851	194	1255	520	1950	£2275.00 •

Electronic Locking (E), Key Locking (K). 30 Minutes fire protection for paper records. High security VDS Class 1 key lock or electronic locking with LED display. Recommended for £1,500 overnight cash cover or £15,000 for valuables. Height adjustable shelves that also include hanging rails for lateral files.













TITAN FS1280E SERIES

	Litres	Weight		Dimensio	ns	RRP	
		KG	W	D	Н		
S1281E	19	28	412	363	360	£320.00	•
FS1282E	25	34	350	430	410	£366.00	•
FS1283E	36	53	400	440	515	£413.00	•

60 Minutes fire protection for paper records & digital media, DVD's & USB sticks. Recommended for £2,000 overnight cash cover or £20,000 for valuables. High security electronic lock. Drop tested from 9.1 meters & suitable for base fixing (bolts supplied).



FSDPI03

DATA PROTECTION

	RRP	
FSDPIO3	£366.00	•

Insert for FS1510K/E Series (Except FS1511K/E) & FS1910E Series



SAFES









CE

ELECTRONIC KEY SAFES KS0030E SERIES

	Harles	11/-:		·		DDD
	Hooks	Weight KG	W	Dimensio D	ns H	RRP
		NO NO	VV		п	
KS0031E	30	6.5	300	100	280	£138.00
KS0032E	48	7.5	300	100	360	£146.00
KS0033E	144	20	430	130	660	£241.00

High quality electronic locking with override key lock (2 keys supplied). Suitable for 30, 48 & 144 keys. Coloured key rings & tags supplied. Key deposit slot allows keys to be deposited without opening the safe. Ready prepared for floor or wall fixing (bolts supplied).

PRODUCT

	Hooks	Weight		Dimensio	ns	RRP	
		KG	W	D	Н		
KC0601K	42	4	270	80	350	£80.00	•
KC0602K	64	6	300	80	450	£108.00	•
KC0603K	100	7	380	80	550	£140.00	•
KC0604K	200	11	380	140	550	£183.00	•
KC0605K	300	14	380	205	550	£268.00	•
KC0606K	400	20	730	140	550	£319.00	•
KC0607K	600	28	730	205	550	£436.00	•

Cabinets are manufactured with a high quality cylinder key lock supplied with 2 keys. Each unit comes with adjustable hook bars and number labels with pre-drilled fixing holes for wall mounting. Finished in a high quality durable powder coated finish.



SS1172K









SS1181K

SS1182E

SS1183K

CE





Litres



FORTRESS SS1180K/E SERIES



LYNX SS1170 SERIES

	Litres	Weight	Dimensions		ns	RRP	
		KG	W	D	Н		
SS1171K	11	20	350	300	280	£217.00	•
SS1172K	22	29	420	380	300	£241.00	•
SS1173K	52	52	420	380	605	£422.00	•

Recommended for £3,000 overnight cash cover or £30,000 for valuables. Fitted with high security VdS Class 1 key lock (2 keys supplied). The door is secured by twin live locking bolts. Ready prepared for floor or wall fixing (bolts supplied).

SS1181K 15 300 220 £252.00 • SS1181E 15 350 300 220 £409.00 • SS1182K 24 25 450 350 350 £337.00 SS1182E 24 25 450 350 350 £497.00 • SS1183K 42 37 450 350 550 £456.00 • SS1183E 42 37 450 350 550 **£616.00** •

Weight KG

ECB.S Certified & AiS (Association of Insurance Surveyors) Approved Electronic Locking (E), Key Locking (K). Tested to European S2 Security Standard (EN14450) providing £4,000 cash cover and £40,000 valuable cover. Anti drill plates for added security. High security VDS Class 1 double bitted key lock or electronic lock & time delay. Ready prepared for floor fixing (bolts supplied for concrete).



SS0801E



SS0802E







SS0804E

COMPACT HOME / OFFICE SS0800E SERIES

	Litres	Weight		Dimensio	ns	RRP
		KG	W	D	Н	
SS0801E	10	6	310	200	200	£97.00
SS0802E	17	8	350	250	250	£113.00
SS0803E	34	12	450	365	250	£171.00
SS0804E	51	19	350	310	500	£203.00
SS0805E	88	23	370	445	560	£248.00



Recommended for £1,000 overnight cash cover or £10,000 for valuables. Advanced user friendly electronic locking with high security anti-tamper or bounce solenoid locking system. Ready prepared for fixing to the floor or wall. Ready prepared for floor or wall fixing (bolts supplied). Fitted with bright internal LED light.





CE Certified



Fingerprint Lock



Drop Test Approved



for Data

Fire Resistant





Provides Fire Protection for paper



Recommended Insurance Rating

Fitted with Keylock

Water Resistant



Fire Resistant for CD/DVD/USB



Fitted with Electronic Lock

STANDARD LOCKERS





Supplied with a top shelf and double coat hook




Supplied with a double coat hook in each compartment

SINGLE DOOR LOCKER

	Dimensions		RRP				D	Dimensions			RRP				
	W	D	Н	Single	Nest of 2	Nest of 3			W	D	Н	Single	Nest of 2	Nest of 3	
1830301	300	300	1800	£120.00	£232.00	£343.00	•	1830302	300	300	1800	£149.00	£314.00	£476.00	-
1830451	300	450	1800	£143.00	£277.00	£413.00	•	1830452	300	450	1800	£165.00	£321.00	£478.00	•
1845451	450	450	1800	£172.00	N/A	NA	•	1845452	450	450	1800	£193.00	NA	NA	



Supplied with no internal fittings



Supplied with no internal fittings

THREE DOOR LOCKER

		Dimensio	ns	RRP		
	W	D	Н	Single	Nest of 2	Nest of 3
1830303	300	300	1800	£164.00	£318.00	£476.00
1830453	300	450	1800	£185.00	£359.00	£540.00

FOUR DOOR LOCKER

		D	imensio	RRP			
		W	D	Н	Single	Nest of 2	
•	1830304	300	300	1800	£179.00	£353.00	
•	1830454	300	450	1800	£200.00	£392.00	
	1845454	450	450	1800	£232.00	NA	





Supplied with no internal fittings



Supplied with no internal fittings

FIVE DOOR LOCKER

		Dimensio	ns	RRP			
	W	D	Н	Single	Nest of 2		
1830305	300	300	1800	£204.00	£399.00	•	
1830455	300	450	1800	£222.00	£434.00	•	

SIX DOOR LOCKER

		Dimensions				
		W	D	Н	Single	
•	1830306	300	300	1800	£221.00	•
•	1830456	300	450	1800	£236.00	•



DOOR FINISHES // FRAME FINISH

Airflow venting system Anti-Bacterial Powder Coating \oplus

OPTIONS

		Dimensions						
	W	D	Н	Single				
ST3030 - sloping top	300	300	150	£20.00				
ST3045 - sloping top	300	450	150	£22.00				
ST4545 - sloping top	450	450	150	£24.00				
4 Digit combination lock - with master key overide								
Master key								
Hanging rail				POA				
Number plate and key fob				POA				
£1 coin return or token return lock				POA				
Additional keys				POA				
Electronic combination lock				POA				
Fitting for padlock - specify at time of order				POA				



Supplied with no

internal fittings

		Dimensions		
	W	D	Н	Single
1830308	300	300	1800	£278.00
1830458	300	450	1800	£308.00



£1 Coin Return or Token Return Lock



Combination Lock

MULTI-PURPOSE LOCKERS









COMBI LOCKER

	Dimensions			RRP	
	W	D	Н		
1845N	450	450	1800	£221.00	•

- Ideal for the storage of personal clothing and equipment
- The locker comes with a vertical hanging compartment and smaller storage compartments
- Supplied with grey carcass

CLEAN & DIRTY LOCKER

	Dimensions			RRP	
	W	D	Н		
1845CD	450	450	1800	£194.00	•

- $\bullet\,$ Two vertical hanging compartments to seperate workwear and daywear
- Integral seat and stands are available along with a sloping top and lock options
- Supplied with a grey carcass

DOOR FINISHES // FRAME FINISH



















TWO PERSON LOCKER

		Dimensions			
	W	D	Н		
1845TP	450	450	1800	£253.00	٠.

- A space saving unit for two users
- Each user would have a vertical hanging and a personal possession compartment
- Supplied with a grey carcass

TWIN LOCKER

		D	imensio	ns	RRP
		W	D	Н	
•	1845TW	450	450	1800	£229.00 •

- This space saving unit accommodates two users each having a slim vertical storage compartment with shelf and double coat hook
- A sloping top option available
- Supplied with a grey carcass

ALL WHITE LOCKERS







.

SINGLE DOOR LOCKER

TWO DOOR LOCKER

	Dimensions RR		RRP			Dimensions		ıs	RRP		
	W	D	Н				W	D	Н		
1830301W	300	300	1800	£124.00	•	1830302W	300	300	1800	£156.00	•
1830451W	300	450	1800	£149.00	•	1830452W	300	450	1800	£172.00	•

- Anti-bacterial powder coating RAL 9010
- Robust steel construction
- Contains AbbeysteelTM reduced CO2

- Anti-bacterial powder coating RAL 9010
- Robust steel construction
- Contains AbbeysteelTM reduced CO2









FOUR DOOR LOCKER

SIX DOOR LOCKER

		Dimensio	ns	RRP				imensio	ns	RRP	
	W	D	Н				W	D	Н		
1830304W	300	300	1800	£187.00	•	1830306W	300	300	1800	£229.00	•
1830454W	300	450	1800	£210.00	•	1830456W	300	450	1800	£245.00	•

- Anti-bacterial powder coating RAL 9010
- Robust steel construction
- Contains AbbeysteelTM reduced CO2

- Anti-bacterial powder coating RAL 9010
- Robust steel construction
- Contains AbbeysteelTM reduced CO2

PERSONAL EFFECTS LOCKERS

- High density storage
- · 1800mm or 940mm high
- Improves workplace security
- Lock options available



FLOOR STANDING LOCKERS

			Dimensio	ns	RRP	
		W	D	Н		
PEL20	20 Doors	450	380	1800	£539.00	•
PEL10	10 Doors	450	380	940	£328.00	•

DOOR FINISHES // FRAME FINISH











• Four and eight door available

- · Available with charging ports, call sales for more details
- Supplied with two keys
- Keyless lock options available



WALL MOUNTABLE LOCKERS

			Dimen	sions	KKP	
		W	D	Н		
PEL4FT	4 Door	250	160	920	£210.00	
PEL8FT	8 Door	250	160	920	£259.00	,
PEL4ST	4 Door with sloping top	250	160	920 / 990	£218.00	,
PEL8ST	8 Door with sloping top	250	160	920 / 990	£268.00	

HIGH CAPACITY STORAGE CUPBOARDS



724518RED1



- High density secure storage of small valuable items
- Cupboard dimensions 1830h x 1120w x 457d mm
- Choice of three tray sizes: 75, 150 and 225mm high
- · Cupboards and trays delivered seperately



724518BLUE3

No. of trays Tray size Tray colour

225

724518BLUE3



		Н		W	D	Н	
724518OPA1	51	75	Opaque	1120	457	1830	£1407.00 •
724518RED1	51	75	Red	1120	457	1830	£1407.00 •
724518BLUE1	51	75	Blue	1120	457	1830	£1407.00 •
724510OPA2	27	150	Opaque	1120	457	1830	£1153.00 •
724518RED2	27	150	Red	1120	457	1830	£1153.00 •
724518BLUE2	27	150	Blue	1120	457	1830	£1153.00 •
724518OPA3	18	225	Opaque	1120	457	1830	£965.00 •
724518RED3	18	225	Red	1120	457	1830	£965.00 •

DOOR FINISHES // FRAME FINISH



457 1830 **£965.00** •















DANGEROUS SUBSTANCE SAFETY CABINETS



DANGEROUS SUBSTANCE CABINETS

	Shelves	Sump	Sloping	Locking	D	imensio	ns	RRP
		capacity	top		W	D	Н	
724818CSC	3	45Ltr	-	Yes	1220	457	1830	£695.00
723618CSC	3	36Ltr	Option	Yes	915	457	1830	£612.00
603618CSC	2	36Ltr	Option	Yes	915	457	1525	£575.00
393618CSC	1	30Ltr	Option	Yes	915	457	1000	£421.00
361818CSC	1	15Ltr	-	-	457	457	910	£321.00
283618CSC	1	30Ltr	Option	Yes	915	457	710	£384.00



SLOPING TOP ADD ON

•		С	imensio	ns	RRP	
•		W	D	Н		
•	3618STUCSC	915	457	150	£103.00	•



MINI DANGEROUS SUBSTANCE CABINETS

	Shelves	Sump	Sloping	Locking		Dimensio	ns	RRP	
		capacity	top		W	D	Н		
243618CSC	1	30Ltr	Option	Yes	915	457	610	£375.00	
243615CSC	1	15Ltr	-	Yes	915	381	610	£366.00	
301818CSC	1	10Ltr	-	-	457	457	760	£313.00	
281812CSC	1	10Ltr	-	-	457	305	710	£289.00	
281412CSC	1	5Ltr	-	-	355	305	710	£278.00	
241818CSC	1	10Ltr	-	-	457	457	610	£301.00	
191912050	1	51+r			157	305	157	£275 00	



STANDS WITH ADJUSTABLE FEET

)	•			Dimensio	ons	RRP	
)	•		W	D	Н		
)	•	3618STCSC	915	457	533	£136.00	•
)	•	1818STCSC	457	457	533	£129.00	•

In accordance with HSE guidelines and regulations, before these cabinets are placed into operational use, it is the responsibility of the user to ensure that the signage to be displayed is appropriate to the hazards associated with those chemicals or products to be stored within.

New GHS labelling will be supplied on dangerous substance cabinets, the primary label is the Flame meaning 'Flammable'..

Additional alternative labelling supplied loose includes 'Oxidizing'

Labels are easy peel type to allow switching of the primary label. Additional GHS signage and chemical information segregation chart supplied within each cabinet.

LOW HEIGHT LOCKERS



LOW HEIGHT 3 DOOR

		Dimensio	ons	RRP				Dimensio	ns	RRP	
	W	D	Н				W	D	Н		
1330303	300	300	1370	£145.00	•	303030C	300	300	300	£67.00	-
1330383	300	380	1370	£149.00	•	383838C	380	380	380	£74.00	•
1330453	300	450	1370	£156.00	•	454545C	450	450	450	£88.00	

CUBE

- Special low height 1370mm high
- · Reinforced doors
- Lock options
- · Perforated door option

- Ideal for utilising awkward areas
- Bolted to form stacks or nests
- Locking option
- Perforated door option

DOOR FINISHES // FRAME FINISH















RRP





- · Ideal modular storage solution in difficult areas
- · Pre-drilled for nesting
- Elite Guard Anti-bacterial powder coating
- Locking options
- · Reinforced doors
- Perforated door option



DISABILITY LOCKER

	W	D	Н		
133030DL	300	300	1370	£137.00	D
133045DL	300	450	1370	£153.00	b

- Special height for disabled users
- · Low level shelf
- · Reinforced doors
- · Double coat hook
- Locking options



LINNEA ELEVATE - HEIGHT ADJUSTABLE











SINGLE RECTANGULAR

SINGLE RECTANGULAR EXTENSION

	Dimen	sions	RRP			Dimen	sions	RRP
W	D	Н			W	D	Н	
1200	800	710 - 890	£1341.00 •	LER12/8/INT/HA	1200	800	710 - 890	£1341.00
1400	800	710 - 890	£1353.00 •	LER14/8/INT/HA	1400	800	710 - 890	£1353.00
1600	800	710 - 890	£1367.00 •	LER16/8/INT/HA	1600	800	710 - 890	£1367.00
1800	800	710 - 890	£1380.00 •	LER18/8/INT/HA	1800	800	710 - 890	£1380.00
	1200 1400 1600	W D 1200 800 1400 800 1600 800	1200 800 710 - 890 1400 800 710 - 890 1600 800 710 - 890	W D H 1200 800 710 - 890 £1341.00 1400 800 710 - 890 £1353.00 1600 800 710 - 890 £1367.00	W D H 1200 800 710 - 890 £1341.00 • LER12/8/INT/HA 1400 800 710 - 890 £1353.00 • LER14/8/INT/HA 1600 800 710 - 890 £1367.00 • LER16/8/INT/HA	W D H W 1200 800 710 - 890 £1341.00 • LER12/8/INT/HA 1200 1400 800 710 - 890 £1353.00 • LER14/8/INT/HA 1400 1600 800 710 - 890 £1367.00 • LER16/8/INT/HA 1600	W D H W D 1200 800 710 - 890 £1341.00 • LER12/8/INT/HA 1200 800 1400 800 710 - 890 £1353.00 • LER14/8/INT/HA 1400 800 1600 800 710 - 890 £1367.00 • LER16/8/INT/HA 1600 800	W D H 1200 800 710 - 890 £1341.00 • LER12/8/INT/HA 1200 800 710 - 890 1400 800 710 - 890 £1353.00 • LER14/8/INT/HA 1400 800 710 - 890 1600 800 710 - 890 £1367.00 • LER16/8/INT/HA 1600 800 710 - 890

MADE TO ORDER MFC TOP FINISHES // FRAME FINISH































2 PERSON RECTANGULAR

2 PERSON RECTANGULAR EXTENSION

		Dimens	sions	RRP			Dimens	sions	RRP
	W	D	Н			W	D	Н	
LE12/16/HA	1200	1600	710 - 890	£2506.00 •	LE12/16/INT/HA	1200	1600	710 - 890	£2480.00 •
LE14/16/HA	1400	1600	710 - 890	£2530.00 •	LE14/16/INT/HA	1400	1600	710 - 890	£2503.00 •
LE16/16/HA	1600	1600	710 - 890	£2557.00 •	LE16/16/INT/HA	1600	1600	710 - 890	£2530.00 •
LE18/16/HA	1800	1600	710 - 890	£2598.00 •	LE18/16/INT/HA	1800	1600	710 - 890	£2583.00 •

- Height adjustable 710 890mm via crank handle
- Complete with cable trays
- Sliding tops
- $\bullet \ \ \text{Top size is 10mm shorter than stated width to avoid fingers trapping when used in bench layout}$
- For matching storage and tables see pages 112 121



LINNEA ELEVATE - FIXED HEIGHT











SINGLE RECTANGULAR

SINGLE RECTANGULAR EXTENSION

	Dimensions R		Dimensions		Dimensions				Di		ns	RRP	
	W	D	Н				W	D	Н				
LER12/8	1200	800	740	£715.00	•	LER12/8/INT	1200	800	740	£715.00	•		
LER14/8	1400	800	740	£728.00	•	LER14/8/INT	1400	800	740	£728.00	•		
LER16/8	1600	800	740	£740.00	•	LER16/8/INT	1600	800	740	£740.00	•		
LER18/8	1800	800	740	£755.00	•	LER18/8/INT	1800	800	740	£755.00	•		

2 PERSON RECTANGULAR

2 PERSON RECTANGULAR EXTENSION

	Dimensions F		RRP				Dimensions		RRP	
	W	D	Н				W	D	Н	
LE12/16	1200	1600	740	£1251.00	•	LE12/16/INT	1200	1600	740	£1224.00 •
LE14/16	1400	1600	740	£1276.00	•	LE14/16/INT	1400	1600	740	£1250.00 •
LE16/16	1600	1600	740	£1304.00	•	LE16/16/INT	1600	1600	740	£1276.00 •
LE18/16	1800	1600	740	£1332.00	•	LE18/16/INT	1800	1600	740	£1304.00 •

• For matching storage and tables see pages 112 - 121





























LINNEA BENCH











SINGLE BENCH

SINGLE BENCH EXTENSION

	Dimensions F			Dimensions			RRP				Dimensio	ns	RRP	
	W	D	Н				W	D	Н					
LR10/8	1000	800	740	£559.00	•	LR10/8/INT	1000	800	740	£520.00	•			
LR12/8	1200	800	740	£568.00	•	LR12/8/INT	1200	800	740	£532.00	•			
LR14/8	1400	800	740	£576.00	•	LR14/8/INT	1400	800	740	£542.00	•			
LR16/8	1600	800	740	£583.00	•	LR16/8/INT	1600	800	740	£556.00	•			
LR18/8	1800	800	740	£593.00	•	LR18/8/INT	1800	800	740	£566.00	•			
LR20/8	2000	800	740	£602.00	•	LR20/8/INT	2000	800	740	£575.00	•			

MADE TO ORDER MFC TOP FINISHES // FRAME FINISH









































DOUBLE BENCH

DOUBLE BENCH EXTENSION

	1	Dimensions R		Dimensions R		Dimensions		RRP			Dimensions		RRP
	W	D	Н			W	D	Н					
L10/16	1000	1600	740	£1016.00 •	L10/16/INT	1000	1600	740	£974.00				
L12/16	1200	1600	740	£1047.00 •	L12/16/INT	1200	1600	740	£1005.00 •				
L14/16	1400	1600	740	£1078.00 •	L14/16/INT	1400	1600	740	£1038.00 •				
L16/16	1600	1600	740	£1111.00 •	L16/16/INT	1600	1600	740	£1067.00 •				
L18/16	1800	1600	740	£1141.00 •	L18/16/INT	1800	1600	740	£1101.00 •				
L20/16	2000	1600	740	£1175.00 •	L20/16/INT	2000	1600	740	£1133.00 •				

- Complete with central cable tray
- Sliding top option is available call sales for details
- For matching storage and tables see pages 112 121
- For matching meeting tables see pages 104 105



LINNEA BENCH











CURVED EXTENSION

STRAIGHT EXTENSION

	Dimensions I		Dimensions		Dimensions				D	imensio	RRP
	W	D	Н				W	D	Н		
LCME12/5	1200	500	740	£549.00	•	LSME12/5	1200	500	740	£549.00	
LCME14/5	1400	500	740	£560.00	•	LSME14/5	1400	500	740	£560.00	
LCME16/6	1600	650	740	£570.00	•	LSME16/6	1600	650	740	£570.00	

 $\bullet \ \ \mbox{Other extensions available for compatibility with screens.}$ Ask sales for details

 $\bullet \ \ \mbox{Other extensions available for compatibility with screens.}$ Ask sales for details

MADE TO ORDER MFC TOP FINISHES // FRAME FINISH





















MEETING TABLE

CONFERENCE TABLE - ONE PIECE

	I	Dimensions R		RRP					Dimensio	ons	RRP
	W	D	Н				Seat	s W	D	Н	
LMT10/8	1000	800	740	£547.00	•	LCONF20	6	2000	1200	740	£1083.00 •
LMT12/8	1200	800	740	£559.00	•	LCONF24	8	2400	1200	740	£1307.00 •
LMT14/8	1400	800	740	£568.00	•						
LMT16/8	1600	800	740	£583.00	•						
LMT18/8	1800	800	740	£593.00	•						
LMT20/8	2000	800	740	£602.00	•						

• Also available with 1000, 1200 and 1600mm depths. Ask sales for details

CONFERENCE TABLE - TWO PIECE

CONFERENCE TABLE - THREE PIECE

		Dimensions		Dimensions		Dimensions		Dimension		RRP			D	Dimensio	ns	RRP
	Seats	W	D	Н			Seats	W	D	Н						
LCONF34	10	3400	1200	740	£1879.00 •	LCONF48	16	4800	1200	740	£2489.00 •					
LCONF44	14	4400	1200	740	£2220.00 •											




LINNEA ACCESSORIES









SINGLE BENCH SCREEN

SINGLE BENCH SCREEN WITH MANAGEMENT RAIL

		Dimensions I					D	imensio	ns	RRP	
	W	D	Н				W	D	Н		
ESS12	1173	27	375	£288.00	•	ESS12M	1173	27	375	£374.00	•
ESS14	1373	27	375	£316.00	•	ESS14M	1373	27	375	£401.00	•
ESS16	1573	27	375	£340.00	•	ESS16M	1573	27	375	£456.00	•
ESS18	1773	27	375	£370.00	•	ESS18M	1773	27	375	£493.00	•

- Fabric: Fully upholstered pinnable surface with aluminium trim
- Only compatible with Linnea Bench

- Fabric: Fully upholstered pinnable surface with aluminium trim
- Only compatible with Linnea Bench

FABRIC FINISH

• All screens priced in Camira Advantage fabric. Ask sales for details on other fabrics





DOUBLE BENCH SCREEN

DOUBLE BENCH SCREEN WITH MANAGEMENT RAIL

	Dimensions R		RRP			D	Dimensions		RRP		
	W	D	Н				W	D	Н		
LESS12	1173	27	375	£288.00	•	LESS12M	1173	27	375	£374.00	•
LESS14	1373	27	375	£316.00	•	LESS14M	1373	27	375	£401.00	•
LESS16	1573	27	375	£340.00	•	LESS16M	1573	27	375	£456.00	•
LESS18	1773	27	375	£370.00	•	LESS18M	1773	27	375	£493.00	•

- Fabric: Fully upholstered pinnable surface with aluminium trim
- Only compatible with Linnea Bench

- Fabric: Fully upholstered pinnable surface with aluminium trim
- Only compatible with Linnea Bench





LINNEA CABLE TRAYS

LINNEA MODESTY PANELS

	Dimensions R		Dimensions		RRP			Dimen	sions	RRP	
	W	D	Н				W	Н			
LRCT10	470	222	75	£72.00	•	LRMP10	760	275	£139.00	•	
LRCT12	670	222	75	£87.00	•	LRMP12	960	275	£143.00	•	
LRCT14	870	222	75	£95.00	•	LRMP14	1160	275	£146.00	•	
LRCT16	1070	222	75	£111.00	•	LRMP16	1360	275	£149.00	•	
LRCT18	1270	222	75	£126.00	•	LRMP18	1560	275	£153.00	•	
LRCT20	1470	222	75	£139.00	•	LRMP20	1760	275	£158.00	•	

 Cable trays can be accessed from front or back of desk via the easy slot and hook design

FINISHES







LINNEA CABLE RISERS

	RRP	
LLCR	£40.00	•

• Single channel cable riser (2 pack)

OPTIMA PLUS HEIGHT ADJUSTABLE DESKS









800 DEEP RECTANGULAR DESK

OPR8/HA

OPR10/HA OPR12/HA

OPR14/HA OPR16/HA OPR18/HA



650 - 850 £1111.00 •

WAVE DESK

OPW12LH/HA

OPW16LH/HA

OPW18RH/HA

650 - 850 **£884.00** •

650 - 850 £1000.00 •



800 / 1000

RADIAL DESK

			Dimension	s	RRP
		w	Dimension	H	KKI
OPC14LH/HA	L/H	1400	800 / 1200	650 - 850	£1344.00 •
OPC16LH/HA	L/H	1600	800 / 1200	650 - 850	£1368.00
OPC18LH/HA	L/H	1800	800 / 1200	650 - 850	£1403.00
OPC14RH/HA	R/H	1400	800 / 1200	650 - 850	£1344.00
OPC16RH/HA	R/H	1600	800 / 1200	650 - 850	£1368.00
OPC18RH/HA	R/H	1800	800 / 1200	650 - 850	£1403.00

• Easy to use height adjustable crank handle

- Handle folds away neatly when not in use
- For matching storage and tables see pages 112 121

MADE TO ORDER MFC TOP FINISHES

NOTE: Right hand shown

A	С	В	0	W	G	GNO	WE	NNO	WH
HZA	AUTUMN CHERRY	BEECH	CHESTER OAK	ENGLISH WALNUT	GREY	GREY NEBRASKA OAK	LAURENTII WENGE	NATURAL NEBRASKA OAK	WHITE





OPTIMA PLUS











NOTE: Right hand shown

NOTE: Right hand shown

• For matching storage and tables see pages 112 - 121

WAVE DESK

800	DFFP	RECTANGULA	RDESK
000	DLLF	VEC IVIAOOFVI	V DLJK

SUU DEEP KECIANGULAK DESI								VV	υ	п		
	Г	Dimensio	ns	RRP		OPW12LH	L/H	1200	800 / 1000	740	£536.00	•
	W	D	Н			OPW14LH	L/H	1400	800 / 1000	740	£563.00	•
OPR8	800	800	740	£418.00	•	OPW16LH	L/H	1600	800 / 1000	740	£582.00	•
OPR10	1000	800	740	£436.00	•	OPW18LH	L/H	1800	800 / 1000	740	£600.00	•
OPR12	1200	800	740	£453.00	•	OPW12RH	R/H	1200	800 / 1000	740	£536.00	•
OPR14	1400	800	740	£469.00	•	OPW14RH	R/H	1400	800 / 1000	740	£563.00	•
OPR16	1600	800	740	£481.00	•	OPW16RH	R/H	1600	800 / 1000	740	£582.00	•
OPR18	1800	800	740	£501.00	•	OPW18RH	R/H	1800	800 / 1000	740	£600.00	•

CRESCENT DESK


				Dimensions		RRP	
			W	D	Н		
OPC14L	Н	L/H	1400	800 / 1200	740	£689.00	•
OPC16L	н	L/H	1600	800 / 1200	740	£712.00	•
OPC18L	Н	L/H	1800	800 / 1200	740	£741.00	•
OPC14R	Н	R/H	1400	800 / 1200	740	£689.00	•
OPC16R	Н	R/H	1600	800 / 1200	740	£712.00	•
OPC18R	Н	R/H	1800	800 / 1200	740	£741.00	•

MADE TO ORDER MFC TOP FINISHES



FRAME FINISHES





LINNEA & OPTIMA PEDESTALS & FILING









HIGH 3 DRAWER MOBILE PEDESTAL

HIGH 4 DRAWER MOBILE PEDESTAL

		Dimensio	ns	RRP	
	W	D	Н		
DMPF	420	600	640	£324.00	٦,

DMP4 640 **£324.00** •

- 2 single drawers and 1 filing drawer
- Lockable, includes 2 keys

- 4 single drawers
- Lockable, includes 2 keys

MADE TO ORDER TOP FINISHES

























LOW 2 DRAWER MOBILE PEDESTAL

LOW 3 DRAWER MOBILE PEDESTAL

- 1 single drawers and 1 filing drawer
- Lockable, includes 2 keys

MPF - 2 DRAWER

• 3 single drawers

480 **£256.00** • MP3 - 3 DRAWER

- · Lockable, includes 2 keys







NARROW MOBILE PEDESTAL

		imensio	ns	RRP	
	W	D	Н		
DMPF/N	300	600	640	£307.00	•

- 2 single drawers and 1 filing drawer
- Lockable, includes 2 keys

DESK HIGH PEDESTALS

				Jillielisio	115	KKF	
			W	D	Н		
)	•	DHPF	420	600	740	£341.00	•
		DHPF/8	420	800	740	£449.00	•

- 2 single drawers and 1 filing drawer
- Lockable, includes 2 keys





FILING CABINETS

	D	imensio	ns	RRP	
	W	D	Н		
FC2 - 2 DRAWER	468	600	740	£351.00	•
FC3 - 3 DRAWER	468	600	1075	£441.00	•
FC4 - 4 DRAWER	468	600	1400	£522.00	•

- Foolscap filing

SIDE FILING UNITS

	Dimensions			RRP			Dimensi	ions	RRP		
	W	D	Н				W	D	Н		
VER	468	600	740	£351.00	•	NSF2/5	800	500	740	£649.00	•
WER	468	600	1075	£441.00	•	NSF2/6	800	600	740	£685.00	•

- Central locking with anti-tilt mechanism
- · Lockable, includes 2 keys

• 2 filing drawers with built in anti-tilt mechanism

113

- · Lockable, includes 2 keys
- Foolscap filing

LINNEA & OPTIMA BOOKCASES







MADE TO ORDER MFC TOP FINISHES // FRAME FINISH















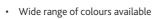












- 18mm top and back panels
- All shelves fully adjustable

	Shelves		imensio		RRP	
		W	D	Н		
BS7	1	800	300	740	£216.00	•
BS10	2	800	300	1000	£239.00	•
BS12	3	800	300	1200	£291.00	•
BS16	4	800	300	1600	£311.00	•
BS18	4	800	300	1800	£325.00	•
BS20	5	800	300	2000	£397.00	•

LINNEA & OPTIMA CUPBOARDS







MADE TO ORDER MFC TOP FINISHES // FRAME FINISH





















- 18mm top and back panels
- All shelves fully adjustable
- Optional handle styles available, call sales for details



	Shelves	s Dimensions			RRP	
		W	D	Н		
SC12	2	800	400	1200	£458.00	•
SC16	3	800	400	1600	£522.00	•
SC18	3	800	400	1800	£585.00	•
SC20	4	800	400	2000	£650.00	•
25mm TOP PANEL						
SC7 - Including 1 shelf	1	800	400	740	£407.00	•

115

OPTIMA TAMBOURS





STORAGE UNITS





350 860bv **£498.00** •



MADE TO ORDER MFC TOP FINISHES // FRAME FINISH

























- Complete with system storage unit skins
- Supplied in silver as standard. For white tambour door, suffix code
- Supplied empty, see page 117 for internal fittings

	Dimensions			RRP
	W	D	Н	
NSSC7ST	1050	500	740	£732.00
NSSC12ST	1050	500	1200	£861.00
NSSC16ST	1050	500	1600	£927.00
NSSC18ST	1050	500	1800	£1023.00
NSSC20ST	1050	500	2000	£1121.00






DESK HIGH STORAGE UNITS

TOP STORAGE UNIT

	Dimensions		RRP				
	W	D	Н				
NSU8/4	800	400	740	£384.00	•	TCG8H	
NSU12/4	1200	400	740	£495.00	•		
NSU16/4	1600	400	740	£603.00	•		

INTERNAL STORAGE ACCESSORIES



OPTIMA PLUS MEETING TABLES









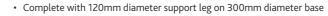
RECTANGULAR MEETING TABLE

DOUBLE D ENDED MEETING TABLE

	Dimensions R		RRP			Dimensions		RRP		
	W	D	Н				W	D	Н	
OPRMT12	1200	800	740	£485.00	•	OPDDMT20	2000	800	740	£721.00
OPRMT14	1400	800	740	£503.00	•	OPDDMT22	2200	800	740	£740.00
OPRMT16	1600	800	740	£516.00	•	OPDDMT24	2400	800	740	£752.00
OPRMT18	1800	800	740	£532.00	•	OPDDMT26	2600	800	740	£769.00

MEETING EXTENSION - ROUND LEG





• Suitable for 1800mm wide double wave desking



MEETING EXTENSION - DOUBLE LEG

		ט	imensio	ns	KKP	
		W	D	Н		
•	OPDWSCMT	2000	800	740	£716.00	•

• Complete with 2 x 60mm diameter support legs

• Suitable for 2000mm wide double wave desking

































OPTIMA PLUS CONFERENCE TABLES









DOUBLE ENDED CONFERENCE TABLE

		RRP			
	W	D	Н		
OPCONF1CA	2000	1200	740	£878.00	•
OPCONF1CB	2400	1200	740	£1051.00	•

- 120mm diameter legs on 685mm diameter base
- Seating up to 8 people

PLUS RECTANGULAR CONFERENCE TABLES

			Dimensions				
		W	D	Н			
•	OPCONF1SA	2000	1200	740	£878.00 •		
•	OPCONF1SB	2400	1200	740	£1051.00 •		

- 120mm diameter legs on 685mm diameter base
- Seating up to 8 people







	Sections	Dimensions			RRP	
		W	D	Н		
OPCONF1A	1	2000	1200	740	£878.00	•
OPCONF2	2	3400	1200	740	£1753.00	•
OPCONF3	3	4800	1200	740	£2239.00	•

DOUBLE D ENDED CONFERENCE TABLES

	Sections	Dimensions		RRP	 'I' frame leg configuration with modesty panel 	
		W	D	Н		OPCONF1A supplied with 1 x 1320mm underframe. Seats up to 8 people
ONF1A	1	2000	1200	740	£878.00	OPCONF2 supplied in 2 x 1700mm sections with 2 x 1320mm
ONF2	2	3400	1200	740	£1753.00	• underframes. Seats up to 10 people
ONF3	3	4800	1200	740	£2239.00	• • OPCONF3 supplied in 2 x 1700mm sections and 1 x 1400mm centre
						section with 3 x 1320mm underframes. Seats up to 14 people

MADE TO ORDER MFC TOP FINISHES // FRAME FINISH

























EXECUTIVE DESKING

//08

Need something a little fancier? You'll find it here. This range is designed to add a touch of high end to your office without compromising on comfort or style.

CONTENTS

124 E-Space

128 Reger

130 Regent Bookcases & Cupboards

E SPACE













 $\bullet \ \ \mathsf{Hard} \ \mathsf{wearing} \ \mathsf{MFC} \ \mathsf{in} \ \mathsf{cappuccino} \ \mathsf{wood} \ \mathsf{finish}$

- Left and right hand desk options
- 36mm top and 50mm wide leg panels
- Brushed aluminium handles
- Lockable drawers
- Pedestals include a pen tray drawer



TOP FINISH // FRAME FINISH





DESK

		0	imensio	RRP		
		W	D	Н		
ES605CAP	R/H	2200	1190	750	£567.00	
ES604CAP	L/H	2200	1190	750	£567.00	

2 DRAWER PEDESTAL DESK

			RRP		
		W	D	Н	
ES600CAP	R/H	2200	1190	750	£764.00
ES602CAP	1/⊔	2200	1100	750	£764 00

3 DRAWER PEDESTAL DESK

		D	RRP		
		W	D	Н	
ES601CAP	R/H	2200	1190	750	£734.00
FS603CAP	I/H	2200	1100	750	£73.4 00



E SPACE











RETURN 2 DRAWER

	D	Dimensions			
	W	D	Н		
ES606CAP	1380	480	700	£469.00	

RETURN 3 DRAWER

	D	imensio	ns	RRP
	W	D	Н	
ES607CAP	1380	480	700	£440.00





2 DRAWER MOBILE PEDESTAL

		Dimensions		
	W	D	Н	
ES622CAP	406	550	640	£256.00

3 DRAWER MOBILE PEDESTAL

		Dimensions			KKP
		W	D	Н	
E	ES621CAP	406	550	640	£235.00







- Hard wearing MFC in cappuccino wood finish
- Pedestals include a pen tray drawer
- Lockable

LOW CABINET

	Shelves	Dimensions		ns	RRP	
		W	D	Н		
ES626CAP	1	806	425	825	£283.00	

- Brushed aluminium handles







CIRCULAR MEETING TABLE

		Dimensions		
	W	D	Н	
ES609CAP	1200	1200	750	£441.00

BARREL SHAPED TABLE

		Dimensions			RRP
		W	D	Н	
_	ES608CAP	2200	1000	750	£541.00





HIGH STORAGE CABINET

	Shelves	Dimensions			RRP
		W	D	Н	
ES624CAP	3	806	425	1900	£571.00

HIGH STORAGE CABINET WITH GLASS DOORS

	Shelves	Dimensions			RRP
		W	D	Н	
ES625CAP	3	806	425	1900	£809.00

REGENT





£503.00





BOW FRONTED EXECUTIVE DESK


TR2090





RECTANGULAR EXECUTIVE DESK

ns	RRP		E C	imensio	ns
Н			W	D	Н
750	£553.00	TR1890	1800	900	750





SIDE RETURN

	Dimensions			RRP
	W	D	Н	
TR1060	1000	600	750	£252.00

UNDER DESK PEDESTAL

		Dimensi	ons	RRP	
	W	D	Н		
TRUDP3	435	565	700	£402.00	

// NOTE: Fits both left & right sides of desk

FINISHES







MEETING TABLE

	Dimensions			RRP
	W	D	Н	
TR1200MT	1200	1200	750	£377.00

BOARDROOM TABLE

	Dimensions			RRP
	W	D	Н	
TR1810BT	1800	1150	750	£483.00
TR2410BT	2400	1250	750	£603.00

129

128 E&EO. All items are subject to VAT, where applicable.

REGENT BOOKCASES & CUPBOARDS








REGENT TALL GLASS CUPBOARD










FINISHES



- Part of our Regent range with premium wood finishes and chrome detailing
- Chrome glide feet for a stylish look





FINISHES



- Part of our Regent range with premium wood finishes and chrome detailing
- A tall cupboard with split frosted glass doors in dark walnut or nova oak
- Chrome adjustable feet to avoid marking floors

	Shelves		Dimensions			RRP
		W	D	Н	S	
TR1640GCP	3	1005	404	1560	765	£855.00





£428.00

MEETING **TABLES**

// 09

While you're not always in control of the agenda at meetings, you can be in control of what you choose to sit at during them. The style needn't be compromised for comfort with this range of product, nor should space constrictions; as we've included products that make flexible meeting spaces easy.

CONTENTS

134 Plateau

136 Plateau High

138 Meeting Tables

140 Reflex

141 Lux

142 Windsor

143 Aerofoil

144 Fraction Infinity Tables

146 Tilting Tables

147 Economy Tilting Tables

148 Union Folding Tables

150 One Tables

151 Contract Blocks

152 Picnic

154 Modular Tables

155 Summit

156 Start 18 Multipurpose 158 Contract Tables

160 Coffee Tables

PLATEAU









ROUND MEETING TABLE				
		Dimensions		
	W	D	Н	
ZPLA1200D	1200	1200	740	£727.00
7PI A1400D	1400	1400	740	£773 00



SQUARE MEETING TABLE

Dimensions			KKP
W	D	Н	
1400	1400	740	£952.00
1600	1600	740	£1012.00
	W 1400	W D	W D H 1400 1400 740



RECTANGULAR MEETING TABLE

		Dimensio	ns	RRP
	W	D	Н	
ZPLA1680R	1600	800	740	£881.00
ZPLA1890R	1800	900	740	£921.00
ZPLA2010R	2000	1000	740	£967.00
ZPLA2210R	2200	1000	740	£986.00
ZPLA2412R	2400	1200	740	£1088.00
ZPLA2814R	2800	1400	740	£1555.00



BARREL MEETING TABLE

	ı	Dimensions		
	W	D	Н	
ZPLA2010B	2000	1000	740	£981.00
ZPLA2412B	2400	1200	740	£1102.00



LOW STOOL

		Dimensions			RRP
		W	D	Н	
SPS-LSTL	Plain top	375	375	500	£408.00
SPS-LSTL-BTN	Button Top	375	375	500	£413.00



BENCH

		Dimensions			RRP
		W	D	Н	
SP-SPS-N	Plain top	1180	375	500	£684.00
SP-BEN-N	Button top	1180	375	500	£721.00

TOP FINISHES // FRAME FINISH


















PLATEAU HIGH











HIGH TABLE

	Dimensions		
W	D	Н	
1400	1000	830	£1206.00
1600	1000	830	£1257.00
1800	1000	830	£1307.00
2000	1000	830	£1357.00
2200	1000	830	£1407.00
2400	1000	830	£1458.00
	W 1400 1600 1800 2000 2200	W D 1400 1000 1600 1000 1800 1000 2000 1000 2200 1000	W D H 1400 1000 830 1600 1000 830 1800 1000 830 2000 1000 830 2200 1000 830

HIGH STOOL

		Dimensions			RRP
		W	D	Н	
SP-SPS-HSTL	Plain	375	375	830	£603.00
SP-SPS-HSTL-BTN	Button	375	375	830	£614.00

TOP FINISHES // FRAME FINISH














FABRIC FINISH

// NOTE: Priced in Camira Rivet



MEETING TABLES











ALTO HIGH BENCH

HARMONY HIGH BENCH

	D	imensio	ns	RRP		D	imensio	ns	RRP
	W	D	Н			W	D	Н	
AB22/12	2200	1200	1050	£1323.00 •	HB14/9	1400	900	1050	£685.00
AB24/12	2400	1200	1050	£1385.00 •	HB16/9	1600	900	1050	£712.00
AB26/12	2600	1200	1050	£1449.00 •	HB18/9	1800	900	1050	£739.00
AB28/12	2800	1200	1050	£1511.00 •	HB20/9*	2000	900	1050	£767.00
AB30/12	3000	1200	1050	£1574.00 •	* Model includes support frame				



LOCO BENCH

	D	Dimensions			
	W	D	Н		
LB14/8	1400	800	740	£602.00	•
LB16/8	1600	800	740	£630.00	•
LB18/8	1800	800	740	£658.00	•
LB20/8	2000	800	740	£685.00	•

























LOCO SEAT

	D	imensio	ns	RRP	
	W	D	Н		
LBS13	1300	330	450	£455.00	•
LBS15	1500	330	450	£477.00	•
LBS17	1700	330	450	£499.00	•
LBS19	1900	330	450	£520.00	•



LOCO SEAT PADS

			Di	imension	S	RRP	
			W	D	Н		
	FSP13	Full length seat pad	1300	330	450	£170.00	•
	FSP15	Full length seat pad	1500	330	450	£188.00	•
	FSP17	Full length seat pad	1700	330	450	£198.00	•
	FSP19	Full length seat pad	1900	330	450	£212.00	•
•	ISP13	3 individual seat pads	1300	330	450	£177.00	•
•	ISP15	3 individual seat pads	1500	330	450	£195.00	•
•	ISP17	3 individual seat pads	1700	330	450	£209.00	•
•	ISP19	3 individual seat pads	1900	330	450	£219.00	•



REFLEX













ONE PIECE OCTAGONAL CONFERENCE TABLE

		Dimensio	RRP		
	W	D	Н	MFC	
ROCT2400	2400	1000	740	£1823.00	•
ROCT2600	2600	1200	740	£1882.00	•
ROCT2800	2800	1200	740	£1958.00	•
ROCT3000	3000	1400	740	£2824.00	•

• ROCT3000 features a shared cable tray

ONE PIECE RECTANGULAR MEETING TABLE

	Dimensions			RRP
	W	D	Н	MFC
RMT16/10	1600	1000	740	£1257.00
RMT18/10	1800	1000	740	£1380.00
RMT20/12	2000	1200	740	£1558.00
RMT22/12	2200	1200	740	£1684.00
RMT24/12	2400	1200	740	£1808.00
RMT26/14	2600	1400	740	£1925.00
RMT28/14	2800	1400	740	£1986.00



- Tapered angled legs with steel subframe
- Adjustable levelling feet
- Supplied with horizontal three channel cable management when $% \left(1\right) =\left(1\right) \left(1$ ordered with a power module. See Page 143

TWO PIECE RECTANGULAR MEETING TABLE

	[Dimensio	RRP	
	W	D	Н	MFC
RMT30/14	3000	1400	740	£2659.00 •
RMT32/14	3200	1400	740	£2715.00
RMT36/14	3600	1400	740	£2826.00 •
RMT40/14	4000	1400	740	£2936.00 •
RMT44/14	4400	1400	740	£3047.00
RMT48/14	4800	1400	740	£3156.00

MFC FINISHES



Shared centre leg







1000 DEEP RECTANGULAR MEETING TABLE

	1	Dimensions		
	W	D	Н	MFC
LUXMT12/10	1200	1000	725	£1145.00
LUXMT14/10	1400	1000	725	£1201.00
LUXMT16/10	1600	1000	725	£1258.00
LUXMT18/10	1800	1000	725	£1380.00
LUXMT20/10	2000	1000	725	£1505.00
LUXMT22/10	2200	1000	725	£1628.00
LUXMT24/10	2400	1000	725	£1752.00
LUXMT26/10	2600	1000	725	£1814.00
LUXMT28/10	2800	1000	725	£1877.00







1200 DEEP OCTAGONAL CONFERENCE TABLE

	D	imension	s	RRP			D	imension	S	RRP
	W	D	Н	MFC			W	D	Н	MFC
LUXMT12/10	1200	1000	725	£1145.00	•	LUXOCT2600	2600	1200	725	£1882.00
LUXMT14/10	1400	1000	725	£1201.00	•	LUXOCT2800	2800	1200	725	£1958.00
LUXMT16/10	1600	1000	725	£1258.00	•					
LUXMT18/10	1800	1000	725	£1380.00	•					
LUXMT20/10	2000	1000	725	£1505.00	•					
LUXMT22/10	2200	1000	725	£1628.00	•					
LUXMT24/10	2400	1000	725	£1752.00	•					
LUXMT26/10	2600	1000	725	£1814.00	•					
LUXMT28/10	2800	1000	725	£1877.00	•					



1400 DEEP RECTANGULAR MEETING TABLE

		Dimensions		
	W	D	Н	MFC
LUXMT16/14	1600	1400	725	£1366.00
LUXMT18/14	1800	1400	725	£1490.00
LUXMT20/14	2000	1400	725	£1617.00
LUXMT22/14	2200	1400	725	£1738.00
LUXMT24/14	2400	1400	725	£1863.00
LUXMT26/14	2600	1400	725	£1925.00
LUXMT28/14	2800	1400	725	£1986.00

- Tapered oak angled legs as standard
- Steel sub frame
- Adjustable levelling feet
- Supplied with horizontal three channel cable management when ordered with a power module. See page 143

MFC FINISHES

А	С	В	0	W	G	GNO	WE	NN
ASH	AUTUMN CHERRY	BEECH	CHESTER OAK	ENGLISH WALNUT	GREY	GREY NEBRASKA OAK	LAURENTII WENGE	NATU NEBRA OA
FRAM	E FINISH	HES						





WINDSOR

- Gives a distinct and traditional appeal to any meeting or boardroom $% \left(1\right) =\left(1\right) \left(1$
- Hand finished
- MFC Finishes: Ash, Autumn Cherry, Beech, Chester Oak, English Walnut, Grey, Grey Nebraska Oak, Laurentii Wenge, Natural Nebraska Oak, White









OVAL CONFERENCE TABLE

		RRP		
	W	D	Н	MFC
OVT24	2400	1200	740	£1298.00 •

• Arrowhead leg base with modesty panel. Seating up to 8 people



DOUBLE D ENDED CONFERENCE TABLE

			Dimensio	ns	RRP
		W	D	Н	MFC
•	DDT24	2400	1200	740	£1298.00 •

• Arrowhead leg base with modesty panel. Seating up to 8 people



BARREL CONFERENCE TABLE

	[Dimensions			
	W	D	Н	MFC	
BST24	2400	1200	740	£1298.00	

• Arrowhead leg base with modesty panel. Seating up to 8 people



DOUBLE D ENDED CONFERENCE TABLE

	imensio	ns	RRP
W	D	Н	MFC
3400	1200	740	£19.49.00

- · Arrowhead leg base with modesty panel. Seating up to 10 people
- Supplied in 2 x 1700mm sections

MEC FINISHES





AEROFOIL

- A beautiful yet practical solution to your meeting room
- Optional power modules can be incorporated
- MFC Finishes: Ash, Autumn Cherry, Beech, Chester Oak, English Walnut, Grey, Grey Nebraska Oak, Laurentii Wenge, Natural Nebraska Oak, White
- Metalwork Finishes: Silver, Black Graphite, White









BARREL SHAPED BOARDROOM TABLE

	0	Dimensions RR			
	W	D	Н	MFC	
ABT26	2600	1300	740	£2111.00	•
ABT28	2800	1300	740	£2186.00	•

- Barrel shaped top with elliptical base with silver extruded upright
- Horizontal & vertical cable management. Seating up to 8 people

BARREL SHAPED BOARDROOM TABLE

		D	Dimension	ns	RRP	
		W	D	Н	MFC	
•	ABT40	4000	1300	740	£3229.00	•

- Barrel shaped top with elliptical base with silver extruded upright
- Horizontal & vertical cable management
- Seating up to 12 people. Supplied in 2 x 2000mm sections

MFC FINISHES // METAL FINISHES



POWER MODULE TYPE 1

	RRP	
PPM2/S	£262.00	•
PPM2/B	£337.00	•
PPM2/W	£337.00	•

- 2 x Power sockets, 3.15 Amps individually fused
- · Available in black, silver & white

POWER MODULE TYPE 2

	RRP	
PPM4/S	£359.00	•
PPM4/B	£475.00	•
PPM4/W	£475.00	•

• 4 x Power sockets, 3.15 Amps individually fused

POWER & DATA MODULE TYPE 2

£432.00

£549.00

· Available in black, silver & white



POWER & DATA MODULE TYPE 1

	RRP	
PPMD2/S	£352.00	•
PPMD2/B	£424.00	•
PPMD2/W	£428.00	•

- 2 x Power sockets, 3.15 Amps individually fused & 2 x Cat5e data sockets
- Includes 3 metre data cable
- · Available in black, silver & white



PPMD4/W £549.00 • 4 x Power sockets, 3.15 Amps

PPMD4/S

PPMD4/B

- individually fused & 2 x Cat5e data sockets • Includes 3 metre data cable
- · Available in black, silver & white

POWER & DATA MODULE COLOURS







Silver with Grey trim / ${\bf S}$ $\;\;$ Black with Black trim / ${\bf B}$ $\;$ White with Grey trim / ${\bf W}$ (Standard lead time) (4 week lead time) (4 week lead time)

MAINS CABLE - BLACK PLUG

	Length	RRP	
3M	3000	£18.00	•
5M	5000	£22.00	•
7M	7000	£27.00	•



143

142

FRACTION INFINITY TABLES









- A modern twist on the traditional 4 leg table
- Intermediate legs facilitate larger tables to support teams working together or collaborative spaces
- There are an infinite amount of configurations and sizes, please speak to our sales team for further information

SQUARE MEETING TABLES

	Dimensions			RRP
	W	D	Н	
ZFIMT1212	1200	1200	740	£404.00
ZFIMT1414	1400	1400	740	£449.00
ZFIMT1616	1600	1600	740	£510.00

RECTANGULAR MEETING TABLES

		Dimension	15	RRP
	W	D	Н	
ZFIMT1408	1400	800	740	£333.00
ZFIMT1608	1600	800	740	£354.00
ZFIMT1808	1800	800	740	£364.00
ZFIMT2010	2000	1000	740	£476.00
ZFIMT2412	2400	1200	740	£601.00

TOP FINISHES // FRAME FINISHES















TILTING TABLES





ECONOMY TILTING TABLES









D-END

	Dimensions			RRP
	W	D	Н	
OTT1470DEND	1400	700	720	£573.00
OTT1680DEND	1600	800	720	£584.00

TRAPEZOIDAL

	D	imensio	ns	RRP
	W	D	Н	
OTT1470TRAP	1400	700	720	£573.00
OTT1680TRAP	1600	800	720	£584.00



	Dimensions			RRP
	W	D	Н	
OTT1270	1200	700	720	£563.00
OTT1280	1200	800	720	£565.00
OTT1470	1400	700	720	£573.00
OTT1480	1400	800	720	£575.00
OTT1670	1600	700	720	£584.00
OTT1680	1600	800	720	£587.00
OTT1880	1800	800	720	£598.00

- A mobile table with a user friendly quick release bar to tilt top
- Available with a silver frame
- · Can be stacked or nested
- Ideal for multi-functional rooms where space is at a premium
- Lockable castors

















ECONOMY D-END

	Dimensions			RRP
	W	D	Н	
OETT1470DEND	1400	700	720	£337.00
OETT1680DEND	1600	800	720	£362.00



ECONOMY TRAPEZOIDAL

	Dimensions			RRP
	W	D	Н	
OETT1680TRAP	1600	800	720	£362.00

Only order with 800 depth Rectangular



ECONOMY RECTANGULAR

		Dimensions			
	W	D	Н		
OETT1270	1200	700	720	£311.00	
OETT1280	1200	800	720	£311.00	
OETT1470	1400	700	720	£337.00	
OETT1480	1400	800	720	£337.00	
OETT1670	1600	700	720	£362.00	
OETT1680	1600	800	720	£362.00	

- A mobile table with manual adjustment thumb wheels to tilt top
- Available with a silver frame
- Can be stacked or nested
- Ideal for multi-functional rooms where space is at a premium
- Lockable castors

TOP FINISHES // FRAME FINISH











UNION FOLDING TABLES







RECTANGULAR

		Dimensions			
	W	D	Н	SILVER	CHROME
OUFT1270	1200	700	725	£322.00	£332.00
OUFT1280	1200	800	725	£322.00	£332.00
OUFT1470	1400	700	725	£342.00	£352.00
OUFT1480	1400	800	725	£342.00	£352.00
OUFT1670	1600	700	725	£352.00	£362.00
OUFT1680	1600	800	725	£352.00	£362.00



	D = -		
IKA	PE	ZOI	DAL

		Dimensions			RRP		
	W	D	Н	SILVER	CHROME		
OUFT1680TRAP	1600	800	725	£382.00	£392.00		



	Dimensions			RRP	
	W	D	Н	SILVER	CHROME
OUFT1680DEND	1600	800	725	£382.00	£392.00

- Fold flat legs for easy storage
- Chrome and silver leg options
- Ideal for multifunctional rooms where space is at a premium

TOP FINISHES // FRAME FINISHES













ONE TABLE





RECTANGULAR				
	D	imensio	ns	RRP
	W	D	Н	
OFPMT1280	1200	800	730	£201.00
OFPMT1480	1400	800	730	£222.00
OFPMT1680	1600	800	730	£242.00
OFPMT1880	1800	800	730	£262.00



CIRCULAR

	Dimensions			RRP
	W	D	Н	
OFPCMT10D	1000	1000	730	£209.00
OFPCMT12D	1200	1200	730	£229.00



BOARDROOM TABLE 1800

	Difficusions			KKF
	W	D	Н	
OFPBD1800	1800	1200	730	£260.00



	Diffictions			KKF
	W	D	Н	
OFPBD2400	2400	1200	730	£337.00

TOP FINISHES // FRAME FINISH





ROUND MEETING TABLE

	Dimensions			RRP
	W	D	Н	
TES1100D	1100	1100	730	£260.00



D-END MEETING TABLE

	Dimensions			RRP
	W	D	Н	
TK1810DE	1800	1000	730	£549.00
TK2412DE	2400	1200	730	£658.00
OFPBT2400	2400	1200	730	£463.00









CONTRACT BLOCKS





CONTRACT BLOCK SQUARE

CONTINUE DECEMBER				
	Dimensions			RRP
	W	D	Н	
CH2697	1000	1000	725	£347.00

CONTRACT BLOCK SEMI

	Dimensions			RRP
	W	D	Н	
CH2696	1000	1000	725	£319.00





PICNIC

BENCH

PCB1435 (FITS 1600 LOW TABLE)

PCB1635 (FITS 1800 LOW TABLE)
PCB1835 (FITS 2000 LOW TABLE)











LOW TABLE

410 **£429.00**

1800 350 410 **£462.00**

	Dimensions			RRP
	W	D	Н	
PCTL1680	1600	800	740	£592.00
PCTL1880	1800	800	740	£603.00
PCTL2000	2000	800	740	£691.00



• 25mm top thickness

- Heavy duty frame (KD)
- Two table height options available

HIGH TABLE

	[Dimensions		
	W	D	Н	
PCTH1680	1600	800	1100	£647.00
PCTH1880	1800	800	1100	£658.00
PCTH2000	2000	800	1100	£734.00

TOP FINISHES // FRAME FINISHES











TRAPEZOIDAL

TT16

MODULAR TABLES















RECTANGULAR

	D	Dimensions			
	W	D	Н	MFC	
TR8	800	800	740	£267.00	•
TR10	1000	800	740	£278.00	•
TR12	1200	800	740	£292.00	•
TR14	1400	800	740	£317.00	•
TR16	1600	800	740	£340.00	•
TR18	1800	800	740	£366.00	•

SEMI CIRCULAR

	C	Dimensions			
	W	D	Н	MFC	
TSC16	1600	690	740	£552.00	•



 Configurable training and conference room furn 	itur
--	------

- MFC top with welded underframe
- 40mm diameter tubular legs

Edging Finishes	RRP
White with Black	POA
White with Laurenti Wegne	POA
White with Plywood Effect	POA

MFC FINISHES



:	:			- 1



FRAME FINISHES







SUMMIT





RECTANGULAR DESK

	D	imensio	ns	RRP
	W	D	Н	
TSMT1680REC	1600	800	730	£315.00

SEMI-CIRCULAR DESK

	D	imensio	ns	RRP
	W	D	Н	
TSMT80DSEM	1600	800	730	£343.00

TOP FINISHES // FRAME FINISH















START 18 MULTIPURPOSE











- A range of tables in four different shapes to enable you to make the best use of your space
- Flatpack frame construction
- Ideal for constructing meeting or boardroom tables of different shapes

RECTANGULAR DESK

	Dimensions			RRP
	W	D	Н	
OMPT1280REC	1200	800	730	£134.00
OMPT1680REC	1600	800	730	£144.00
OMPT1880REC	1800	800	730	£150.00

SEMI-CIRCULAR DESK

	Dimensions			
	W	D	Н	
OMPT1680SEMI	1600	800	730	£254.00

TRAPEZOIDAL DESK

	Dimensions			RRP
	W	D	Н	
OMPT1680TRAP	1600	692	730	£254.00

TOP FINISHES // FRAME FINISHES














CONTRACT TABLES









LOW TABLE

		Dimensions		
	W	D	Н	
CH2683	600	600	430	£276.00
CH2693	800	800	430	£330.00

MEDIUM TABLE

Dimensions			KKP
W	D	Н	
600	600	725	£309.00
800	800	725	£363.00
	W 600	W D	600 600 725



HIGH TABLE

		Dimensions			
	W	D	Н		
CH2685	600	600	1105	£395.00	
CH2695	800	800	1105	£435.00	

















COFFEE TABLES











WOODEN SQUARE TABLE

FINISH

wн

WOODEN RECTANGULAR TABLE

	Dimensions			RRP		
	W	D	Н			
MMIT-1	555	555	400	£472.00	•	MMIT-2

- 555 400 £726.00 •
- Four leg wooden frame
 - · White top and a natural finish for the legs





SPIRIT FROSTED GLASS TOP TABLE

		Dimensions			
	W	D	Н		
ST10C Chrome Wire Base	680	680	420	£365.00	•



SPIRIT WOODEN TOP TABLE

		Dimensions			RRP	
		W	D	Н		
•	ST11C Chrome Wire Base	680	680	420	£275.00	•

• Perfect for breakout and reception areas



FINISHES



CIRCULAR COFFEE TABLE

		Dimensions			
	W	D	Н		
CT11/CIR08	800	800	425	£485.00	•



- Stylish 25mm circular MFC top
- Chrome 4 star base with protective feet





		Dimensions		
	W	D	Н	
OF0303	635	635	460	£270.00







ICEBERG RECTANGULAR TABLE


	U	KKP		
	W	D	Н	
OF0302	1220	635	460	£393.00

· Ideal for reception areas





	0	Dimensions		
	W	D	Н	
CH2677	600	600	420	£205.00





TRIPOD COFFEE TABLE

	Dimensions			
	W	D	Н	
CH2670	500	500	410	£117.00
CH2671	500	500	455	£128.00
CH2672	750	750	520	£188.00

FINISH



TOP FINISHES // FRAME FINISH



- FR: Low
- · Material: Wood veneer or high gloss lacquer

WH

160 • Refer to trade price list. E&EO. All items are subject to VAT, where applicable. 161



INVITE RECEPTION











CONVEX 90° BASE UNITS

CONCAVE 90° BASE UNIT

PRUTCR12-8P

	Dimensions			RRP	
	R	D	Н		
PRUTR9-8P	900	800	727	£642.00	•
PRUTR12-8P	1200	800	727	£913.00	•

// NOTE: Please specify if pre-drilling to accept shelf is required (included in price)

// NOTE: Please specify if pre-drilling to accept shelf is required (included in price)



CONVEX 90° BASE UNITS WITH COUNTER TOPS

CONCAVE	90° BASE UN	INITED TOD

	С	Dimensions			
	R	D	Н		
PRUTR9-8C	900	800	1192	£1029.00 •	
PRUTR12-8C	1200	800	1192	£1300.00 •	

	Dimensions			RRP
	R	D	Н	
PRUTCR12-8C	1200	800	1192	£1200.00 •



RECTANGULAR BASE UNITS

	Dimensions			RRP		
	W	D	Н			
PRUT08-8P	800	727	800	£368.00	•	
PRUT10-8P	1000	727	800	£415.00	•	
PRUT12-8P	1200	727	800	£430.00	•	٧
PRUT14-8P	1400	727	800	£435.00	•	
PRUT16-8P	1600	727	800	£454.00	•	
PRUT18-8P	1800	727	800	£485.00	•	Ī
PRUT20-8P	2000	727	800	£513.00	•	ı

			Н	D	W	
	•	£368.00	800	727	800	
	•	£415.00	800	727	1000	
WHEELO	•	£430.00	800	727	1200	
	•	£435.00	800	727	1400	
	•	£454.00	800	727	1600	
PRUT16-8	•	£485.00	800	727	1800	
PRUT18-8\	•	£513.00	800	727	2000	

LCHAIR ACCESS BASE UNITS

-		Dimensions			RRP	
•		W	D	Н		
•	PRUT16-8W	1600	800	727	£454.00	
•	PRUT18-8W	1800	800	727	£485.00	

// NOTE: Please specify if pre-drilling to accept shelf is required (included in price)



CONVEX 45° BASE UNITS

	Dimensions			RRP	
	R	D	Н		
PRUTS9-8P	900	800	727	£642.00	•
PRUTS12-8P	1200	800	727	£813.00	•
PRUTS18-8P	1800	800	727	£933.00	•

// NOTE: Please specify if pre-drilling to accept shelf is required (included in price)



CONCAVE 45° BASE UNIT

	D	imensio	ns	RRP	
	R	D	Н		
PRUTCS12-8P	1200	800	727	£813.00	•

// NOTE: Please specify if pre-drilling to accept shelf is required (included in price)



CONVEX 45° BASE UNIT WITH COUNTER TOPS

	Dimensions			RRP
	R	D	Н	
PRUTS9-8C	900	800	727	£1029.00
PRUTS12-8C	1200	800	727	£1300.00
PRUTS18-8C	1800	800	727	£1495.00



CONCAVE 45° BASE UNIT WITH COUNTER TOP

		Dimensions		RRP	
		R	D	Н	
00 •	PRUTCS12-8C	1200	800	1192	£1200.00





PLE BASE OINTI			
	Dimensio	ons	
	 _		

	Difficusions			KKF
	W	D	Н	
PRUTRP12-8P	1200	1050	727	£813.00



RIPPLE BASE UNIT WITH COUNTER TOP

	D	Dimensions RRP D H		RRP			Dimensions		ns	RRP	
	W	D	Н				W	D	Н		
TRP12-8P	1200	1050	727	£813.00	•	PRUTRP12-8C	1200	1050	1192	£1299.00 •	

// NOTE: Please specify if pre-drilling to accept shelf is required (included in price)



















INVITE RECEPTION









PEDESTALS

SINGLE DOOR CUPBOARD

	Drawers	Dimensions		RRP		
		W	D	Н		
PDHP82	2	434	800	727	£373.00	•
PDHP83	3	434	800	727	£373.00	•
PDHP84	4	434	800	727	£373.00	•

		RRP			
	W	D	Н		
PSD04-8	434	800	727	£395.00	•
Shelf included					
Available in RH or LH					





DOUBLE DOOR CUPBOARDS

	D	imensio	RRP		
	W	D	Н		
PSD08-8	800	800	727	£468.00	•
PSD10-8	1000	800	727	£505.00	•

Shelf included

HATCH MODULE

		Difficusions				
		W	D	Н		
•	PRHM-8	1000	800	727	£500.00	•

- Available in RH or LH
- Hatch module must be attached to either a wall or an adjacent desk
- Fixings not included

MFC FINISHES

















// NOTE 2: When situated against a wall, the Lift-up Hatch and Gate unit must be firmly secured to wall. This is the customers responsibility and instructions will be left with



Lift-Up Hatch and Gate (See Note 2)





Pigeon Hole Option



STRAIGHT RECEPTION SHELVES

	1	Dimensio	ns	RRP		
	W	D	Н	MFC	GLASS	
PRS08	800	325	245	£197.00	£355.00	•
PRS10	1000	325	245	£206.00	£375.00	•
PRS12	1200	325	245	£214.00	£420.00	•
PRS14	1400	325	245	£226.00	£461.00	•
PRS16	1600	325	245	£239.00	£511.00	•
PRS18	1800	325	245	£248.00	£555.00	•
PRS20	2000	325	245	£258.00	£611.00	•



RIPPLE RECEPTION SHELVES

Dimensions I		RRP				Dimensions			RRP		
W	D	Н	MFC	GLASS		V	W	D	Н	MFC	GLASS
800	325	245	£197.00	£355.00	•	PRSRP12 12	200	325	245	£249.00	£1371.00 •
1000	325	245	£206.00	£375.00	•						
1200	325	245	£214.00	£420.00	•						
1400	325	245	£226.00	£461.00	•						





90° RECEPTION SHELVES

		C	imensio	ns	RRP	
		W	D	Н	MFC	GLASS
PRSR9	Convex	900	325	245	£216.00	£934.00
PRSR12	Convex	1200	325	245	£247.00	£1371.00
PRSR18	Convex	1800	325	245	£310.00	£1681.00
PRSCR12	Concave	1200	325	245	£217.00	£934.00

45° RECEPTION SHELVES

				D	imensio	ns	RRP		
				W	D	Н	MFC	GLASS	
0	•	PRSS9	Convex	900	325	245	£218.00	£934.00	•
00	•	PRSS12	Convex	1200	325	245	£249.00	£1371.00	•
00	•	PRSCS12	Concave	1200	325	245	£217.00	£934.00	•
0	•								



COUNTER TOP UNITS

		Dimensio	RRP	
	W	D	Н	
PRCT08	800	325	465	£207.00 •
PRCT10	1000	325	465	£223.00 •
PRCT12	1200	325	465	£238.00 •
PRCT14	1400	325	465	£250.00 •
PRCT16	1600	325	465	£266.00 •
PRCT18	1800	325	465	£278.00 •
PRCT20	2000	325	465	£288.00 •



PIGEON HOLE UNIT

	С	Dimensions				
	W	D	Н			
PRPHU	560	300	439	£224.00	•	

• Unit can be sited under any rectangular counter top unit

MODULAR RECEPTION













STRAIGHT UNITS

	D	RRP		
	W	D	Н	
RCM800SBU	800	800	742	£270.00
RCM1200SBU	1200	800	742	£332.00
RCM1600SBU	1600	800	742	£373.00

CORNER UNIT

	[RRP		
	W	D	Н	
RCMCB	800	800	742	£337.00

STRAIGHT TOPS

	D	RRP		
	W	D	Н	
RCM800SHU	800	315	400	£172.00
RCM1200SHU	1200	315	400	£182.00
RCM1600SHU	1600	315	400	£234.00

		Dimensio	ns	RRP
	W	D	Н	
RCMCH	800	800	400	£239.

 ${\boldsymbol{\cdot}}$ Combine base units and optional counter tops to create your ideal solution

CORNER TOP

- 25mm top thickness
- Reception units are offered in 6 wood finishes to compliment your office

FINISHES















RECEPTION









UNITS

	Dimensions		RRP	
	W	D	Н	
RCA1400	1460	890	1165	£575.00
RCA1600	1660	890	1165	£631.00

UNIT WITH EXTENSIONS

Dimensions			KKP
W	D	Н	
2400	890	1165	£746.00
2600	890	1165	£800.00
	W 2400	W D 2400 890	W D H 2400 890 1165



- A self-contained reception unit with a high shelf and private desk with cable port
- Extension unit available for extra space or to allow access for wheelchair users
- A light is also available to illuminate the back of the unit

LIGHTING PACK

RCALIGHT	£167.00
	RRP

TOP & SIDE FINISHES // EXTENTION LEG FINISHES















WELCOME **RECEPTION MIX & MATCH** The reception desk has the option to Box B separately pick the finish of the tops and sides, enabling you to mix finishes and create a reception unit that fits in with the office decor. When ordering, select the finish for **Box A** to choose the desk and reception tops and select the finish for **Box B** to choose the front and side panel finish.

THINGS TO CONSIDER

The correct office chair is a very important decision to make. The right chair promotes good posture and comfort, which enhances productivity and ensures a happy, competent workforce. The average office chair can be in use for 1900 hours over the course of a year. Our selection of office seating ranges from operator, through to executive and posture seating.

IMPORTANT THINGS TO CONSIDER:



MECHANISM USER GUIDE



FIXED BACK

- Seat moves up and down
- Back can be raised or lowed
- The backrest angle is fixed



PERMANENT CONTACT (PCB)

- Seat moves up and down
- Back can be raised or lowed
- Backrest angle can be fixed or set to free float - i.e. in 'permanent contact' with your back is fixed



ASYNCHRO / ASYNCHRO TORSION

- Seat moves up and down
- Back can be raised or lowered
- Backrest angle can be fixed or set to free float
- Seat angle can be fixed to desired angle
- Torsion control knob can be adjusted to match body weight



LOCK TILT

- Seat moves up and down
- Tilt of chair can be locked or set to free float
- Torsion control knob can be adjusted to match body weight



SYNCHRO

- · Seat moves up and down
- Backrest and seat angle can be fixed or set to free float (2:1 ratio)
- Synchro chairs can be fixed in either 3, 4 or 5 positions
- Torsion control knob can be adjusted to match body weight



KNEE - TILT

- Seat moves up and down
- Backrest and seat angle can be fixed or set to free float (2:1 ratio)
- Knee tilt chairs can be fixed in either 3, 4 or 5 positions
- Torsion control knob can be adjusted to match body weight



RATCHET BACK

Back can be raised or lowered independently of chair functions



LUMBAR SUPPORT

- Backrest provides support for the natural 'S' shape of the spine
- Prevents slumping and reduces stress on the spine and pelvis



SEAT SLIDE

Seat depth can be increased or decreased independently of chair functions



STACKING CHAIR

- Designed to be safely stacked
- Recommended number of chairs per stack is stated in product details if relevant

173

Want to match your own décor? We offer an exciting unlimited fabrics service which allows you to choose your own fabric, and we'll do the rest. Look out for our unlimited fabrics icon on all products included in this service.

Please see pages 414 - 419 for fabric options on seating.



E&EO. All items are subject to VAT, where applicable.

SEATING **FAMILIES**

//11

CONTENTS

176 Rome

180 Vogue

182 Denali

184 Air Task

186 Milan

// NOTE: Model shown is CH7000 + AC7008

ROME MESH HB









Seat Dimensions	Back Dimensions	RRP
D475 W500 H435 - 540	W465 H580	£302.00
		£58.00
		£68.00
		£47.00
		D475 W500 H435 - 540 W465 H580

Fabric: 100% Man-made Mechanism: Synchro / torsion FABRIC FINISHES // FRAME FINISHES









115^{KG}





ROME MESH HB + HEADREST







	Seat Dimensions	Back Dimensions	RRP
CH7001 // ROME MESH HB + HEADREST	D490 W500 H450 - 580	W460 H560	£352.00
AC7008 // 1D ADJUSTABLE ARMS			£58.00
AC7009 // 3D ADJUSTABLE ARMS			£68.00
AC7010 // FIXED ARMS			£47.00

FR: Med Fabric: 100% Man-made Mechanism: Synchro / torsion FABRIC FINISHES // FRAME FINISHES















ROME HB + HEADREST



- Featuring a synchro mechanism to enable the user to adjust both height
- Only available in Mirage fabric

// NOTE: Only black frame is stocked with blue & black fabric

	Seat Dimensions	Back Dimensions	RRP
CH7011 // ROME HB + HEADREST	D495 W500 H430 - 560	W440 H520	£372.00
AC7008 // 1D ADJUSTABLE ARMS			£58.00
AC7009 // 3D ADJUSTABLE ARMS			£68.00
AC7010 // FIXED ARMS			£47.00
		HES // FRAME FINISI	

Fabric: 100% Man-made Mechanism: Synchro / torsion / ratchet back







115^{KG}



ROME HB

// NOTE: Model shown is CH7011 + AC7009



- Featuring a synchro mechanism to enable the user to adjust both height
- Only available in Mirage fabric

// NOTE: Only black frame is stocked with blue & black fabric

	Seat Dimensions	Back Dimensions	RRP
CH7010 // ROME HB	D495 W500 H430 - 560	W440 H520	£352.00
AC7008 // 1D ADJUSTABLE ARMS			£58.00
AC7009 // 3D ADJUSTABLE ARMS			£68.00
AC7010 // FIXED ARMS			£47.00

Mechanism: Synchro / torsion / ratchet back

FABRIC FINISHES // FRAME FINISHES









ROME MB



- Featuring a synchro mechanism to enable the user to adjust both height
- Only available in Mirage fabric

// NOTE: Only black frame is stocked with blue & black fabric

	Seat Dimensions	Back Dimensions	RRP
CH7012 // ROME MB	D495 W500 H430 - 560	W440 H450	£342.00
AC7008 // 1D ADJUSTABLE ARMS			£58.00
AC7009 // 3D ADJUSTABLE ARMS			£68.00
AC7010 // FIXED ARMS			£47.00
FIXED ARMS			£47.00

FR: Med Fabric: 100% Man-made Mechanism: Synchro / torsion / ratchet back FABRIC FINISHES // FRAME FINISHES











ROME VISITOR

// NOTE: Model shown is CH7012 + AC7008

// NOTE: Model shown is CH7013 + AC7010



- Supplied with a chrome cantilever base
- Only available in Mirage fabric

// NOTE: Only black frame is stocked with blue & black fabric

	Seat Dimensions	Back Dimensions	RRP
CH7013 // ROME VISITOR	D490 W500 H480	W440 H450	£342.00
AC7010 // FIXED ARMS			£47.00

FR: Med Fabric: 100% Man-made FABRIC FINISHES // FRAME FINISHES

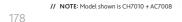












VOGUE HB + HEADREST











VOGUE VISITOR













- A black high back executive mesh chair with a built-in headrest
- Supplied with 2D adjustable arms
- Synchro mechanism to adjust height and tilt

	Seat Dimensions	Back Dimensions	RRP
CH2621 // VOGUE HB + HEADREST	D500 W500 H450 - 540	W465 H725	£374.00

FR: Low Fabric: Mesh / 100% Man-made Mechanism: Synchro 4 Arms: 2D adjustable

FABRIC FINISH









VOGUE HB







- A black high back mesh office chair with a chrome base
- Supplied with 2D adjustable arms
- Synchro mechanism to adjust height and tilt

	Seat Dimensions	Back Dimensions	RRP
CH2622 //			
VOGUE HB	D500 W500 H480 - 560	W465 H555	£341.00

Fabric: Mesh / 100% Man-made Mechanism: Synchro 4 Arms: 2D adjustable

FABRIC FINISH







- A black mid back mesh visitor chair with cantilever base
- Supplied with fixed arms
- Black cantilever base

	Seat Dimensions	Back Dimensions	RRP
CH2623 //			
VOGUE VISITOR	D500 W500 H435	W465 H555	£276.00

FR: Low Fabric: Mesh / 100% Man-made Arms: Fixed

FABRIC FINISH





DENALI HB









DURS SAGE

DENALI VISITOR



2^{YR}
UPHOLSTER

115









- A contemporary high back mesh chair with swivel base & built-in mesh headrest
- Supplied with height adjustable arms and in-built adjustable lumbar support

	Seat Dimensions	Back Dimensions	RRP
CH3300BK // DENALI HB + HEADREST	D500 W490 H450 - 525	W475 H650	£188.00

FR: Low Fabric: Mesh / 100% Man-made Mechanism: Lock tilt / lumbar support / torsion Arms: 1D adjustable arms

FABRIC FINISH













DENALI MB







- A contemporary mid back mesh chair with black swivel base
- Supplied with black fixed arms

	Seat Dimensions	Back Dimensions	RRP
CH3301BK // DENALI MB	D490 W470 H430 - 530	W475 H575	£155.00

FR: Low Fabric: Mesh / 100% Man-made Mechanism: Lock tilt / torsion Arms: Fixed

FABRIC FINISH



NALIVISITOR





- A contemporary mid back mesh chair with a chrome cantilever base
- Supplied with black fixed arms
- · Chrome cantilever base and skid feet

	Seat Dimensions	Back Dimensions	RRP
CH3302BK // DENALI VISITOR	D490 W470 H450	W475 H575	£155.00

FR: Low Fabric: Mesh / 100% Man-made Arms: Fixed FABRIC FINISH

















AIR TASK MESH BACK



- Breathable, height adjustable double membrane mesh back
- Mechanical back rake mechanism
- Seat height adjustment
- Moulded base
- · Priced in Camira Advantage
- For options, see page 185

	Seat Dimensions	Back Dimensions	RRP
AIR01B // WITH NO ARMS	D450 W480 H450 - 570	W420 H500 - 560	£186.00
AIR02B // WITH FIXED "T" ARMS	D450 W480 H450 - 570	W420 H500 - 560	£231.00
AIRO3B // WITH 1D ARMS	D450 W480 H450 - 570	W420 H500 - 560	£247.00

Fabric: Mesh / 100% Man-made Mechanism: Back rake





150^{KG}

AIR TASK RIBBED BACK



- Stylish, height adjustable ribbed upholstered back
- · Mechanical back rake mechanism
- Seat height adjustment
- Moulded base
- · Priced in Camira Advantage
- For options, see page 185

	Seat Dimensions	Back Dimensions	RRP	
AIR04B // WITH NO ARMS	D450 W480 H450 - 570	W420 H500 - 560	£193.00	•
AIR05B // WITH FIXED "T" ARMS	D450 W480 H450 - 570	W420 H500 - 560	£238.00	•
AIR06B // WITH 1D ARMS	D450 W480 H450 - 570	W420 H500 - 560	£256.00	•

Fabric: Mesh / 100% Man-made Mechanism: Back rake



FABRIC FINISH

AIR VISITOR MESH BACK



// NOTE: Model shown is AIRC2B

- A contemporary mid back mesh chair with a black cantilever base
- Supplied with black fixed arms
- · Black cantilever base and skid feet
- · Priced in Camira Advantage

	Seat Dimensions	Back Dimensions	RRP	
AIRC1B // WITH NO ARMS	D450 W480 H460	W420 H520	£150.00	•
AIRC2B // WITH FIXED "T" ARMS	D450 W480 H460	W420 H520	£194.00	•

FR: Low Fabric: Mesh / 100% Man-made Mechanism: Back rake





RRP FOLDAWAY HEIGHT ADJUSTABLE ARMS £75.00 AIRPBS SILVER BASE £47.00 AIRPBC CHROME BASE £47.00 SEAT SLIDE £30.00 AIRSY SYNCHRO MECHANISM £45.00 INDEPENDENT MECHANISM * COLOURED MESH BACKS AVAILABLE - ASK SALES

• Refer to trade price list. E&EO. All items are subject to VAT, where applicable

MILAN SWIVEL















- Swivel chair on a chrome base with black castors
- Available in a wide range of seat colours

// NOTE: Stocked in PU, unlimited in Mirage fabric

	Seat Dimensions	Back Dimensions	RRP
CH7005 // MILAN SWIVEL	D420 W475 H395 - 525	W430 H400	£382.00

Fabric: Leather look / 100% Man-made Mechanism: Lock tilt Arms: Fixed

PU FINISH // FABRIC FINISH









MILAN CONFERENCE









- Swivel chair on a chrome base
- Available in a wide range of seat colours


// NOTE: Stocked in PU, unlimited in Mirage fabric

	Seat Dimensions	Back Dimensions	RRP
CH7008 // MILAN 4 STAR	D420 W470 H470	W435 H400	£402.00

Fabric: Leather look / 100% Man-made







MILAN 4-LEG



















- Chrome 4 leg frame
- Available in a wide range of seat colours

// NOTE: Stocked in PU, unlimited in Mirage fabric

	Seat Dimensions	Back Dimensions	RRP
CH7007 // MILAN 4-LEG	D425 W480 H460	W435 H365	£262.00

PU FINISH // FABRIC FINISH

FR: Med Fabric: Leather look / 100% Man-made







MILAN SKID







- Visitor chair frame with skid frame
- Available in a wide range of seat colours

// NOTE: Stocked in PU, unlimited in Mirage fabric

	Seat Dimensions	Back Dimensions	RRP
CH7006 // MILAN SKID BASE	D425 W475 H465	W435 H390	£277.00

Fabric: Leather look / 100% Man-made





MILAN BAR STOOL





- High bar stool with skid feet
- · Available in a wide range of seat colours

// NOTE: Stocked in PU, unlimited in Mirage fabric

	Seat Dimensions	Back Dimensions	RRP
CH7004 // MILAN BAR STOOL	D370 W410 H760	W390 H210	£262.00

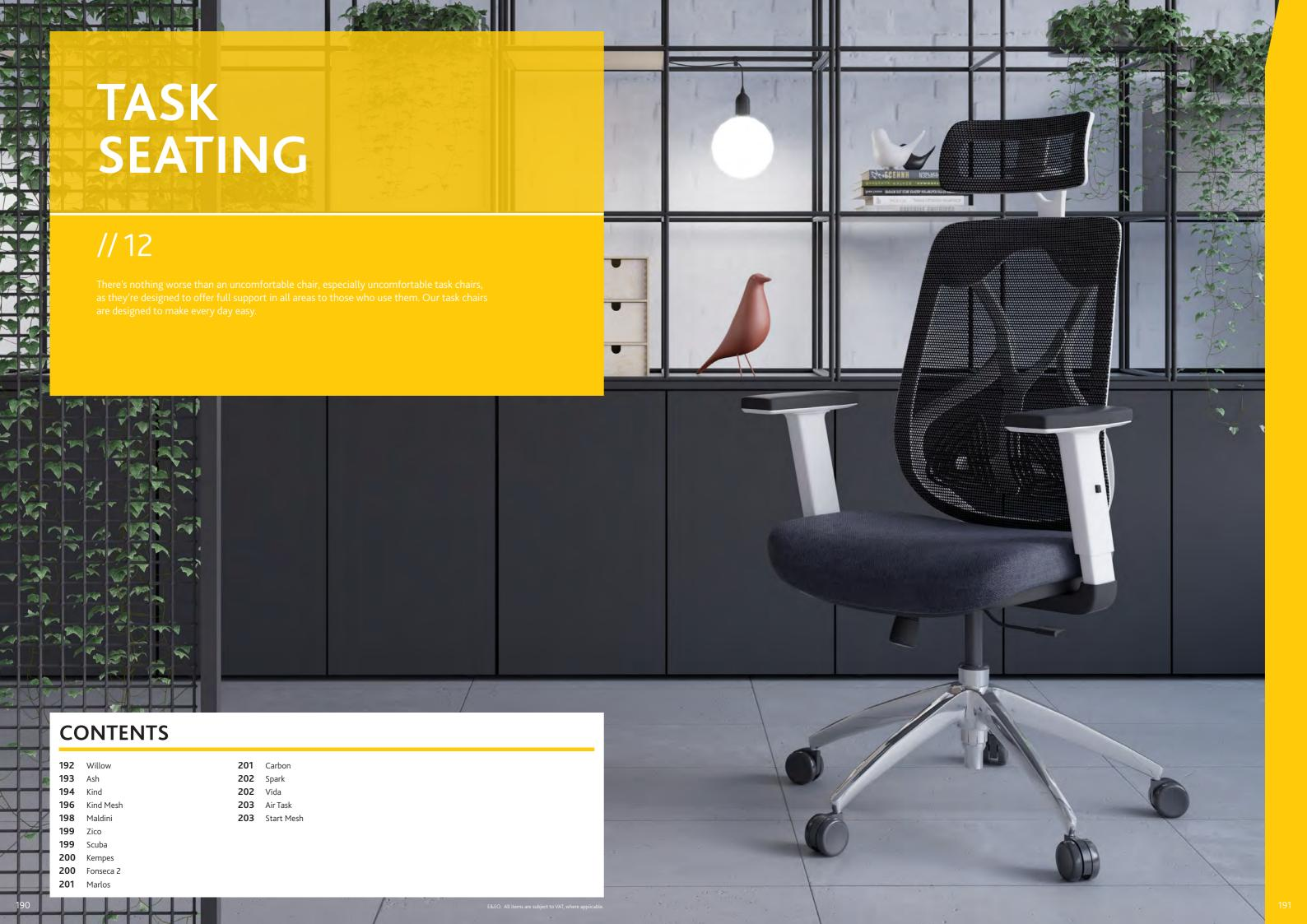
PU FINISH // FABRIC FINISH

Fabric: Leather look / 100% Man-made









WILLOW











ASH







- High back with lumbar support and breathable mesh for comfort all day
- 2D adjustable arms
- Fully ergonomic and stylish design

	Seat Dimensions	Back Dimensions	RRP
CH0736 // WILLOW	D510 W505 H470 - 585	W540 H730	£703.00

FR: Med Fabric: 100% Man-made Mechanism: 2 lever synchro / torsion / seat slide /













- Ratchet back height lumbar adjustment
- Weight balanced synchro mechanism with back angle adjustment
- Moulded foam back over mesh suspension

	Seat Dimensions	Back Dimensions	RRP
CH0737 // ASH	D515 W500 H425 - 540	W450 H605	£599.00

FR: Med Fabric: 100% Man-made Mechanism: Weight adjusted synchro / ratchet back Arms: 3D adjustable

FABRIC FINISH





// NOTE: Shown with optional Chrome Base

KIND FULL BACK TASK CHAIR



















- · Fixed aluminium arms
- Upholstered seat & back
- Height adjustable back
- Chrome gas lift
- Polished base with 60mm hard castors
- · Priced in Camira Advantage

// NOTE: See page 196 for options

	Seat Dimensions	Back Dimensions	RRP
KDT32C //			
FIXED ALUMINIUM ARMS	D440 W460 H460-580	W450 H600-760	£544.00

FR: Low Fabric: 100% Man-made Mechanism: Synchronised mechanism with seat slide



FABRIC FINISH









KIND FULL BACK WITH HEADREST



- Headrest is standard and not adjustable
- Upholstered seat & back
- Height adjustable back
- Polished base with 60mm hard castors
- Chrome gas lift
- · Priced in Camira Advantage

// NOTE: See page 196 for options

	Seat Dimensions	Back Dimensions	RRP	
KDT42C //				
FIXED ALUMINIUM ARMS	D440 W460 H460-580	W450 H770-830	£634.00	•

FR: Low Fabric: 100% Man-made Mechanism: Synchronised mechanism with seat slide Arms: Fixed



KIND HB TASK CHAIR



- Upholstered seat & back
- Height adjustable back
- 60mm hard castors
- Body weight responsive mechanism
- Black nylon base
- · Priced in Camira Advantage

// NOTE: See page 196 for options

	Seat Dimensions	Back Dimensions	RRP	
KDT21B // WITH NO ARMS	D440 W460 H440-560	W450 H620-680	£296.00	•
KDT23B // WITH 2D ARMS	D440 W460 H440-560	W450 H620-680	£368.00	•

Fabric: 100% Man-made Mechanism: Body weight responsive



KIND MB TASK CHAIR















- Upholstered seat & back
- Height adjustable back
- 60mm hard castors
- Body weight responsive mechanism Black nylon base
- · Priced in Camira Advantage

// NOTE: See page 196 for options

	Seat Dimensions	Back Dimensions	RRP	
KDT11B // WITH NO ARMS	D440 W460 H440-560	W450 H520-580	£288.00	•
KDT13B // WITH 2D ARMS	D440 W460 H440-560	W450 H520-580	£362.00	•

Fabric: 100% Man-made Mechanism: Body weight responsive

FABRIC FINISH

195

// NOTE: Shown with optional Chrome Base • Refer to trade price list. E&EO. All items are subject to VAT, where applicable.

KIND MESH HIGH BACK CHAIR

















- Dual mesh back with upholstered seat
- Mesh priced is Gabriel Omega, from which 9 colours are available
- Black nylon base with 60mm hard castors as standard
- Priced in Camira Advantage

	Seat Dimensions	Back Dimensions	RRP	
KDT01B // NO ARMS	D440 W450 H440-560	W450 H620	£316.00	•
KDT02B // WITH FIXED ARMS	D440 W450 H440-560	W450 H620	£367.00	•
KDT03B // WITH 2D ARMS	D440 W450 H440-560	W450 H620	£389.00	•

FR: Low Fabric: Mesh / 100% Man-made Mechanism: Body weight responsive mechanism with adjustable lumbar support





// NOTE: Model shown is KDT03B with Chrome Base (C)

KIND CHAIR OPTIONS

Options	RRP
KDSY // SYNCHRO MECHANISM	£45.00
KDSYT // SYNCHRO WITH SEAT TILT	£55.00
KDSS // SEAT SLIDE	£30.00
KDC // CHROME BASE	£101.00
KDCG // CHROME GAS LIFT	£8.00
\mathbf{KDHR} // ADJUSTABLE HEAD REST (KDT21B & KDT23B & MESH ONLY)	£75.00
KDIL // INFLATABLE LUMBAR - NOT AVAILABLE FOR MESH	£38.00



MALDINI











ZICO











- Supplied with white height adjustable arms
- Aluminium base
- Height adjustable headrest
- Seat slide and adjustable lumbar support

sear silve and adjustante tambar support			
	Seat Dimensions	Back Dimensions	RRP
CH0782WH // MALDINI BLACK	D500 W520 H460 - 555	W480 H560	£311.00
CH0782WHBL // MALDINI BLUE	D500 W520 H460 - 555	W480 H560	£311.00

FR: Low Fabric: Mesh / 100% Man-made Mechanism: Asynchro / seat slide / torsion Arms: 1D adjustable

MESH FINISHES // FRAME FINISH















- Supplied with fixed arms to match the frame
- Discreet PCB mechanism with small levers, for a stylish and functional look
- Aluminium base

	Seat Dimensions	Back Dimensions	RRP
CH0799 //			
ZICO	D470 W470 H460 - 550	W440 H495	£238.00

FR: Low Fabric: Mesh Mechanism: PCB Arms: Fixed

MESH FINISH // FRAME FINISHE







SCUBA







- Supplied with fixed arms to match the frame
- Contemporary mesh chair with chrome base
- Black seat and grey mesh back

Seat Dimensions	Back Dimensions	RRP
D500 W510 H420 - 520	W465 H570	£311.00

Fabric: Mesh / 100% Man-made Mechanism: Lock-tilt / torsion Arms: Fixed

FABRIC FINISH // FRAME FINISH







198 E&EO. All items are subject to VAT, where applicable.

KEMPES









MARLOS











- A modern, stylish black mesh-backed office chair with a built-in headrest
- Supplied with height adjustable arms
- · Padded foam seat with textured covering

	Seat Dimensions	Back Dimensions	RRP
CH0780 // KEMPES	D500 W490 H410 - 510	W400 H490	£270.00

FR: Low Fabric: Mesh / 100% Man-made Mechanism: Lock tilt / torsion Arms: 1D adjustable

FABRIC FINISH









FONSECA 2





- A high back executive chair with a plush padded headrest and sides to hug the body
- Ample padding in seat to provide all-day comfort
- Supplied with black fixed arms and chrome base

	Seat Dimensions	Back Dimensions	RRP
CH2404 // FONSECA 2	D500 W490 H470 - 565	W490 H740	£211.00

FR: Medium Fabric: Mesh / Leather look Mechanism: Lock tilt / torsion Arms: Fixed

FABRIC FINISH









- · Modern, stylish mesh-backed office chair
- · Available in five colours

	Seat Dimensions	Back Dimensions	RRP
CH0790 // MARLOS	D500 W520 H450 - 545	W490 H580	£184.00

FR: Low Fabric: Mesh / 100% Man-made Mechanism: Lock tilt / torsion Arms: Folding

FABRIC FINISHES













CARBON





- A low back office chair with unique folding arms
- Mesh back keeps you cool all day
- Black and silver base as standard

	Seat Dimensions	Back Dimensions	RRP
CH1730 // CARBON	D505 W490 H470 - 570	W475 H500	£232.00

FR: Low Fabric: Mesh / 100% Man-made Mechanism: Lock tilt / torsion Arms: Folding

FABRIC FINISH

201



200 E&EO. All items are subject to VAT, where applicable.

SPARK





















- Modern design with a synchronous mechanism, a mesh back and 1D adjustable arms

	Seat Dimensions	Back Dimensions	RRP
CH0781 // SPARK	D470 W480 H430 - 550	W450 H540	£277.00

Unlimited Fabric Available

Please call for pricing

Fabric: Mesh / 100% Man-made Mechanism: Synchronous Arms: 1D adjustable



вк









VIDA



- Sliding seat as standard
- Modern design with a synchronous mechanism, a mesh back and adjustable arms
- · Priced in Camira Advantage

	Seat Dimensions	Back Dimensions	RRP
VID //			
VIDA MESH	D475 W480 H480 - 600	W425 H495	f352 00 •

Fabric: Mesh / 100% Man-made Mechanism: Synchronous Arms: Adjustable



AIR TASK MESH BACK



- Breathable, height adjustable double membrane mesh back
- PCB mechanism
- Seat height adjustment
- Priced in Camira Advantage

// NOTE: See page 185 for accessory options

	Seat Dimensions	Back Dimensions	RRP	
AIR01B // WITH NO ARMS	D450 W490 H450 - 570	W420 H500 - 560	£186.00	•
AIR02B // WITH FIXED "T" ARMS	D450 W490 H450 - 570	W420 H500 - 560	£231.00	•
AIRO3B // WITH 1D ARMS	D450 W490 H450 - 570	W420 H500 - 560	£247.00	•

Fabric: Mesh / 100% Man-made Mechanism: PCB



115^{KG}



2YR UPHOLSTERY GUARANTEE

START MESH





- A mesh-backed office chair with a chrome base, ideal for home offices
- Supplied with height adjustable arms
- · Padded foam seat with textured covering

	Seat Dimensions	Back Dimensions	RRP
CH1743 // START MESH	D490 W490 H455 - 545	W460 H580	£139.00

Fabric: Mesh / 100% Man-made Mechanism: Lock tilt / torsion Arms: 1D adjustable

FABRIC FINISH

203



// NOTE: Shown with chrome base at additional cost 202 E&EO. All items are subject to VAT, where applicable.

24HR & HEAVY DUTY

//13

THE RES

For the hard workers, long shift doers and those needing a little more support. These chairs are designed to be robust and provide you with all the strength and flexibility you need; the ability is up to you.

CONTENTS

206 Strata **207** Fonz


216 Maxi Ergo

217 Calypso Ergo

208 Alto

209 Chachi 210 Cheetah





STRATA

High mesh back with

integral lumbar support,

ensuring full back support

in an environment where

Robust and strong 24 hour mechanism, with no less than 5 seat and back options, ensuring a durable and structurally stable chair

it is most needed

FONZ



24^H HOURS USAGE



APPROVED ERGONOMIC FEATURES TESTED AND APPROVED FOR OFFICE USE BY A QUALIFIED PHYSIOTHERAPIST

PHYSIO

24 HOUR 24 STONE

SUITABLE FOR CONTINUOUS USE IN DEMANDING WORKING ENVIRONMENTS

Height adjustable arms included as standard, encouraging the user to sit in the correct seating position where possible

> Cold moulded, extra thick, foam seat provides ultimate comfort that lasts

Back Dimensions RRP £658.00 FABRIC FINISH

FR: Low Fabric: Mesh / 100% Man-made Mechanism: Synchro 5 / seat slide Arms: 1D adjustable

CH0735 //



24 STONE



	Seat Dimensions	Back Dimensions	RRP
CH0730 // FONZ	D460 W490 H495 - 575	W495 H660	£440.00

FR: Low Fabric: Mesh / 100% Man-made Mechanism: Synchro / torsion Arms: 2D adjustable







ALTO

CHACHI



115^{KG}
WEIGHT
TOLERANCE



	Seat Dimensions	Back Dimensions	RRP
C H1914 // ALTO	D490 W520 H470 - 565	W480 H570	£317.00

FR: Medium Fabric: Mesh Mechanism: Synchro / torsion / seat slide Arms: 1D adjustable







	Seat Dimensions	Back Dimensions	RRP
CH1910 // CHACHI	D510 W500 H450 - 540	W515 H750	£374.00
FR: Medium	FA	BRIC FINISH	
Fabric: Mesh Mechanism: Lock-tilt / torsion		s K	

Arms: 3D Adjustable



CHEETAH

24^H HOURS USAGE


PANTHER



152^{KG}
WEIGHT
TOLERANCE

24^H
HOURS
USAGE







ERGONOMIC FEATURES TESTED AND APPROVED FOR OFFICE USE BY A QUALIFIED PHYSIOTHERAPIST 24 HOUR 24 STONE SUITABLE FOR CONTINUOUS USE IN DEMANDING WORKING ENVIRONMENTS Neck high, sleek ratchet back which offers permanent thoracic contact, promoting good posture 2D adjustable arms included as standard Thick, luxurious seat pad, for supreme comfort Heavy duty mechanism, 24 stone / 24 hours, built to last Integral seat slide which accommodates the taller user Integrated torsion control, allowing adjustment, based on the user's body weight

Back Dimensions RRP

£516.00

£494.00

D490 W530 H490 - 550 W530 H735

D490 W530 H490 - 550 W530 H735

CH1111

FR: Med

seat slide

Fabric: Wool mix

Mechanism: Asynchro /

torsion / ratchet back /

Arms: 2D adjustable

Back Dimensions RRP CH1101 // LEATHER PANTHER D525 W515 H490 - 580 W525 H645 £483.00 CH1108 // FABRIC PANTHER D525 W515 H490 - 580 W525 H645 £462.00

FR: Low Fabric: Leather faced Mechanism: Asynchro / torsion / ratchet Arms: 2D adjustable

Heavy duty mechanism with independent controls allowing

the user to select their own

preference

FR: Med Fabric: Wool mix Mechanism: Asynchro / torsion / ratchet Arms: 2D adjustable

CH1108

LEATHER FINISH // FABRIC FINISHES





24 HOUR 24 STONE

SUITABLE FOR CONTINUOUS USE IN DEMANDING WORKING ENVIRONMENTS

	ENVIRONMENTS
2D adjusta included as ensures god and suppor the duratio	s standard, od posture rt throughout
	Thick, moulded seat, designed for lengthy use, comfort that goes the full distance
 Sturdy gas lift, built for 2 supporting up to 24 ston 	

High ratchet back with a thick foam, boosting comfort levels throughout the day

CH1101







seat slide Arms: 2D adjustable

CH1110 //

CH1111 //

CH1110

FR: Low

LEATHER CHEETAH

FABRIC CHEETAH

Fabric: Leather faced

Mechanism: Asynchro /

torsion / ratchet back /

VISTA

MARATHON

152^{KG}
WEIGHT
TOLERANCE

24^H
HOURS
USAGE



	Seat Dimensions	Back Dimensions	RRP
CH0903PU // VISTA HB BLACK PU	D510 W510 H485 - 585	W490 H580	£466.00
CH0903 // VISTA HB FABRIC	D510 W510 H485 - 585	W490 H580	£395.00

Unlimited Fabric Available

Please call for pricing

FR: Med Fabric: 100% Man-made Mechanism: Asynchro / torsion / seat slide / lumbar / ratchet back Arms: 2D adjustable

PU FINISH // FABRIC FINISHES













Classic five star base

PHYSIO APPROVED

ERGONOMIC FEATURES TESTED AND APPROVED FOR OFFICE USE BY A QUALIFIED PHYSIOTHERAPIST

24 HOUR 24 STONE



	Seat Dimensions	Back Dimensions	RRP
CH1105 // LEATHER MARATHON	D540 W530 H470 - 560	W490 H640	£429.00
CH1106 // FABRIC MARATHON	D540 W530 H470 - 560	W490 H640	£407.00

CH1105 FR: Low Fabric: Leather faced Mechanism: Asynchro / torsion / ratchet back Arms: 2D adjustable

CH1106 FR: Med Fabric: Wool mix Mechanism: Asynchro / torsion / ratchet back Arms: 2D adjustable

LEATHER FINISH // FABRIC FINISHES









CALL CENTRE

Ratchet back

Thick, moulded back which enhances user comfort

CARACAL

115^{KG}
WEIGHT
TOLERANCE

PHYSIO APPROVED

ERGONOMIC FEATURES TESTED AND APPROVED FOR OFFICE USE BY A QUALIFIED PHYSIOTHERAPIST

24 HOUR 24 STONE

SUITABLE FOR CONTINUOUS USE IN DEMANDING WORKING ENVIRONMENTS

2D adjustable arms included as standard, promoting good posture

Heavy duty mechanism, with asynchro movements, allowing this to adapt to all of its potential users' weights



	Seat Dimensions	Back Dimensions	RRP
CH0905 // CALL CENTRE	D460 W510 H480 - 570	W495 H650	£298.00

FR: Med Fabric: 100% Man-made Mechanism: Asynchro / torsion / ratchet back Arms: 2D adjustable

214

FABRIC FINISH









	Seat Dimensions	Back Dimensions	RRP
CH0906 //	D510 W515 H480 - 560	W500 H790	£326.00

FR: Med Fabric: 100% Man-made Mechanism: Asynchro & seat slide / ratchet back / lumbar Arms: 1D adjustable

FABRIC FINISH





MAXI ERGO

Ratchet back to ensure

Moulded back foam for advanced comfort

> Inflatable lumbar to ensure support throughout your working day

CALYPSO ERGO

115^{KG}

PHYSIO

ERGONOMIC FEATURES TESTED AND APPROVED FOR OFFICE USE BY A QUALIFIED PHYSIOTHERAPIST

// NOTE: This chair is only physio approved when



	Seat Dimensions	Back Dimensions	RRP
CH0808 + AC1040 // MAXI ERGO + 1D ARMS	D500 W520 H490 - 620	W500 H600	£352.00
CH0808 + AC1082 // MAXI ERGO + FOLDING ARMS	D500 W520 H490 - 620	W500 H600	£373.00

Unlimited Fabric Available

Please call for pricing

FR: Med Fabric: 100% Man-made Mechanism: Asynchro / torsion / seat slide / lumbar pump / ratchet back

FABRIC FINISH











PHYSIO APPROVED

used with the 1D arm

STOCKED ADVANTAGE FABRIC



	Seat Dimensions	Back Dimensions	RRP
CH2810 + AC1040 // CALYPSO ERGO + 1D ARMS	D470 W470 H470 - 600	W450 H500	£243.00
CH2810 + AC1082 // CALYPSO ERGO + FOLDING ARMS	D470 W470 H470 - 600	W450 H500	£260.00

Unlimited Fabric Available

Fabric: 100% Man-made Mechanism: PCB / lumbar pump

Please call for pricing

FR: Med

























PALLAS

// EXECUTIVE SEATING





- Contemporary executive style chair in bonded leather
- Lock-tilt mechanism with torsion control which is lockable in the upright position

	Seat Dimensions	Back Dimensions	RRP
CH3201 // PALLAS	D520 W490 H440 - 520	W490 H910	£398.00

FR: Low Fabric: Bonded leather Mechanism: Lock tilt Arms: Fixed







ZEUS





- · Contemporary executive chair
- Asynchro mechanism with torsion control which is lockable in the upright position
- Large seat dimensions

	Seat Dimensions	Back Dimensions	RRP
CH3200 // ZEUS	D580 W570 H515 - 590	W620 H870	£450.00
ZEU3	D360 W3/U H313 - 330	W020 H070	£430.00

FR: Med Fabric: Leather look Mechanism: Asynchro Arms: Fixed

FINISH



CRONOS

















- · Generously upholstered leather executive chair with silver detailing
- Sturdy fixed arms with comfy padding

	Seat Dimensions	Back Dimensions	RRP
CH3208 // CRONOS	D530 W560 H485 - 560	W530 H780	£330.00

FR: Med Fabric: Leather faced Mechanism: Lock-tilt / torsion Arms: Fixed

FINISH



MONTANA













- Premium grade, leather faced, executive office chair
- Generously cushioned seat & back with a pronounced headrest & padded armrests
- Knee-tilt mechanism can be fixed in 5 different positions

	Seat Dimensions	Back Dimensions	RRP
CH0240 // MONTANA	D550 W540 H475 - 555	W520 H820	£450.00

FR: Low Fabric: Leather faced Mechanism: Knee-tilt 5 / torsion Arms: Fixed











WHIST



- Modern executive office chair
- · Generously cushioned seat and back with distinctive stitching detail
- Lock tilt mechanism which is lockable in the upright position

	Seat Dimensions	Back Dimensions	RRP
CH0206 // LEATHER WHIST	D550 W570 H450 - 550	W530 H730	£429.00
CH3206 // FABRIC WHIST	D550 W570 H450 - 550	W530 H730	£298.00

CH0206 CH3206 FR: Low FR: Med

Arms: Fixed

Fabric: Leather faced Fabric: 100% Man-made Mechanism: Lock tilt / Mechanism: Lock tilt / torsion torsion

Arms: Fixed

LEATHER FINISH // FABRIC FINISHES









MILAN SWIVEL









FLEX MID BACK







- Swivel chair on a chrome base with black castors
- Available in a wide range of colours

// NOTE: Stocked in black PU, made to order in unlimited Mirage fabric

	Seat Dimensions	Back Dimensions	RRP
CH7005 // MILAN SWIVEL	D420 W475 H395 - 525	W430 H395	£382.00

Fabric: Leather look / 100% Man-made Mechanism: Lock tilt Arms: Fixed

PU FINISH // FABRIC FINISH











- Swivel chair on a polished aluminium base with black castors
- Breathable mesh back and polished fixed arms

	Seat Dimensions	Back Dimensions	RRP
CH1248 // FLEX MID BACK	D450 W490 H470 - 540	W470 H465	£463.00

FR: Low Fabric: Mesh Mechanism: Fixed Arms: Fixed

FINISH



FLEX HIGH BACK







- High back swivel chair on a polished aluminium base with black castors
- Breathable mesh back and polished fixed arms

	Seat Dimensions	Back Dimensions	RRP
CH1247BK // FLEX HIGH BACK	D450 W490 H470 - 540	W470 H630	£483.00

Fabric: Mesh Mechanism: Fixed Arms: Fixed

FINISH

FR: Low

224 E&EO. All items are subject to VAT, where applicable. 225

SOSA









PUMA





11 WEIGH TOLE

8H HOURS USAGE





- Soft-touch PU seat with chrome frame for style as well as comfort
- Lock tilt mechanism which is lockable in the upright position
- Tension control knob which can be adjusted to match the user's body weight

	Seat Dimensions	Back Dimensions	RRP
CH1249 // SOSA	D490 W530 H485 - 575	W465 H420	£191.00

FR: Med Fabric: Leather look Mechanism: Lock-tilt / torsion Arms: Fixed









- Generously padded seat and back with a chrome base & height-adjustable arms
- Curved back to promote good posture and hug the user
- Asynchro mechanism enables complete customisation

	Seat Dimensions	Back Dimensions	RRP
CH1003 //	D470 W505 H490 - 610	W470 H525	£286.00
TOTA	D470 W303 11430 010	VV-110 11323	2200.00

FR: Med Fabric: Leather look Mechanism: Asynchro Arms: 1D adjustable



115^{KG}



BARESI





- Soft-touch PU seat with chrome frame for style as well as comfort
- Lock tilt mechanism which is lockable in the upright position
- Tension control knob which can be adjusted to match the user's body weight

	Seat Dimensions	Back Dimensions	RRP
CH0789 //			
BARESI	D450 W460 H450 - 540	W440 H560	286.00

FR: Med Fabric: Leather look Mechanism: Lock tilt / torsion Arms: Fixed

FINISHES



227

KENO LEATHER









ARES









- · Generously upholstered executive style chair in a soft touch, leather
- Black nylon base with twin wheel hooded castors
- Lock tilt mechanism with torsion control which is lockable in the upright position

	Seat Dimensions	Back Dimensions	RRP
CH0237 // KENO LEATHER	D540 W550 H485 - 580	W550 H770	£254.00

FR: Med Fabric: Leather Mechanism: Lock tilt / torsion Arms: Fixed



FINISH

KENO FABRIC













- Generously upholstered executive style chair in tough wearing fabric
- Black nylon base with twin wheel hooded castors
- Lock tilt mechanism which is lockable in the upright position

	Seat Dimensions	Back Dimensions	RRP
CH0137 // KENO FABRIC	D540 W550 H485 - 580	W550 H770	£211.00

FR: Med Fabric: 100% Man-made Mechanism: Lock tilt / torsion Arms: Fixed

FABRIC FINISHES

E&EO. All items are subject to VAT, where applicable.







- High back leather faced back for added comfort
- Chrome base and arm for modern, stylish appearance
- Detailed stitch line on seat/back

mensions RRP
1770 £242.00

FR: Med Fabric: Leather look Mechanism: Knee-tilt 4 / torsion Arms: Fixed











CASINO II



- Chrome base for stylish appearance
- Lock-tilt allows locking in upright position
- High back for added comfort and posture

	Seat Dimensions	Back Dimensions	RRP
CH0211 // CASINO II	D520 W530 H510 - 610	W520 H750	£201.00

FR: Med Fabric: Leather look Mechanism: Lock-tilt Arms: Fixed

FINISH

229

CANASTA II











- · High back leather look executive chair with a swivel base and fixed arms
- Tension control knob which can be adjusted to match the user's body weight

	Seat Dimensions	Back Dimensions	RRP
CH0768 // CANASTA II LEATHER	D510 W520 H475 - 570	W520 H710	£167.00

FR: Med Fabric: Leather look Mechanism: Lock tilt / torsion



Arms: Fixed







CANASTA II FABRIC





- · High back fabric executive chair with a swivel base and fixed arms
- Stylish stitching detail
- Tension control knob which can be adjusted to match the user's body weight

	Seat Dimensions	Back Dimensions	RRP
CH0769 // CANASTA II FABRIC	D510 W520 H475 - 570	W520 H710	£167.00

FR: Med Fabric: 100% Man-made Mechanism: Lock tilt / torsion Arms: Fixed

FABRIC FINISH



JACK II





- Professional looking PU executive chair with fixed arms
- Black nylon swivel base with twin wheel hooded castors
- Lock tilt mechanism which is lockable in the upright position

	Seat Dimensions	Back Dimensions	RRP
CH1765 //			
JACK II	D490 W480 H425 - 540	W480 H620	£144.00

FR: Med Fabric: Leather look Mechanism: Lock tilt Arms: Fixed



JACK II FABRIC





115^{KG}



- · Professional looking fabric executive chair with fixed arms
- Black nylon swivel base with twin wheel hooded castors
- Lock tilt mechanism which is lockable in the upright position

	Seat Dimensions	Back Dimensions	RRP
CH1765 // JACK II FABRIC	D490 W480 H425 - 540	W480 H620	£144.00

FR: Med Fabric: 100% Man-made Mechanism: Lock tilt Arms: Fixed

FABRIC FINISH



231

MEETING & CONFERENCE

// 15

Don't want to stray too far away from the classic meeting chair, but in need of something a bit 'more'? You'll find it here. With a range of meeting and conference chairs that take the mundane out of meetings. From a chrome cantilever frame, leather look finish, or even

CONTENTS

234 Ares 234 Canasta II 235 Pavia 235 Lazio

253 Renoir **254** Jupiter 256 Rome Skid **236** Key 257 Twilight 240 Milan 258 Economy Poly 242 Florence 258 Summit Sienna **246** Kind 258 Summit Meeting

252 Pavillion

248 Pimlico 259 Summit Banquet **250** Arena 259 Cube Visitor

260 Club

ARES CANTILEVER









PAVIA











- Leather look arm pad on chrome arm for modern, stylish appearance
- · Visitor frame to suit any office space
- Detailed stitch line on seat/base

	Seat Dimensions	Back Dimensions	RRP
CH0271 // HIGH BACK VISITOR	D520 W510 H465	W530 H660	£201.00

Unlimited Fabric Available

Please call for pricing

FR: Medium Fabric: Leather look Arms: Fixed











CANASTA II

234





- Great value fabric or leather look visitor's chair with fixed arms
- Sturdy black powder-coated cantilever base
- · Stylish stitching detail

	Seat Dimensions	Back Dimensions	RRP
CH0766 // CANASTA II LEATHER	D510 W510 H455	W510 H590	£177.00
CH0767 // CANASTA II FABRIC	D510 W510 H455	W510 H590	£177.00

Fabric: 100% Man-made / Leather look Arms: Fixed

LEATHER FINISH // FABRIC FINISHES













- Professional looking visitor chairs to suit any office space
- Stylish chrome cantilever base with skid feet

	Seat Dimensions	Back Dimensions	RRP
CH2235 // PAVIA LEATHER	D460 W480 H455	W485 H470	£193.00
CH3235 // PAVIA FABRIC	D460 W480 H455	W485 H470	£193.00

Fabric: 100% Man-made / Leather look Arms: Fixed

LEATHER FINISH // FABRIC FINISHES









LAZIO





- · Generously cushioned meeting room chair
- Upholstered in soft touch, leather look, material
- Stackable up to 4 high for easy storage

	Seat Dimensions	Back Dimensions	RRP
CH0234 // LAZIO	D480 W460 H490	W450 H360	£134.00

FR: Med Fabric: Leather look Storage: Stack 4

FINISH



KEY LOW BACK CANTILEVER







KEY FULL BACK CANTILEVER







- Upholstered floating low back
- An ideal solution for conference, meeting and training environments
- Priced in Camira Advantage

	Seat Dimensions	Back Dimensions	RRP
KEY20B // LOW BACK BLACK FRAME	D450 W510 H450	W490 H430	£207.00
KEY20P // LOW BACK SILVER FRAME	D450 W510 H450	W490 H430	£207.00
KEY20C // LOW BACK CHROME FRAME	D450 W510 H450	W490 H430	POA

Fabric: 100% Man-made Arms: Fixed

FABRIC FINISH













KEY LOW BACK STACKING CANTILEVER



- Upholstered floating low back
- An ideal solution for conference, meeting and training environments
- Stackable up to 4 high for easy storage
- Priced in Camira Advantage

	Seat Dimensions	Back Dimensions	RRP	
KEY22B // STACKING BLACK FRAME	D450 W510 H450	W490 H430	£229.00	•
KEY22P // STACKING SILVER FRAME	D450 W510 H450	W490 H430	£229.00	•
KEY22C // STACKING CHROME FRAME	D450 W510 H450	W490 H430	POA	•

FR: Low Fabric: 100% Man-made Stacks: 4 Arms: Fixed






- Available in 3 frame colours
- Upholstered high back
- An ideal solution for conference, meeting and training environments
- Priced in Camira Advantage

	Seat Dimensions	Back Dimensions	RRP	
KEY32B // FULL BACK BLACK FRAME	D450 W510 H450	W490 H430	£241.00	•
KEY32P // FULL BACK SILVER FRAME	D450 W510 H450	W490 H430	£241.00	•
KEY32C // FULL BACK CHROME FRAME	D450 W510 H450	W490 H430	POA	•

FR: Low Fabric: 100% Man-made Stacks: 4 Arms: Fixed







• Refer to trade price list. E&EO. All items are subject to VAT, where applicable.

// NOTE: Model Shown is KEY22C with Chrome Base 236

KEY LOW BACK 4 LEG ARMCHAIR

















// NOTE: Model Shown is KEY21C with Chrome Base (C) Option

// NOTE: Model Shown is KEY31C with Chrome Base (C) Option

238

- Upholstered floating low back
- · An ideal solution for conference, meeting and training environments
- · Priced in Camira Advantage

	Seat Dimensions	Back Dimensions	RRP	
KEY21B // ARMCHAIR BLACK FRAME	D450 W510 H450	W490 H430	£213.00	
KEY21P // ARMCHAIR SILVER FRAME	D450 W510 H450	W490 H430	£213.00	•
KEY21C // ARMCHAIR CHROME FRAME	D450 W510 H450	W490 H430	POA	

FR: Low Fabric: 100% Man-made Arms: Fixed

FABRIC FINISH



KEY FULL BACK 4 LEG ARMCHAIR











• Upholstered low back

- An ideal solution for conference, meeting and training environments
- · Priced in Camira Advantage

	Seat Dimensions	Back Dimensions	RRP	
KEY31B // ARMCHAIR BLACK FRAME	D450 W510 H450	W490 H430	£226.00	•
KEY31P // ARMCHAIR SILVER FRAME	D450 W510 H450	W490 H430	£226.00	•
KEY31C // ARMCHAIR CHROME FRAME	D450 W510 H450	W490 H430	POA	•

Fabric: 100% Man-made Arms: Fixed



KEY LOW BACK SWIVEL CHAIR



// NOTE: Model shown is KEY23C

- Upholstered floating low back
- Polished 4 star aluminium base with black nylon glides
- An ideal solution for conference, meeting and training environments
- Priced in Camira Advantage

	Seat Dimensions	Back Dimensions	RRP	
KEY23C // LOW BACK SWIVEL CHAIR	D450 W510 H460	W490 H430	£366.00	•
KEY23C + 5S // BASE WITH CASTORS & GAS LIFT	D450 W510 H460	W490 H430	POA	•
KEY23C + AT // AUTO RETURN SEAT, GAS LIFT & GLIDE	D450 W510 H460	W490 H430	POA	•

FR: Low Fabric: 100% Man-made Arms: Fixed



KEY FULL BACK SWIVEL CHAIR











- · Upholstered full back
- Polished 4 star aluminium base with black nylon glides
- An ideal solution for conference, meeting and training environments
- Priced in Camira Advantage

	Seat Dimensions	Back Dimensions	RRP	
KEY33C // FULL BACK SWIVEL CHAIR	D450 W510 H460	W490 H430	£432.00	•
KEY33C + 5S // BASE WITH CASTORS & GAS LIFT	D450 W510 H460	W490 H430	POA	•
KEY33C + AT // AUTO RETURN SEAT. GAS LIFT & GLIDE	D450 W510 H460	W490 H430	POA	•

Fabric: 100% Man-made Arms: Fixed



// NOTE: Model shown is KEY33C • Refer to trade price list. E&EO. All items are subject to VAT, where applicable.

239

MILAN CONFERENCE

























- · Swivel chair on a chrome base
- · Available in a wide range of seat colours

// NOTE: Stocked in PU, unlimited in Mirage fabric

	Seat Dimensions	Back Dimensions	RRP
CH7008 // MILAN 4 STAR	D420 W470 H470	W435 H400	£402.00

Unlimited Fabric Available

Please call for pricing

PU FINISH // FABRIC FINISH











MILAN 4-LEG





- Chrome 4 leg frame
- Available in a wide range of seat colours

// NOTE: Stocked in PU, unlimited in Mirage fabric

	Seat Dimensions	Back Dimensions	RRP
CH7007 // MILAN 4-LEG	D425 W480 H460	W435 H365	£262.00
Unlimited Fabric Available			

Please call for pricing

Fabric: Leather look / 100% Man-made



PU FINISH // FABRIC FINISH

MILAN SKID





- · Visitor chair frame with skid feet
- · Available in a wide range of seat colours

// NOTE: Stocked in PU, unlimited in Mirage fabric

	Seat Dimensions	Back Dimensions	RRP
 006 // N SKID BASE	D425 W475 H465	W435 H385	£277.00

Unlimited Fabric Available

Fabric: Leather look / 100% Man-made

Please call for pricing

FR: Med

PU FINISH // FABRIC FINISH















- · High bar stool with skid feet
- Available in a wide range of seat colours

// NOTE: Stocked in PU, unlimited in Mirage fabric

	Seat Dimensions	Back Dimensions	RRP
CH7004 // MILAN BAR STOOL	D370 W410 H760	W390 H205	£262.00
MILAN BAR STOOL	D370 W410 H760	W390 H203	1202.00

Unlimited Fabric Available

Please call for pricing









241

















- Conference seating range available in a huge selection of colours and fabrics
- Stylish chrome frames ensure these chairs look good through heavy usage
- Plastic skid feet for stability and to avoid floor marking

// NOTE: Stocked in black fabric

	Seat Dimensions	Back Dimensions	RRP
CH3511 // CHROME SIDE CHAIR	D470 W460 H450	W440 H300	£198.00
Unlimited Eabric Available			

Please call for pricing

Fabric: 100% Man-made Storage: Stacks 4





FLORENCE CHROME ARMCHAIR







- Stylish chrome frames ensure these chairs look good through heavy usage
- Plastic skid feet for stability and to avoid floor marking

// NOTE: Stocked in black fabric

	Seat Dimensions	Back Dimensions	RRP
CH3509 // CHROME ARMCHAIR	D470 W460 H450	W440 H300	£222.00


Unlimited Fabric Available

Please call for pricing

FR: Med Fabric: 100% Man-made Storage: Stacks 4 Arms: Fixed







FLORENCE SIDE CHAIR

















- Conference seating range available in a huge selection of colours and fabrics
- Stylish black frames ensure these chairs look great in any meeting room
- Plastic skid feet for stability and to avoid floor marking

// NOTE: Stocked in black fabric

	Seat Dimensions	Back Dimensions	RRP
CH3510 // SIDE CHAIR	D470 W460 H450	W440 H300	£188.00
Unlimited Fabric Available			
Please call for pricing			
FR: Med		FABRIC FINISH	
Fabric: 100% Man-made Storage: Stacks 4		вк	

FLORENCE PLASTIC SIDE CHAIR





- Stylish black or chrome frames ensure these chairs look great in any meeting room
- Plastic skid feet for stability and to avoid floor marking

	Seat Dimensions	Back Dimensions	RRP
CH3514 // PLASTIC SIDE CHAIR	D470 W460 H450	W440 H300	£155.00
CH3515 // CHROME PLASTIC SIDE CHAIR	D470 W460 H450	W440 H300	£167.00

Material: Polypropylene Storage: Stacks 4

FINISH вк





245

FLORENCE ARMCHAIR







- Stylish black frames ensure these chairs look great in any meeting room
- Plastic skid feet for stability and to avoid floor marking

// NOTE: Stocked in black fabric

	Seat Dimensions	Back Dimensions	RRP
CH3508 // ARMCHAIR	D470 W460 H450	W440 H300	£211.00
Unlimited Fabric Available			
Please call for pricing			

Fabric: 100% Man-made Storage: Stacks 4 Arms: Fixed

FABRIC FINISH

FLORENCE PLASTIC ARMCHAIR





- Stylish black or chrome frames ensure these chairs look great in any meeting room
- Plastic skid feet for stability and to avoid floor marking

	Seat Dimensions	Back Dimensions	RRP
CH3512 // PLASTIC ARMCHAIR	D470 W460 H450	W440 H300	£177.00
CH3513 // CHROME PLASTIC ARMCHAIR	D470 W460 H450	W440 H300	£188.00

Material: Polypropylene Storage: Stacks 4 Arms: Fixed

KIND VISITOR CHAIR











KIND MESH BACK CHAIR











• Upholstered seat & back

• Black plastic outer back & under shroud

Perfect solution for all boardroom, training and conference applications

	Seat Dimensions	Back Dimensions	RRP
KDMC01B // VISITOR WITH BLACK FRAME	D470 W450 H500	W450 H350	£187.00
KDMC01P // VISITOR WITH SILVER FRAME	D470 W450 H500	W450 H350	£187.00
KDMC01C // VISITOR WITH CHROME FRAME	D470 W450 H500	W450 H350	POA
KDCS // CASTORS			£26.00

Fabric: 100% Man-made Storage: Stacks 4

FABRIC FINISH



115^{KG}

KIND VISITOR ARMCHAIR

// NOTE: Model Shown is KDMC01C with Chrome Base (C) Option



- Upholstered seat & back
- Black plastic outer back & under shroud
- Perfect solution for all boardroom, training and conference applications

	Seat Dimensions	Back Dimensions	RRP	
KDMC02B // ARMCHAIR WITH BLACK FRAME	D470 W450 H500	W450 H350	£223.00	•
KDMC02P // ARMCHAIR WITH SILVER FRAME	D470 W450 H500	W450 H350	£223.00	•
KDMC02C // ARMCHAIR WITH CHROME FRAME	D470 W450 H500	W450 H350	POA	•
KDCS // CASTORS			£26.00	•

FR: Low Fabric: 100% Man-made Arms: Fixed Storage: Stacks 4



FABRIC FINISH



• Upholstered seat & mesh back

• Perfect solution for all boardroom, training and conference applications

	Seat Dimensions	Back Dimensions	RRP
KDMC21B // VISITOR WITH BLACK FRAME	D470 W450 H500	W450 H350	£180.00
KDMC21P // VISITOR WITH SILVER FRAME	D470 W450 H500	W450 H350	£180.00
KDMC21C // VISITOR WITH CHROME FRAME	D470 W450 H500	W450 H350	POA
KDCS // CASTORS			£26.00

Fabric: Mesh / 100% Man-made Storage: Stacks 4





KIND MESH BACK ARMCHAIR

// NOTE: Model Shown is KDMC21C with Chrome Base (C) Option







// NOTE: Model Shown is KDMC22C with Chrome Base (C) Option

- Upholstered seat & mesh back
- Black plastic outer back & under shroud
- Perfect solution for all boardroom, training and conference applications

	Seat Dimensions	Back Dimensions	RRP	
KDMC22B // ARMCHAIR WITH BLACK FRAME	D470 W450 H500	W450 H350	£215.00	•
KDMC22P // ARMCHAIR WITH SILVER FRAME	D470 W450 H500	W450 H350	£215.00	•
KDMC22C // ARMCHAIR WITH CHROME FRAME	D470 W450 H500	W450 H350	POA	•
KDCS // CASTORS			£26.00	•

FR: Low Fabric: Mesh / 100% Man-made Arms: Fixed Storage: Stacks 4

FABRIC FINISH

• Refer to trade price list. E&EO. All items are subject to VAT, where applicable.

// NOTE: Model Shown is KDMC02C with Chrome Base (C) Option

PIMLICO 4 LEG







PIMLICO SLED







- · One piece shell
- Extreme comfort and durability
- Stacks up to 6 high
- · Available in graphite, blue, white, yellow or orange shells

	Seat Dimensions	Back Dimensions	RRP
PM-01 // PLASTIC SEAT & NO ARMS	D530 W530 H470	W430 H340	£167.00
PM-02 // PLASTIC SEAT & FIXED ARMS	D530 W530 H470	W430 H340	£173.00

FR: Low Arms: Fixed

SHELL FINISHES











PIMLICO UPHOLSTERED 4 LEG



- One piece shell
- Extreme comfort and durability
- Stacks up to 6 high
- Available in graphite, blue, white, yellow or orange shells

	Seat Dimensions	Back Dimensions	RRP	
PM-03 // UPHOLSTERED & NO ARMS	D530 W530 H470	W430 H340	£193.00	•
PM-04 // UPHOLSTERED & FIXED ARMS	D530 W530 H470	W430 H340	£200.00	•

FR: Low Fabric: 100% Man-made







SHELL FINISHES // SEAT FINISH









- · One piece shell
- Extreme comfort and durability
- Stacks up to 6 high
- · Available in graphite, blue, white, yellow or orange shells

	Seat Dimensions	Back Dimensions	RRP	
PM-05 // PLASTIC SEAT & NO ARMS	D530 W530 H470	W430 H340	£172.00	•
PM-06 // PLASTIC SEAT & FIXED ARMS	D530 W530 H470	W430 H340	£179.00	•

SHELL FINISHES









PIMLICO UPHOLSTERED SLED



- One piece shell
- Extreme comfort and durability
- Stacks up to 6 high
- Available in graphite, blue, white, yellow or orange shells

	Seat Dimensions	Back Dimensions	RRP	
PM-07 // UPHOLSTERED & NO ARMS	D530 W530 H470	W430 H340	£198.00	•
PM-08 // UPHOLSTERED & FIXED ARMS	D530 W530 H470	W430 H340	£207.00	•

Fabric: 100% Man-made Arms: Fixed

SHELL FINISHES // SEAT FINISH











ARENA CANTILEVER





ARENA 4 LEG







// NOTE: Model Shown is AR3C with Chrome Base

// NOTE: Model Shown is AR4C with Chrome Base

250

• Designed for conference rooms, meeting areas and offices

	Seat Dimensions	Back Dimensions	RRP	
AR3B // CANTILEVER WITH BLACK FRAME	D450 W460 H450	W520 H420	£126.00	•
AR3P // CANTILEVER WITH SILVER FRAME	D450 W460 H450	W520 H420	£126.00	•
AR3C // CANTILEVER WITH CHROME FRAME	D450 W460 H450	W520 H420	POA	•
WTR // RIGHT HAND WRITING TABLET			£83.00	•
WTL // LEFT HAND WRITING TABLET			£83.00	•

FABRIC FINISH

FR: Low Fabric: 100% Man-made







ARENA CANTILEVER ARMCHAIR



• Designed for conference rooms, meeting areas and offices

	Seat Dimensions	Back Dimensions	RRP	
AR4B // CANTILEVER WITH BLACK FRAME	D450 W460 H450	W460 H420	£171.00	•
AR4P // CANTILEVER WITH SILVER FRAME	D450 W460 H450	W460 H420	£171.00	•
AR4C // CANTILEVER WITH CHROME FRAME	D450 W460 H450	W460 H420	POA	•
WTR // RIGHT HAND WRITING TABLET			£83.00	•
WTL // LEFT HAND WRITING TABLET			£83.00	•

Fabric: 100% Man-made Arms: Fixed



FABRIC FINISH



• Designed for conference rooms, meeting areas and offices

	Seat Dimensions	Back Dimensions	RRP	
AR1B // 4-LEG WITH BLACK FRAME	D450 W460 H450	W460 H420	£126.00	•
R1P // -LEG WITH SILVER FRAME	D450 W460 H450	W460 H420	£126.00	•
. R1C // -LEG WITH CHROME FRAME	D450 W460 H450	W460 H420	POA	•
S // Astors			POA	•
/TR // GHT HAND WRITING TABLET			£83.00	•
VTL // EFT HAND WRITING TABLET			£83.00	•

FR: Low Fabric: 100% Man-made Storage: Stacks 4 (cannot be stacked with writing tablet option)



ARENA 4 LEG ARMCHAIR



WEIGHT TOLERANCE







• Designed for conference rooms, meeting areas and offices

	Seat Dimensions	Back Dimensions	RRP	
AR2B // 4-LEG WITH BLACK FRAME	D450 W460 H450	W460 H420	£171.00	•
AR2P // 4-LEG WITH SILVER FRAME	D450 W460 H450	W460 H420	£171.00	•
AR2C // 4-LEG WITH CHROME FRAME	D450 W460 H450	W460 H420	POA	•
CS // CASTORS			POA	•
WTR // RIGHT HAND WRITING TABLET			£83.00	•
WTL // LEFT HAND WRITING TABLET			£83.00	•

FR: Low Fabric: 100% Man-made Arms: Fixed Storage: Stacks 4 (cannot be stacked with writing tablet option)



// NOTE: Model Shown is AR2B with Chrome Base (C) Option • Refer to trade price list. E&EO. All items are subject to VAT, where applicable.

PAVILION ARMCHAIR















- · Sturdy chrome frame
- · Plastic skid feet for stability and to avoid floor marking
- Leather look

	Seat Dimensions	Back Dimensions	RRP
CH0529 // PU ARMCHAIR	D450 W470 H470	W470 H365	£222.00
	2 130 11 11 0 11 11 0		
FR: Med		FINISH	
Fabric: Leather look			
Storage: Stacks 3		BK	

PAVILION SIDE CHAIR





- Sturdy chrome frame
- Plastic skid feet for stability and to avoid floor marking

	Seat Dimensions	Back Dimensions	RRP
CH0528 // PU SIDE CHAIR	D450 W470 H470	W470 H365	£186.00
CH0527 // FABRIC SIDE CHAIR	D450 W470 H470	W470 H365	£186.00

Fabric: Leather look / 100% Man-made Storage: Stacks 3







115^{KG}



RENOIR SIDE CHAIR



- Stylish wood framed chair suitable for conference rooms, reception areas and waiting rooms
- Generously upholstered seat and back
- Polished wood frame

	Seat Dimensions	Back Dimensions	RRP
CH0705 // SIDE CHAIR	D500 W410 H470	W400 H300	£139.00

Unlimited Fabric Available

Please call for pricing

Fabric: 100% Man-made Storage: Stacks 4

FABRIC FINISHES















RENOIR ARMCHAIR



- Stylish wood framed armchair suitable for conference rooms, reception areas and waiting rooms
- Generously upholstered seat and back
- Polished wood frame

	Seat Dimensions	Back Dimensions	RRP
CH0706 // ARMCHAIR	D505 W465 H470	W400 H290	£139.00

Unlimited Fabric Available

Please call for pricing

Fabric: 100% Man-made Storage: Stacks 4

FABRIC FINISH







253

JUPITER CHROME SIDE CHAIR















- · A stylish family of mesh-backed conference seating
- · Curved mesh back for comfort
- Plastic skid feet for stability and to avoid floor marking

	Seat Dimensions	Back Dimensions	RRP
CH0785 // CHROME SIDE CHAIR	D460 W465 H485	W450 H300	£101.00

Unlimited Fabric Available

Please call for pricing

Fabric: Mesh / 100% Man-made Storage: Stacks 4













JUPITER CHROME ARMCHAIR







- · A stylish family of mesh-backed conference seating
- Curved mesh back for comfort
- Plastic skid feet for stability and to avoid floor marking

	Seat Dimensions	Back Dimensions	RRP
CH0784 // CHROME ARMCHAIR	D460 W465 H485	W450 H300	£112.00

Unlimited Fabric Available

Please call for pricing

Fabric: Mesh / 100% Man-made Storage: Stacks 4 Arms: Fixed

FABRIC FINISH



JUPITER SIDE CHAIR













- A stylish family of mesh-backed conference seating with a black frame
- · Curved mesh back for comfort
- Plastic skid feet for stability and to avoid floor marking

	Seat Dimensions	Back Dimensions	RRP
CH0787 // SIDE CHAIR	D460 W465 H485	W450 H300	£90.00

Unlimited Fabric Available

Please call for pricing

Fabric: Mesh / 100% Man-made Storage: Stacks 4











JUPITER ARMCHAIR





- A stylish family of mesh-backed conference seating with a black frame
- Curved mesh back for comfort
- Plastic skid feet for stability and to avoid floor marking

	Seat Dimensions	Back Dimensions	RRP
CH0786 // ARMCHAIR	D460 W465 H485	W450 H300	£101.00

Unlimited Fabric Available

Please call for pricing

Fabric: Mesh / 100% Man-made Storage: Stacks 4 Arms: Fixed

FABRIC FINISH



255

ROME SKID ARMCHAIR







TWILIGHT











- An armchair with clean angular styling and built-in arms
- Hard-wearing polypropylene seat and back with a chrome skid frame
- Clear plastic feet to avoid floor marking

	Seat Dimensions	Back Dimensions	RRP
CH7002 // ROME SKID ARMCHAIR	D455 W465 H460	W460 H325	£111.00
FR: Low		FINISHES	
Material: Polypropylene Arms: Fixed		WH GR BK	

ROME SKID SIDE CHAIR

256



Storage: Stacks 5



- A side chair with clean angular styling and a skid base
- Hard-wearing polypropylene seat and back with a chrome skid frame
- Clear plastic feet to avoid floor marking

	Seat Dimensions	Back Dimensions	RRP
CH7003 // ROME SKID SIDE CHAIR	D455 W465 H460	W460 H325	£91.00

Material: Polypropylene Storage: Stacks 5







115^{KG}





- Wipe clean, polypropylene seat and back
- Supplied with integrated linking feet as standard
- Stackable up to 4 high or 25 high on a trolley

	Seat Dimensions	Back Dimensions	RRP
CH0507 // TWILIGHT	D440 W425 H440	W460 H245	£122.00
AC0508 // TWILIGHT TROLLEY	25 chairs		£303.00

Materials: Polypropylene Storage: Stacks 25









TWILIGHT + WRITING TABLET







- Wipe clean, polypropylene seat and back
- Supplied with integrated linking feet as standard

FR: Low

Materials: Polypropylene

	Seat Dimensions	KKP
CH0507 + AC0507 // TWILIGHT + WRITING TABLET	D250 W290	£181.00

FINISH

257

ECONOMY POLY



- · High fabric back with handle to aid easy setup and movement
- · Powder-coated black metal frame

	Seat Dimensions	Back Dimensions	RRP
ECOPOLY // ECONOMY POLY	D365 W440 H460	W440 H240	£34.00

FR: Med Fabric: Storage: Stacks 4

FINISHES



2YR UPHOLSTERY GUARANTEE





115^{KG} WEIGHT TOLERANCE





SUMMIT SIENNA



- · Robust folding chairs ideal for schools, private and public sectors
- · Upholstered back and seat
- Sturdy black metal frame with easy carrying handle

	Seat Dimensions	Back Dimensions	RRP
CH1519 // SUMMIT SIENNA	D420 W420 H480	W420 H230	£117.00

FR: Med Fabric: 100% Man-made



2YR UPHOLSTERY GUARANTEE







SUMMIT MEETING



- · Cushioned seat and back for added comfort
- Chrome cantilever frame

	Seat Dimensions	Back Dimensions	RRP
CH0501 // SUMMIT MEETING	D460 W490 H510	W480 H325	£155.00

2YR COMPONENT GUARANTEE

FR: Med Fabric: 100% Man-made Storage: Stacks 4

FABRIC FINISH



SUMMIT BANQUET



- · High fabric back with handle to aid easy setup and movement
- · Powder-coated black metal frame

	Seat Dimensions	Back Dimensions	RRP
CH0519 // SUMMIT BANQUET	D390 W405 H475	W330 H310	£71.00

FR: Med Fabric: 100% Man-made Storage: Stacks 4

FABRIC FINISH



2YR UPHOLSTERY GUARANTEE





115^{KG}



5^H

CUBE VISITOR



- · Robust chairs ideal for schools, private and public sectors
- · Upholstered back and seat
- · Sturdy black metal frame

	Seat Dimensions	Back Dimensions	RRP
CH0541 // CUBE VISITOR	D415 W410 H480	W410 H185	£91.00

FR: Med Fabric: 100% Man-made FABRIC FINISH













CUBE HIGH



- · Cushioned seat and back for added comfort
- Black frame

FR: Med

Fabric: 100% Man-made

	Seat Dimensions	Back Dimensions	RRP
CH0540 // CUBE HIGH	D410 W410 H700	W410 H185	£191.00

FABRIC FINISH // PU FINISH





CLUB









CLUB WOOD









- Cushioned seat and back for added comfort
- · Robust black frame
- Available in 8 stocked finishes & unlimited fabrics

	Seat Dimensions	Back Dimensions	RRP
CH0500 // CLUB	D420 W480 H485	W485 H350	£71.00
CH0500PU // CLUB PU	D420 W480 H485	W485 H350	£77.00

Unlimited Fabric Available

Please call for pricing

FR: Med Fabric: 100% Man-made





















CLUB CANTEEN





- · Light wooden back and seat
- · Robust chrome frame
- Plastic skid feet for stability and to avoid floor marking

	Seat Dimensions	Back Dimensions	RRP
CH1505 // CLUB WOOD	D420 W465 H445	W465 H340	£96.00

FR: Low Material: Wood veneer Storage: Stacks 8

FINISH



115^{KG}











- · Cushioned seat and back for added comfort
- Robust chrome frame
- Available in 8 stocked finishes & unlimited fabrics

	Seat Dimensions	Back Dimensions	RRP
CH0503 // CLUB CHROME	D420 W480 H485	W485 H350	£73.00
CH0503PU // CLUB CHROME PU	D420 W480 H485	W485 H350	£79.00

Unlimited Fabric Available

Please call for pricing

FR: Med Fabric: 100% Man-made Storage: Stacks 4





















- Wipe clean, polypropylene seat and back
- Robust, powder coated, black frame

	Seat Dimensions	Back Dimensions	RRP
CH0506 // CLUB CANTEEN	D390 W460 H450	W470 H320	£71.00

FR: Low Material: Polypropylene Storage: Stacks 8

FINISHES



261


OPERATOR SEATING

//16

This range of chairs allows you to operate to your fullest ability. Designed with practicality in mind, they are easy to use and support operational workers while maintaining a level of style and comfort.

CONTENTS

- **264** Topaz
- 268 Concept
- **270** Calypso
- **272** Typist
- ZoomLapis Perch
- **274** Sway
- **276** Factory
- 278 Factory Fabric
- **280** Accessories



TOPAZ 24 MB DRAUGHTING











TOPAZ 24 HB TASK











- PCB mechanism
- Medium back
- Fully contoured seat pad and back rest
- · Priced in Camira Advantage

// NOTE: See page 267 for options

	Seat Dimensions	Back Dimensions	RRP
TPD21B //			
DRAUGHTING CHAIR	D440 W490 H590-830	W410 H410-480	£315.00

Fabric: 100% Man-made Mechanism: PCB



FABRIC FINISH



150^{KG}

TOPAZ 24 FULL BACK TASK



- PCB mechanism
- Full back
- Fully contoured seat pad and back rest
- · Priced in Camira Advantage

// NOTE: See page 267 for options

	Seat Dimensions	Back Dimensions	RRP
TP11B // NO ARMS	D480 W490 H420-530	W480 H620-690	£281.00
TP12B // WITH FIXED ARMS	D480 W490 H420-530	W480 H620-690	£322.00
TP13B // WITH ADJUSTABLE ARMS	D480 W490 H420-530	W480 H620-690	£346.00
-R· Low		FABRIC FINISH	

Fabric: 100% Man-made Mechanism: PCB





- PCB mechanism
- High back
- Fully contoured seat pad and back rest
- · Priced in Camira Advantage

// NOTE: See page 267 for options

	Seat Dimensions	Back Dimensions	RRP	
TP5B // NO ARMS	D450 W490 H420-530	W410 H490-560	£244.00	•
TP6B // WITH FIXED ARMS	D450 W490 H420-530	W410 H490-560	£284.00	•
TP7B // WITH ADJUSTABLE ARMS	D450 W490 H420-530	W410 H490-560	£308.00	•

FR: Low Fabric: 100% Man-made Mechanism: PCB











TOPAZ 24 MB TASK



// NOTE: Model Shown is TP22B

- PCB mechanism
- Medium back
- Fully contoured seat pad and back rest
- · Priced in Camira Advantage

// NOTE: See page 267 for options

	Seat Dimensions	Back Dimensions	RRP	
TP21B // NO ARMS	D450 W490 H420-530	W410 H410-480	£235.00	•
TP22B // WITH FIXED ARMS	D450 W490 H420-530	W410 H410-480	£276.00	•
TP23B // WITH ADJUSTABLE ARMS	D450 W490 H420-530	W410 H410-480	£300.00	•

Fabric: 100% Man-made Mechanism: PCB



• Refer to trade price list. E&EO. All items are subject to VAT, where applicable.

264

// NOTE: Model Shown is TP13B

TOPAZ LITE MB TASK











TOPAZSS // SEAT SLIDE

TOPAZC // POLISHED BASE

TOPAZSY // SYNCHRO MECHANISM

TOPAZIL // INFLATABLE LUMBAR

TOPAZFA // FOLD AWAY HEIGHT ADJUSTABLE ARMS

RRP

£42.00

£72.00

£60.00

£36.00





- PCB mechanism
- Height adjustable back
- Topaz Lite stands for flexibility, quality & comfort
- · Priced in Camira Advantage

// NOTE: See next page for options

	Seat Dimensions	Back Dimensions	RRP
TPL01B // NO ARMS	D430 W420 H420-530	W420 H450-500	£146.00
TPL02B // WITH FIXED ARMS	D430 W420 H420-530	W420 H450-500	£181.00
TPL03B // WITH ADJUSTABLE ARMS	D430 W420 H420-530	W420 H450-500	£214.00

Fabric: 100% Man-made Mechanism: PCB

FABRIC FINISH



TOPAZ LITE HB TASK













- PCB mechanism
- Height adjustable back
- Topaz Lite stands for flexibility, quality & comfort
- · Priced in Camira Advantage

// NOTE: See next page for options

	Seat Dimensions	Back Dimensions	RRP
TPL24B // NO ARMS	D430 W420 H420-530	W420 H450-500	£158.00
TPL25B // WITH FIXED ARMS	D430 W420 H420-530	W420 H450-500	£194.00
TPL26B // WITH ADJUSTABLE ARMS	D430 W420 H420-530	W420 H450-500	£226.00 •

Fabric: 100% Man-made Mechanism: PCB





FABRIC FINISH

CONCEPT MB





















- Deep cushioned seat and back upholstered in a tough wearing fabric
- Permanent contact back (PCB) ensures user comfort for up to 8 hours
- Backrest angle can be fixed or set to free float with the user

// NOTE: see page 280 for arm options

	Seat Dimensions	Back Dimensions	RRP
CH0803 // CONCEPT MB	D470 W490 H460 - 585	W420 H410	£183.00
Unlimited Fabric Available			

Please call for pricing

Fabric: 100% Man-made









CONCEPT HB







- Deep cushioned seat and back upholstered in a tough wearing fabric
- Permanent contact back (PCB) ensures user comfort for up to 8 hours
- Backrest angle can be fixed or set to free float with the user

// NOTE: see page 280 for arm options

	Seat Dimensions	Back Dimensions	RRP
CH0802 // CONCEPT HB	D460 W490 H460 - 585	W445 H510	£188.00

Unlimited Fabric Available

Please call for pricing

Fabric: 100% Man-made Mechanism: PCB







CONCEPT DELUXE



CONCEPT MAXI



- Deep cushioned seat and back upholstered in a tough wearing fabric
- Asynchro mechanism allows each user to adapt the chair to their needs

// NOTE: see page 280 for arm options

	Seat Dimensions	Back Dimensions	RRP
CH0801 // CONCEPT DELUXE	D460 W490 H460 - 585	W445 H510	£198.00

Unlimited Fabric Available

Please call for pricing

Fabric: 100% Man-made Mechanism: Asynchro







115^{KG}



- Largest of the Concept chairs
- Deep cushioned seat and back upholstered in a tough wearing fabric
- Asynchro mechanism with torsion control allows each user to adapt the chair

// NOTE: see page 280 for arm options

	Seat Dimensions	Back Dimensions	RRP
CH0805 // CONCEPT MAXI	D500 W520 H500 - 630	W500 H600	£254.00

Unlimited Fabric Available

Please call for pricing

Fabric: 100% Man-made Mechanism: Asynchro / torsion / ratchet back FABRIC FINISH





CALYPSO SINGLE LEVER













- Deep cushioned seat and back upholstered in a tough wearing fabric
- · Fixed back with solid steel support bar for maximum strength

// NOTE: see page 280 for arm options

	Seat Dimensions	Back Dimensions	RRP
CH2804PU // CALYPSO SINGLE LEVER	D440 W460 H485 - 615	W450 H490	£141.00
CH2804 // CALYPSO SINGLE LEVER	D440 W460 H485 - 615	W450 H490	£122.00

Unlimited Fabric Available

Please call for pricing

Fabric: 100% Man-made

PU FINISH // FABRIC FINISHES









CALYPSO HB











- Deep cushioned seat and back upholstered in a tough wearing fabric
- Permanent contact back (PCB) ensures user comfort for up to 8 hours
- Backrest angle can be fixed or set to free float with the user

// NOTE: see page 280 for arm options

	Seat Dimensions	Back Dimensions	RRP
CH2800PU // CALYPSO HB	D470 W470 H470 - 600	W450 H500	£146.00
CH2800 // CALYPSO HB	D470 W470 H470 - 600	W450 H500	£134.00

Unlimited Fabric Available

Please call for pricing

Fabric: 100% Man-made Mechanism: PCB





PU FINISH // FABRIC FINISHES











CALYPSO HB DELUXE







- Asynchro mechanism allows independent adjustment of height, back and seat angle
- Backrest angle can be fixed or set to free float with the user

// NOTE: see page 280 for arm options

	Seat Dimensions	Back Dimensions	RRP
CH2801PU // CALYPSO HB DELUXE	D470 W470 H470 - 600	W450 H500	£162.00
CH2801 // CALYPSO HB DELUXE	D470 W470 H470 - 600	W450 H500	£155.00

Unlimited Fabric Available

Please call for pricing

Fabric: 100% Man-made

PU FINISH // FABRIC FINISHES











CALYPSO MESH





• Permanent contact back (PCB) ensures user comfort for up to 8 hours // NOTE: see page 280 for arm options

	Seat Dimensions	Back Dimensions	RRP
CH2803 // CALYPSO MESH	D460 W480 H475 - 590	W420 H540	£222.00

Unlimited Fabric Available

Please call for pricing

Fabric: Mesh / 100% Man-made Mechanism: PCB

FABRIC FINISHES













TYPIST CHAIR











- An entry level typist chair, meeting the needs of economical office applications
- Small and light, allowing easy movement

	Seat Dimensions	Back Dimensions	RRP
CH0712 // TYPIST CHAIR	D445 W460 H480 - 570	W390 H340	£96.00

Fabric: 100% Man-made Mechanism: Fixed

FABRIC FINISH









ZOOM MB







- Deep cushioned seat and back upholstered in a tough wearing fabric
- Zoom Anti Tamper option features solid steel support bar for maximum strength
- · Height adjustable seat

// NOTE: see page 280 for arm options

	Seat Dimensions	Back Dimensions	RRP
CH0709 // ZOOM MB	D450 W460 H485 - 615	W430 H415	£122.00
CH0702 // ZOOM ANTI TAMPER MB	D450 W460 H485 - 615	W430 H415	£142.00

Fabric: 100% Man-made Mechanism: Fixed

FABRIC FINISH





ZOOM HB









- Deep cushioned seat and back upholstered in a tough wearing fabric
- Fixed back mechanism
- Height adjustable seat

// NOTE: see page 280 for arm options

	Seat Dimensions	Back Dimensions	RRP
CH0707 //			
ZOOM HB	D450 W460 H485 - 615	W430 H500	£122.00

FR: Med Fabric: 100% Man-made Mechanism: Fixed

FABRIC FINISHES









ZOOM VISITOR







- Sturdy powder coated black metal base
- Fixed back with solid steel support bar for maximum strength
- Plastic skid feet on base to avoid floor marking

// NOTE: see page 280 for arm options

FR: Med

Fabric: 100% Man-made

	Seat Dimensions	Back Dimensions	RRP
CH0710 //	D 4 4 5 11 4 6 0 11 4 0 0	11/420 11/410	6475.00
ZOOM VISITOR	D445 W460 H480	W430 H410	£175.00

FABRIC FINISH







273















- Seat angle adjustment from sitting to perch
- D-kit footrest as standard
- · Ideal for use with sit stand desking

	Seat Dimensions	Back Dimensions	RRP
CH0510 // LAPIS	D340 W475 H580 - 780	W410 H450	£415.00

FR: Low Fabric: Polyurethane Mechanism: Fixed back

FABRIC FINISH















- · Ideal for use with sit stand desking
- Height adjustable and can be used as a perch chair when at standing height
- Assists with core strengthening and stability

	Seat Dimensions	RRP
CH1257 // SWAY	D330 W330 H640 - 820	£151.00

FR: Med Fabric: 100% Man-made Mechanism: Fixed







FACTORY









- · Versatile chair designed for assembly lines, science labs, factories and workshops
- · Hard wearing, wipe clean, polyurethane seat and back
- · Height adjustable seat

	Seat Dimensions	Back Dimensions	RRP
CH0504 // FACTORY	D440 W470 H465 - 590	W410 H310	£161.00

Fabric: Polyurethane









FACTORY II







- Versatile chair designed for assembly lines, science labs, factories and workshops
- Hard wearing, wipe clean, polyurethane seat and back
- Height adjustable seat and backrest with PCB mechanism

	Seat Dimensions	Back Dimensions	RRP
CH0505 //			
FACTORY II	D430 W465 H445 - 575	W420 H310	£222.00

Fabric: Polyurethane Mechanism: PCB



FACTORY HIGH





- Versatile chair designed for assembly lines, science labs, factories and workshops
- Hard wearing, wipe clean, polyurethane seat and back
- Static or adjustable high rise draughtsman kit increases seat height to a maximum 845 mm

	Seat Dimensions	Back Dimensions	RRP
CH0504 + AC1014 // FACTORY HIGH STATIC	D440 W470 H715 - 830	W410 H310	£242.00
CH0504 + AC1042 // FACTORY HIGH ADJUSTABLE	D440 W470 H595 - 845	W410 H310	£262.00

FR: Low Fabric: Polyurethane Mechanism: Fixed D-kit: Static / adjustable

FINISH вк





277

FACTORY II HIGH







- Versatile chair designed for assembly lines, science labs, factories and workshops
- Hard wearing, wipe clean, polyurethane seat and back with PCB mechanism
- Static or adjustable high rise draughtsman kit increases seat height to a maximum 835 mm

	Seat Dimensions	Back Dimensions	RRP
CH0505 + AC1014 // FACTORY II HIGH STATIC	D430 W465 H705 - 835	W420 H310	£302.00
CH0505 + AC1042 // FACTORY II HIGH ADJUSTABLE	D430 W465 H565 - 820	W420 H310	£322.00

FR: Low Fabric: Polyurethane Mechanism: PCB D-kit: Static / adjustable

FINISH

278

ZOOM MB FIXED D-KIT









CONCEPT MB FIXED D-KIT













- Static high rise draughtsman kit increases seat height to a maximum 870 mm
- Supplied with glides

	Seat Dimensions	Back Dimensions	RRP
CH0709 + AC1014 // ZOOM MB FIXED D-KIT	D445 W460 H730 - 870	W435 H410	£205.00
2001111011112001111	5 1 15 11 100 111 50 010	** 155 ******	

Fabric: 100% Man-made

FABRIC FINISH









ZOOM MB ADJUSTABLE D-KIT







- Adjustable foot-ring
- Supplied with glides

	Seat Dimensions	Back Dimensions	RRP
CH0709 + AC1042 //			
OOM MB ADJUSTABLE D-KIT	D445 W460 H610 - 865	W435 H410	£248.00

Fabric: 100% Man-made Mechanism: Fixed

FABRIC FINISH





- Static high rise draughtsman kit increases seat height to a maximum 835 mm
- · Fixed foot-ring
- Supplied with glides

	Seat Dimensions	Back Dimensions	RRP
CH0803 + AC1014 // CONCEPT MB FIXED D-KIT	D475 W470 H705 - 835	W420 H400	£270.00

Unlimited Fabric Available

Please call for pricing

Fabric: 100% Man-made Mechanism: PCB

FABRIC FINISHES





115^{KG}

CONCEPT MB ADJUSTABLE D-KIT





- Adjustable high rise draughtsman kit increases seat height to a maximum 830 mm
- Adjustable foot-ring
- Supplied with glides

	Seat Dimensions	Back Dimensions	RRP
CH0803 + AC1042 //			
CONCEPT MB ADJUSTABLE D-KIT	D475 W470 H585 - 830	W420 H400	£314.00

Unlimited Fabric Available

Please call for pricing

Fabric: 100% Man-made Mechanism: PCB

FABRIC FINISHES





279

OPERATOR CHAIR ARMS





Descriptio	n

1D ADJUSTABLE ARMS

£52.00

AC1041



AC1046

CALYPSO II & CONCEPT ARMS

Description





Description	RRP
CHROME ADJUSTABLE ARMS	£80.00





Description

1D ADJUSTABLE ARMS

5 COMPONENT GUARANTEE	

RRP		Description	RRP
£58.00	AC1082	FOLDING ARMS	£73.00

AC1040

ACCESSORIES

5 STAR BASES





	Description	RRP		Description	RRP
AC1024	CHROME BASE	£73.00	AC1068	POLISHED ALUMINIUM BASE	£90.00

TECHNICAL



HI-RISE ADJUSTABLE KIT



STATIC KIT

1	AL	
-	4	

RRP £81.00

// FACTORY CHAIRS

Your comfort and safety is our primary concern. We advise never to use the Factory range D-kits on any chair with a tilting seat, or to use anything other than the glides provided. Castors are not recommended with any draughtsman kit.

CASTORS / GLIDES

AC1042







ANTI-STATIC CASTORS

£44.00

281

	Description	RRP		Description	RRP
AC1030	11mm ONION GLIDES	£25.00	AC1031	11mm FLAT GLIDES	£25.00

AC1014

£101.00



AC1050





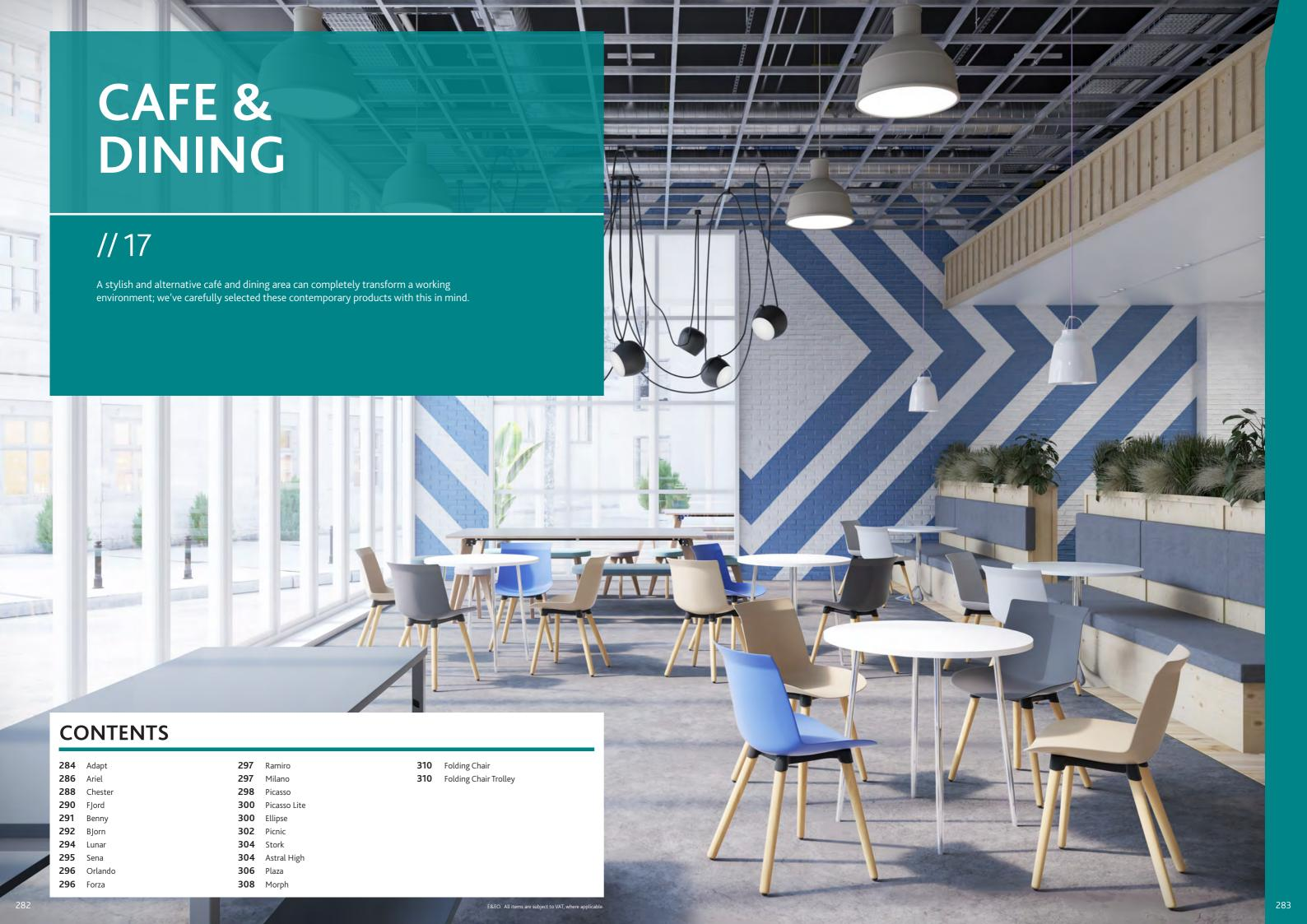


	Description	RRP		Description	RRP		
AC1047	BRAKE LOADED CASTORS	£58.00	AC1048	BRAKE UNLOADED CASTORS	£40.00	-	AC10!

RRP		Description	RRP		Description	RRP
£58.00	AC1048	BRAKE UNLOADED CASTORS	£40.00	AC1058	CHROME CASTORS	£52.00



	Description	RRP
AC1051	SOFT TYRE CASTORS	£41.00



ADAPT SIDE CHAIR











- A colourful, modern chair with a chrome 4 leg base
- Easy clean, durable plastic seat
- Stacks 4 high

	Seat Dimensions	Back Dimensions	RRP
CH2101 // ADAPT SIDE CHAIR	D400 W415 H470	W385 H370	£134.00

FR: Low Material: Polypropylene Storage: Stacks 4

FINISHES





115^{KG}



ADAPT SKID

284





- A colourful, modern chair with a skid base
- Easy clean, durable plastic seat
- Stacks 4 high

	Seat Dimensions	Back Dimensions	RRP
CH2102 // ADAPT SKID	D400 W415 H470	W385 H370	£134.00

Material: Polypropylene Storage: Stacks 4

FINISHES







ADAPT HIGH CHAIR





- A colourful, modern high chair with chrome legs
- Easy clean, durable plastic seat
- Stacks 3 high

	Seat Dimensions	Back Dimensions	RRP
CH2103 // ADAPT HIGH CHAIR	D400 W415 H775	W385 H370	£188.00

Material: Polypropylene Storage: Stacks 3

FINISHES











ARIEL II CHROME LEG



ARIEL II SPIDER BASE









- Easy clean seat and chrome 4 leg base
- · Revised seat shell to aid posture and comfort
- Stacks 4 high

Seat Dimensions Back Dimension	ns RRP
CH2507 // CHROME 4-LEG D370 W380 H440 W430 H470	£150.00

Material: Polypropylene Storage: Stacks 4

FINISHES









ARIEL II WOODEN LEG



- Easy clean seat and round wooden 4 leg base
- Revised seat shell to aid posture and comfort

	Seat Dimensions	Back Dimensions	RRP
CH2508 // WOODEN LEG	D370 W380 H440	W430 H470	£160.00

FR: Low Material: Polypropylene

FINISHES









- Easy clean seat and white spider base with castors
- · Revised seat shell to aid posture and comfort

	Seat Dimensions	Back Dimensions	RRP
CH2509 // SPIDER BASE	D370 W380 H430 - 490	W430 H470	£160.00

Material: Polypropylene Mechanism: Fixed

FINISHES







ARIEL II WIRE BASE





- Easy clean seat and round wooden 4 leg base with black wire detailing
- Revised seat shell to aid posture and comfort

FR: Low

Material: Polypropylene

	Seat Dimensions	Back Dimensions	RRP
CH2510 //			
WIRE BASE	D370 W380 H440	W430 H470	£160.00

FINISHES





287

// NOTE: Shade matching of wooden leg cannot be guaranteed // NOTE: Shade matching of wooden leg cannot be guaranteed 286 E&EO. All items are subject to VAT, where applicable.

CHESTER WOODEN LEG















- Easy clean seat
- Round wooden 4 leg base

	Seat Dimensions	Back Dimensions	RRP
CH2511 // WOODEN LEG	D410 W470 H420	W430 H380	£95.00

FR: Low Material: Polypropylene

FINISHES





115^{KG}





CHESTER WIRE BASE













CHESTER SPIDER BASE





- Easy clean seat
- Chrome spider base with castors

	Seat Dimensions	Back Dimensions	RRP
CH2513 // SPIDER BASE	D410 W470 H460 - 520	W/420 11200	£105.00
SPIDER DASE	D410 W470 H460 - 320	W43U H36U	£ 105.00

FR: Low Material: Polypropylene Mechanism: Fixed

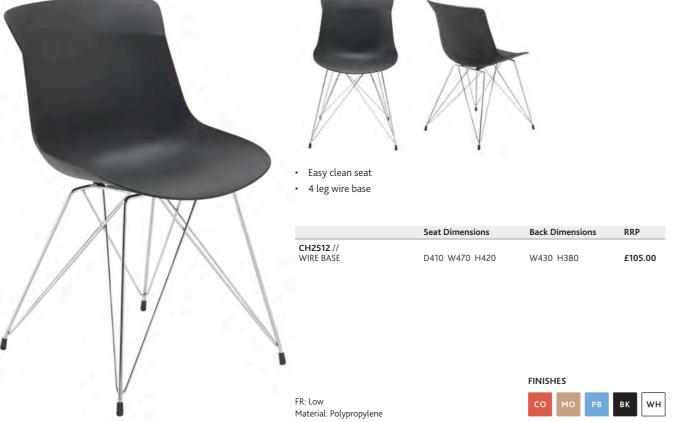
FINISHES











FJORD 4-LEG













- · One piece polypropylene shell
- Upholstered seat pad option, priced in Camira Advantage
- Ideal for dining and meeting areas
- Black (BK) or silver (P) frame as standard with chrome (C) frame available at an extra cost. Call for details

	Seat Dimensions	Back Dimensions	RRP	
FJO20 // 4-LEG	D520 W450 H450	W400 H390	£152.00	•
FJO30 // 4-LEG UPHOLSTERED	D520 W450 H450	W400 H380	£186.00	•

SHELL FINISH // METAL FRAME FINISH // SEAT PAD FINISH















FJORD WOODEN 4-LEG



- One piece polypropylene shell
- Upholstered seat pad option, priced in Camira Advantage
- · Ideal for dining and meeting areas
- Frame available in walnut (WL), oak (OA) or black (BK) wood

	Seat Dimensions	Back Dimensions	RRP
FJO21 // WOODEN 4-LEG	D520 W450 H450	W400 H390	£272.00 •
FJO31 // WOODEN 4-LEG UPHOLSTERED	D520 W450 H450	W400 H380	£305.00 •

SHELL FINISH // WOODEN FRAME FINISH // SEAT PAD FINISH



















BENNY TABLE









- The top can be specified in walnut (WL) , maple (MP) or white (WH)
- Available in a chrome round base or a polished aluminium 4 star base

	Dimension	RRP	
BN2 // POLISHED ALUMINIUM 4 STAR BASE	D800 W800 H730	£354.00	•
BN12 // CHROME ROUND BASE	D800 W800 H730	£432.00	•

FINISHES







// NOTE: Model Bistro Meeting Table BN2/WH/C shown

BENNY HIGH TABLE



- The top can be specified in walnut (WL) , maple (MP) or white (WH)
- Available in a chrome round base or a polished aluminium 4 star base

	Dimension	RRP	
BN5 // POLISHED ALUMINIUM 4 STAR BASE	D600 W600 H1050	£377.00	•
BN15 // CHROME ROUND BASE	D600 W600 H1050	£407.00	•

FINISHES







291

// NOTE: Model Meeting Table BN15/WH/C shown • Refer to trade price list. E&EO. All items are subject to VAT, where applicable















- Brings a fresh look to your dining or breakout areas
- Extremely comfortable ribbed upholstered seat and back shell or one piece

	Seat Dimensions	Back Dimensions	RRP	
BJN21 // UPHOLSTERED SEAT 4-LEG CHAIR	D510 W460 H450	W380 H450	£155.00	•
BJN11 // Wooden Seat 4-leg Chair	D510 W460 H450	W380 H430	£170.00	•

FABRIC FINISHES // WOODEN FINISHES

















BJÖRN SLED





- Brings a fresh look to your dining or breakout areas
- Extremely comfortable ribbed upholstered seat and back shell or one piece

	Seat Dimensions	Back Dimensions	RRP	
BJN22 // UPHOLSTERED SEAT SLED BASE CHAIR	D510 W460 H450	W380 H450	£155.00	•
BJN12 // WOODEN SEAT SLED BASE CHAIR	D510 W460 H450	W380 H430	£170.00	•

FABRIC FINISHES // WOODEN FINISHES











BJÖRN WOODEN 4-LEG





- Brings a fresh look to your dining or breakout areas
- · Wooden beech frame and legs
- Extremely comfortable ribbed upholstered seat and back shell or one piece

	Seat Dimensions	Back Dimensions	RRP	
BJN23 // UPHOLSTERED SEAT 4-LEG CHAIR	D510 W460 H450	W380 H450	£263.00	•
BJN13 //	D510 W/460 H450	///380 H//30	£278 00	

FABRIC FINISHES // WOODEN FINISHES









BJÖRN STOOL











- Brings a fresh look to your dining or breakout areas
- Wooden beech frame and legs or chrome frame
- Extremely comfortable ribbed upholstered seat & back shell

	Seat Dimensions	Back Dimensions	RRP	
BJN52 // 4-LEG CHROME STOOL	D490 W490 H770	W360 H130	£211.00	•
BJN64 // 4-LEG WOODEN STOOL	D490 W490 H770	W360 H150	£361.00	•

FABRIC FINISHES // WOODEN FINISHES























- · Chic retro look and soft lines combine with comfort
- Chair frame colours available in oak, raw or walnut
- Strong and durable
- Veneer seat

	Seat Dimensions	Overall Dimensions	RRP	
HUDOAKVEN // OAK DINING CHAIR	D500 W450 H440	W450 H810	£270.00	•
HUDRAWVEN // RAW DINING CHAIR	D500 W450 H440	W450 H810	£270.00	•
HUDWALVEN // WALNUT DINING CHAIR	D500 W450 H440	W450 H810	£270.00	•

FINISHES









LUNAR UPHOLSTERED DINING CHAIR





- · Chic retro look and soft lines combine with comfort
- Chair frame colours available in oak, raw or walnut
- Strong and durable
- Seren faux leather cream seat

	Seat Dimensions	Overall Dimensions	RRP
HUDOAKFBS // OAK DINING CHAIR	D500 W450 H440	W450 H810	£302.00 •
HUDRAWRFU // RAW DINING CHAIR	D500 W450 H440	W450 H810	£302.00 •
HUDWALFBS // WALNUT DINING CHAIR	D500 W450 H440	W450 H810	£302.00 •

FINISHES







SENA SIDE CHAIR



- Sena dining chair with Wenge wood frame
- At home in both traditional and contemporary environments alike
- Comfortable and practical faux leather seat and back available in dark chestnut, pewter or cream
- Strong and durable

	Seat Dimensions	Overall Dimensions	KKP	
SEN //				
DINING SIDE CHAIR	D430 W430 H490	W430 H835	£198.00	

FINISHES







SENA ARMCHAIR



- Sena armchair with Wenge wood frame
- At home in both traditional and contemporary environments alike
- Comfortable and practical faux leather seat and back available in dark chestnut, pewter or cream
- Strong and durable

	Seat Dimensions	Overall Dimensions	KKP	
SENAC //				
DINING ARM CHAIR	D430 W430 H490	W545 H835	£271.00	•







295

• Refer to trade price list. E&EO. All items are subject to VAT, where applicable.

ORLANDO













- Made from top grade cast iron
- Adjustable feet
- · Column in either a high quality chrome plating or a powder coated finish

	Dimensions	RRP
ZORLDRB7 // DINING - ROUND TOP, BLACK COLUMN	D700 W700 H755	£210.00
ZORLDRC7 // DINING - ROUND TOP, CHROME COLUMN	D700 W700 H755	£222.00
ZORLDSB77 // DINING - SQUARE TOP, BLACK COLUMN	D700 W700 H755	£177.00
ZORLDSC77 // DINING - SQUARE TOP, CHROME COLUMN	D700 W700 H755	£188.00
ZORLPRB7 // POSEUR - ROUND TOP, BLACK COLUMN	D700 W700 H1075	£213.00
ZORLPRC7 // POSEUR - ROUND TOP, CHROME COLUMN	D700 W700 H1075	£229.00

TOP FINISHES // LEG FINISHES









// NOTE: MODEL SHOWN IS ZORLDSB77

FORZA



- Affordable and simple base in a slimline design
- Made from high grade cast iron with a powder coated finish

	Dimensions	RRP
ZFORDRB7 // DINING - ROUND BASE & TOP, BLACK COLUMN	D700 W700 H755	£256.00
ZFORDSB77 // DINING - SQUARE BASE & TOP, BLACK COLUMN	D700 W700 H755	£222.00
ZFORPRB7 // POSEUR - ROUND BASE & TOP, BLACK COLUMN	D700 W700 H1075	£268.00

TOP FINISHES // LEG FINISH







RAMIRO









- Solid cast iron base
- · Stylish trumpet table base finished in chrome plating
- Adjustable feet

	Difficusions		KKF
ZRAMDR7 // DINING - ROUND TOP & BASE, CHROME COLUMN	D700 W700	H755	£312.00
DINING - ROUND FOR & BASE, CHROME COLUMN	D/00 W/00	TI 33	£312.00

TOP FINISHES // LEG FINISHES









MILANO FLIP TOP

// NOTE: MODEL SHOWN IS ZRAMDR7





- Simple lever unlocks and folds the upper section
- Can be nested together
- Adjustable feet
- · Weather resistant anodised aluminium

	Dimensions	RRP	
AFTD1 // DINING - SQUARE TOP	D700 W700 H730	£324.00	•
AFTP1 // POSEUR - ROUND TOP	D700 W700 H1050	£371.00	•

TOP FINISHES // LEG FINISHES



297

// NOTE: Model Shown is ZFORDSB77 // NOTE: Model Shown is AFTD1 296

PICASSO CONTRACT



PICASSO CONTRACT











- Welded chrome frame
- Stackable up to 4 high
- Plastic capped feet
- Suitable for cafe and canteens

	Seat Dimensions	Back Dimensions	RRP
CH0672BE // BEECH	D390 W450 H470	W435 H400	£122.00

Material: Wood veneer Storage: Stacks 4

FINISH





PICASSO CONTRACT







- · Welded chrome frame
- Stackable up to 4 high
- Plastic capped feet
- Suitable for cafe and canteens

	Seat Dimensions	Back Dimensions	RRP
CH0672WA // WALNUT	D390 W450 H470	W435 H400	£122.00

Material: Wood veneer Storage: Stacks 4

FINISH





- Welded chrome frame
- Stackable up to 4 high
- Plastic capped feet
- Suitable for cafe and canteens

	Seat Dimensions	Back Dimensions	RRP
CH0672WH // WHITE	D390 W450 H470	W435 H400	£122.00

Material: High gloss lacquer Storage: Stacks 4

FINISH

wн



PICASSO LITE









ELLIPSE TRUMPET











- Distinctive stacking chair with a contemporary look
- Polished veneer seat and back
- Chrome frame with plastic feet

	Seat Dimensions	Back Dimensions	RRP
CH0514 // PICASSO LITE	D380 W440 H480	W435 H420	£90.00

FR: Low Material: Wood veneer Storage: Stacks 4

FINISHES





ELLIPSE 4-LEG





- Plastic capped feet for stability
- Durable and easy-clean top
- Chrome legs

Dimensions	RRP
D800 W800 H740	£276.00

FINISHES

Material: Wood veneer / white in high gloss lacquer







- Heavy flared base for stability
- Durable and easy-clean top
- Chrome trumpet base

Dimensions	KKP
D800 W800 H740	£286.00

FINISHES


Material: Wood veneer / white in high gloss lacquer







301



300 E&EO. All items are subject to VAT, where applicable.

PICNIC

BENCH

PCB1435 (FITS 1600 LOW TABLE)

PCB1635 (FITS 1800 LOW TABLE)
PCB1835 (FITS 2000 LOW TABLE)













410 **£429.00**

1800 350 410 **£462.00**

	Dimensions			RRP
	W	D	Н	
PCTL1680	1600	800	740	£592.00
PCTL1880	1800	800	740	£603.00
PCTL2000	2000	800	740	£691.00



- 25mm top thickness
- Heavy duty frame (KD)
- 2 height options available



	Dimensions			RRP
	W	D	Н	
PCTH1680	1600	800	1100	£647.00
PCTH1880	1800	800	1100	£658.00
PCTH2000	2000	800	1100	£734.00

TOP FINISHES // FRAME FINISHES











STORK















- Sculpted seat and back with wood veneer finish or high gloss lacquer
- · Height adjustable seat
- Chrome trumpet base

	Seat Dimensions	Back Dimensions	RRP
CH0670 // HIGH CHAIR	D390 W405 H580 - 805	W405 H245	£243.00

FR: Low Material: Wood veneer / white is high gloss lacquer Mechanism: Fixed / gas height adjustable

FINISHES





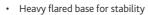


ASTRAL HIGH TABLE









- Durable and easy-clean top
- Chrome trumpet base

	Dimensions	RRP
CH0677 // HIGH TABLE	D600 W600 H1045	£286.00

FR: Low Material: Wood veneer / white in high gloss lacquer









PLAZA WICKER



115^{KC} WEIGHT TOLERANCI



5^H HOURS USAGE

PLAZA TABLE



- Available in blue or natural finish
- Stylish open construction for comfort on sunny days
- Polished aluminium frame with wicker seat
- Sturdy and durable, for indoor or outdoor use

// NOTE: Not suitable for outdoor storage

	Seat Dimensions	Back Dimensions	RRP
CH0660 // PLAZA WICKER	D410 W435 H430	W340 H390	£95.00

FR: Low Material: Polypropylene / aluminium Storage: Stacks 8 Arms: Fixed

FINISHES











PLAZA ARMCHAIR



- Stylish open construction for comfort on sunny days
- · Polished aluminium frame
- Sturdy and durable, for indoor or outdoor use

// NOTE: Not suitable for outdoor storage

	Seat Dimensions	Back Dimensions	RRP
CH0653 // ARMCHAIR	D400 W435 H440	W340 H390	£77.00

FR: Low Material: Aluminium Storage: Stacks 8 Arms: Fixed



- Stylish round aluminium table to complement our range of chairs
- Polished aluminium top and base
- Sturdy and durable, for indoor or outdoor use

// NOTE: Not suitable for outdoor storage

	Dimensions	RRP
CH0651 //		
TABLE	D600 W600 H700	£122.00

FR: Low Material: Aluminium



MORPH FOLDING CHAIR







- Durable off-white folding chair with moulded handle and plastic feet
- · Sturdy dark grey metal legs and frame
- Wipe-clean surfaces and hinged folding mechanism

	Seat Dimensions	Back Dimensions	RRP
OF0410WH // FOLDING CHAIR	D380 W480 H465	W430 H310	£63.00

Material: Polypropylene Storage: Folding

FINISH

25^{KG}
WEIGHT
TOLERANCE

MORPH RECTANGULAR FOLDING TABLE



•		
	Dimensions	RRP
OF0403WH // 1210 TABLE	D600 W1210 H750	£122.00
OF0402WH // 1510 TABLE	D760 W1510 H750	£144.00
OF0401WH // 1830 TABLE	D760 W1830 H750	£167.00

- Rectangular folding table with an off-white plastic top
- Sturdy dark grey metal legs and frame
- Wipe-clean top with rounded edges

Material: Polypropylene Storage: Folding

FINISH



MORPH CIRCULAR FOLDING TABLE



- Circular folding table with an off-white plastic top
- Sturdy dark grey metal legs and frame
- Wipe-clean top with rounded edges

FR: Low Material: Polypropylene Storage: Folding

FINISH

















- Available in blue or charcoal finish
- Folds flat for neat and easy storage
- Comfortable contoured seat and back

	Seat Dimensions	Back Dimensions
TCFAFCLK // FOLDING CHAIR	D395 W395 H440	W440 H460







FOLDING CHAIR TROLLEY



- Easy to control with two swivel and two fixed castors
- Simple assembly

FR: Low Material: Polypropylene

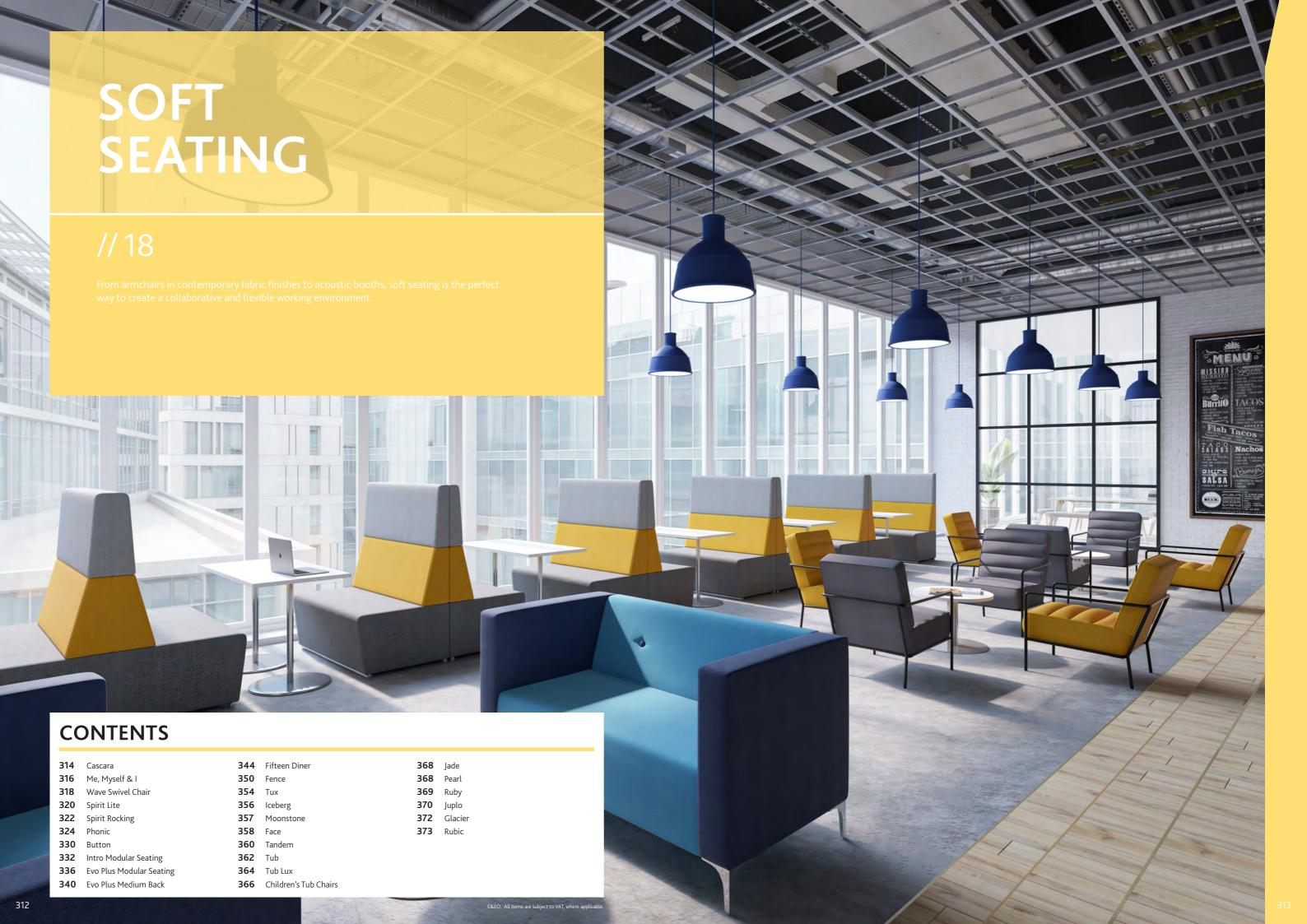
	Dimensions
TC40T // 40 CAPACITY TROLLEY	D540 W1120 H1000
TC70T // 70 CAPACITY TROLLEY	D1750 W790 H1100
TC140T // 140 CAPACITY TROLLEY	D1750 W790 H2250















CASCARA HB WOOD



	Seat Dimensions	Back Dimensions	RRP
CASHBSWWA/L // SWIVEL CHAIR	D730 W730 H1055	W630 H630	£1314.00 •
CASHBWLWA/WA/L // 4-LEG	D600 W630 H1020	W630 H580	£1339.00 •



- Beech leg as standard
- Other wooden leg options available, walnut stain, wenge stain and painted white legs. Please call for details

	Unlimited Fabric Available
	Please call for pricing
•	

LEATHER FINISH // FABRIC FINISH







CASCARA HB FABRIC

FR: Subject to selected fabric

FR: Subject to selected fabric Fabric: Leather / 100% Man-made

Fabric: Leather / 100% Man-made



	Seat Dimensions	Back Dimensions	RRP	
CASHBSWFU // SWIVEL	D730 W730 H1055	W630 H630	£921.00	•
CASHBWLFU/WA // 4-LEG	D600 W630 H1020	W630 H580	£945.00	•



- Beech leg as standard
- Other wooden leg options available, walnut stain, wenge stain and painted white legs. Please call for details

Unlimited Fabric Available
Please call for pricing







FOOT STOOL



	Overall Dimensions	RRP	1
CASFSCHWA/L // WOODEN CHROME BASE, LEATHER	D475 W630 H570	£727.00	•
CASFSWLWA/L // WOODEN 4-LEG BEECH BASE, LEATHER	D580 W630 H540	£751.00	•
CASFSCHFU // FABRIC CHROME BASE	D475 W630 H570	£536.00	•
CASFSWLWA/WA // WOODEN 4-LEG BASE, FABRIC	D580 W630 H540	£593.00	•

FR: Subject to selected fabric Fabric: Leather / 100% Man-made







- Beech leg as standard
- Other wooden leg options available, walnut stain, wenge stain and painted white legs. Please call for details

	Unlimited Fabric Available
	Please call for pricing
•	
•	
•	

LEATHER FINISH // FABRIC FINISH









LEATHER FINISH // FABRIC FINISH

ME, MYSELF & I







- Leg finishes walnut stain, beech stain, light oak stain and maple stain
- Two tone upholstery available as an optional extra. Please call for details

LOW BACK UPHOLSTERED CHAIR

	Dimensions	RRP	
MMI-01 // WOODEN 4-LEG BASE	D700 W780 H750	£379.00	•

• Leg finishes walnut stain, beech stain, light oak stain and maple stain • Two tone upholstery available as an optional extra. Please call for details



FABRIC FINISH

FR: Subject to selected fabric Fabric: 100% Man-made





MEDIUM BACK UPHOLSTERED CHAIR

	Dimensions	RRP	
MMI-02 // WOODEN 4-LEG BASE	D700 W780 H850	£569.00	•

FR: Subject to selected fabric Fabric: 100% Man-made





NOTE: Shown in two tone upholstery which is an extra 10%, with light oak frame

• Leg finishes walnut stain, beech stain, light oak stain and maple stain • Two tone upholstery available as an optional extra. Please call for details

	Dimensions	RRP	
MMI-03 // WOODEN 4-LEG BASE	D700 W780 H950	£592.00	•

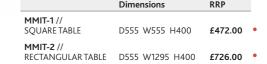
FR: Subject to selected fabric Fabric: 100% Man-made



FABRIC FINISH

- Tops available in white, light oak and walnut
 - Leg finishes walnut stain, beech stain, light oak stain and maple stain













HIGH BACK UPHOLSTERED CHAIR

• Refer to trade price list. E&EO. All items are subject to VAT, where applicable

WAVE SWIVEL CHAIR







- Upholstered tub chair
- Priced in Camira Advantage fabric. For other fabrics, please call our sales team

POLISHED ALUMINIUM 4 STAR BASE

	Dimensions	RRP	
WA-1C // SWIVEL CHAIR	D740 W750 H960	£927.00	•

FR: Subject to selected fabric Fabric: 100% Man-made







- Upholstered tub chair
- Leg finishes available in walnut stain or oak stain
- Priced in Camira Advantage fabric. For other fabrics, please call our sales team

WOODEN 4 STAR BASE

	Dimensions	RRP
WA-1W //		
SWIVEL CHAIR	D740 W750 H960	£1009.00 •

FR: Subject to selected fabric Fabric: 100% Man-made



E&EO. All items are subject to VAT, where applicable



SPIRIT LITE

SWIVEL BASE CHAIR

FR: Subject to selected fabric

Fabric: 100% Man-made







• Priced in Camira Advantage. For other fabrics, please call our sales team

Overall Dimensions RRP



• Priced in Camira Advantage. For other fabrics, please call our sales team

WIRE BASE CHAIR



FABRIC FINISH



FR: Subject to selected fabric Fabric: 100% Man-made





• Priced in Camira Advantage. For other fabrics, please call our sales team

• Priced in Camira Advantage. For other fabrics, please call our sales team

Overall Dimensions RRP

WIRE BASE CHAIR WITH HEADREST

SWIVEL BASE CHAIR WITH HEADREST

	Overall Dimensions	RRP	
STL1C-HR // 4 STAR SWIVEL BASE	D680 W570 H940	£554.00	•

FR: Subject to selected fabric Fabric: 100% Man-made

320



STL2C-HR //
CHROME WIRE BASE D680 W570 H940 £511.00 • FABRIC FINISH

FR: Subject to selected fabric Fabric: 100% Man-made





• Priced in Camira Advantage. For other fabrics, please call our sales team

• Priced in Camira Advantage. For other fabrics, please call our sales team

CHROME PEDESTAL BASE CHAIR

	Overall Dimensions	RRP
STL3C // PEDESTAL SWIVEL BASE	D680 W570 H810	£542.00

FR: Subject to selected fabric Fabric: 100% Man-made

FR: Subject to selected fabric

Fabric: 100% Man-made



4-LEG STOOL

	Overall Dimensions	RRP	
STS1C // 4-LEG STOOL	D490 W490 H1080	£429.00	•

FR: Subject to selected fabric Fabric: 100% Man-made





• Priced in Camira Advantage. For other fabrics, please call our sales team

CHROME PEDESTAL BASE CHAIR WITH HEADREST

	Overall Dimensions	RRP		
STL3C-HR // PEDESTAL SWIVEL BASE	D680 W570 H940	£612.00	•	
				FABRIC FINISI



SPIRIT ROCKING







- Other wooden leg finishes available, call for details
- Two tone upholstery available as an optional extra, call for details
- Priced in Camira Advantage fabric. For other fabrics, please call our sales team

SPIRIT ROCKING CHAIR

	Dimensions	RRP	
STLR1B // BLACK WIRE BASE	D770 W610 H790	£596.00	•
STLR1P // SILVER WIRE BASE	D770 W610 H790	POA	•
STLR1C // CHROME WIRE BASE	D770 W610 H790	POA	•

FABRIC FINISH

FR: Subject to selected fabric Fabric: 100% Man-made





NOTE: Shown with chrome base

322

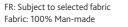
- Other wooden leg finishes available, call for details
- Two tone upholstery available as an optional extra, call for details
- Priced in Camira Advantage fabric. For other fabrics, please call our sales team

SPIRIT ROCKING ARMCHAIR

	Dimensions	RRP	
STR1B // BLACK WIRE BASE	D770 W680 H820	£703.00	•
STR1P // SILVER WIRE BASE	D770 W680 H820	POA	•
STR1C // CHROME WIRE BASE	D770 W680 H820	POA	•

FR: Subject to selected fabric









- · Other wooden leg finishes available, call for details
- Two tone upholstery available as an optional extra, call for details
- Priced in Camira Advantage fabric. For other fabrics, please call our sales team

SPIRIT ROCKING CHAIR WITH HEADREST

	Dimensions	RRP	
STLR1B-HR // BLACK WIRE BASE	D770 W610 H920	£663.00	•
STLR1P-HR // SILVER WIRE BASE	D770 W610 H920	POA	•
STLR1C-HR // CHROME WIRE BASE	D770 W610 H920	POA	•

FR: Subject to selected fabric Fabric: 100% Man-made

FABRIC FINISH

• Glass top with chrome wire base



SPIRIT FROSTED GLASS TOP TABLE

	Dimensions	RRP
ST10C // FROSTED TOP	D680 W680 H420	£365.00 •





• Black frame available on request



SPIRIT WOODEN TOP TABLE

	Dimensions	RRP
ST11C //		
WOODENTOR	DE8U ME8U H13U	£275 00



PHONIC HIGH & PHONIC LOW













PHONIC HIGH ARMCHAIR



- An armchair with solid high arms and back to provide privacy and noise reduction while working
- · Optional power module ensures you can keep working
- · Stylish chrome feet
- Priced in Camira Advantage fabric. For other fabrics, please call our sales team

	Seat Dimensions	Back Dimensions	RRP
OF3901 //			
ARMCHAIR	D550 W550 H450	W550 H850	£1313.00

Unlimited Fabric Available

Please call for pricing

FR: Subject to fabric selected Material: 100% Man-made

FR: Subject to fabric selected Material: 100% Man-made









FABRIC FINISH



PHONIC HIGH 2 SEATER



- A 2 seater sofa with solid high arms and back to provide privacy and noise reduction while working
- · Optional power module ensures you can keep working
- · Stylish chrome feet
- Priced in Camira Advantage fabric. For other fabrics, please call our sales team

	Seat Dimensions	Back Dimensions	RRP
OF3902 //	DEE0 114400 11450	11/4400 11050	
2 SEATER	D550 W1100 H450	W1100 H850	£1366.00

Unlimited Fabric Available Please call for pricing

FABRIC FINISH



PHONIC HIGH 3 SEATER













•	A 3 seater sofa with solid high arms and
	back to provide privacy and noise reduction
	while working

- Optional power module ensures you can keep working
- Stylish chrome feet
- Priced in Camira Advantage fabric. For other fabrics, please call our sales team

	Seat Dimensions	Back Dimensions	RRP
OF3903 //			
3 SEATER	D550 W1650 H490	W1650 H850	£1534.00

Unlimited Fabric Available

Please call for pricing

FR: Subject to fabric selected Material: 100% Man-made





INFILL PANEL & TABLE









- A single leg table for use with the Phonic infill panel
- Supplied with all fittings needed
- Priced in Camira Advantage fabric. For other fabrics, please call our sales team

	Dimensions	RRP
OF3903FUI // INFILL PANEL	W1000 H1275	£549.00
OF0903TAB // TABLE	D910 - 400 W1400 H1275	£298.00

FR: Subject to fabric selected (infill panel only)

Unlimited Fabric Available

Please call for pricing

FABRIC FINISH

STOCKED TOP FINISH // MTO TOP FINISH // FRAME FINISH

















PHONIC LOW ARMCHAIR









- · An armchair with solid arms and back to provide privacy and noise reduction while working
- · Optional power module ensures you can keep working
- Stylish chrome feet
- Priced in Camira Advantage fabric. For other fabrics, please call our sales team

FABRIC FINISH

	Seat Dimensions	Back Dimensions	RRP
OF3900 //			
ARMCHAIR	D550 W550 H450	W550 H490	£1095.00

Unlimited Fabric Available	
Please call for pricing	

FR: Subject to fabric selected

Material: 100% Man-made

FR: Subject to fabric selected

Material: 100% Man-made





- A 2 seater sofa with solid arms and back to provide privacy and noise reduction while working
- · Optional power module ensures you can keep working
- Stylish chrome feet
- Priced in Camira Advantage fabric. For other fabrics, please call our sales team

	Seat Dimensions	Back Dimensions	RRP
OF3904 //			
2 SEATER	D550 W1100 H450	W1100 H490	£1204.00

Unlimited Fabric Available	
Please call for pricing	

FABRIC FINISH



PHONIC LOW 3 SEATER



ı	•	A 3 seater sofa with solid arms and back
		to provide privacy and noise reduction
		while working

- Optional power module ensures you can keep working
- Stylish chrome feet
- Priced in Camira Advantage fabric. For other fabrics, please call our sales team

	Seat Dimensions	Back Dimensions	RRP
OF3905 //			
3 SFATER	D550 W1650 H450	W1650 H490	£1425.00

Unlimited Fabric Available

Please call for pricing

FR: Subject to fabric selected Material: 100% Man-made



POWER MODULE



		RRP
PM2BK // POWER MODULE	(power cable sold seperately)	£183.00
PMCB3M // 3M POWER CABLE		£30.00

- Circular power port to fit the Phonic or Button range of meeting pods
- Featuring one UK plug socket and two USB sockets
- Power module enables flexible working anywhere
- Supplied with all fixings needed
- Priced in Camira Advantage fabric. For other fabrics, please call our sales team

charge, 500mm lead, 3m length

Power module cable: 1 x UK socket, 2 x smart

FINISH

E&EO. All items are subject to VAT, where applicable.

BUTTON ARMCHAIR











331



- A chunky armchair with optional built-in power modules
- Coloured button upholstery detailing and silver feet complete the look
- Priced in Camira Advantage fabric. For other fabrics, please call our sales team

	Seat Dimensions	Back Dimensions	RRP
OF1701 //			
ARMCHAIR	D530 W600 H430	W600 H340	£850.00

Unlimited Fabric Available	
Please call for pricing	

FABRIC FINISH



FR: Subject to fabric selected Material: 100% Man-made

















- A chunky 2 seater sofa with optional built-in power modules
- Coloured button upholstery detailing and silver feet complete the look
- Priced in Camira Advantage fabric. For other fabrics, please call our sales team

	Seat Dimensions	Back Dimensions	RRP
OF1702 //			
2 SEATER	D530 W1200 H430	W1200 H340	£1095.00

Unlimited Fabric Available	
Please call for pricing	

FABRIC FINISH



BUTTON 3 SEATER



	Seat Dimensions	Back Dimensions	RRP
OF1703 //			
3 SEATER	D530 W1800 H430	W/1800 H340	f1313 00

Unlimited Fabric Available

Please call for pricing

FR: Subject to fabric selected Material: 100% Man-made





FR: Subject to fabric selected Material: 100% Man-made

E&EO. All items are subject to VAT, where applicable.

INTRO MODULAR SEATING




INTRO MODULAR SEATING











SIN	IGL	EE	BEI	NC	Н

	RRP	
INT300	£287.00	•
H430 W770 D770		

DOUBLE BENCH

H430 W1200 D770

RRP INT304 £412.00 •

	TREBLE BENCH	
		RRP
•	INT320	£500.00
	11430 W/1E30 D770	







SINGLE CHAIR

	RRP
INT301	£401.00
H770 W770 D770	

DOUBLE CHAIR

		RRP
INT321	LEFT HAND	£534.00
INT322	RIGHT HAND	£534.00

H770 W1220 D770

DOUBLE CHAIR FULL BACK

			RRP
.00	•	INT305	£599.00
.00	•	H770 W1220 D770	







DOUBLE CHAIR CORNER ARM

H770 W1520 D770

334

		RRP	
INT323	LEFT HAND	£676.00	•
INT324	RIGHT HAND	£676.00	•

SINGLE CHAIR CORNER ARM

			RRP		
•	INT302	LEFT HAND	£502.00	•	INT
•	INT303	RIGHT HAND	£502.00	•	INT
	H770 W770 D770				H77

DOUBLE CHAIR FULL BACK CORNER

		DOODLE CHAIR FOLL BACK CORNER						
				RRP				
)	•	INT306	LEFT HAND	£713.00	•			
)	•	INT307	RIGHT HAND	£713.00	•			
		H770 W1520 D770						







45° LINK - NO LEG

H430 W570 D770

INT308

INK - NO LEG		90° LINK - WITH LEG
	RRP	

£305.00

	RRP		
INT309	£375.00	•	ī
H430 W770 D770			ŀ

90° END - CENTRAL LEG / END LEG

RP			RRP	
375.00	•	INT310	£421.00	
		H430 W770 H770		





		RRP	
INT/LINK	LINKING KIT	£23.00	•
	Consists of: 2 x Linking plates 8 x M6x25 screws		

- Sled base with felt pads
- Satin silver base finish is standard
- Chrome finish and two tone upholstery are also available at an extra cost. Please call for details

FREE STANDING ARM

FREE STANDING ARM WITH POWER

		RRP				RRP	
NT330	NYLON GLIDES	£338.00	•	INT331	NYLON GLIDES	£723.00	•
H570 W270 D770				H570 W270 D770			




335





NOTE: Shown in two tone upholstery which is 10% extra • Refer to trade price list. E&EO. All items are subject to VAT, where applicable.

EVO PLUS MODULAR SEATING



EVO PLUS MODULAR SEATING











ONE SEATER				TWO SEATER		
		RRP			RRP	
EVOP1	600 WIDE	£476.00	•	EVOP3	£632.00	
EVOP2	700 WIDE	£607.00	•	H450 W1200 D700		
H450 W600 / 700 D700						





		RRP			RRP	L
•	EVOP4	£768.00	•	EVOP5	£523.00	•
	H450 W1700 D700			H450 W555 D700		









90° SEAT			180° SEAT
	RRP		
EVOP6	£659.00	•	EVOP7
114F0 11/000 D700			11450 11/1400

	IOU SEAI		
		RRP	
•	EVOP7	£889.00	•
	H450 W1400 D700		



IRVED SEAT			ONE SEATER FULL BACK		
	RRP				RRP
	£1047.00	•	EVOP9	600 WIDE	£712.00
1400 D1400			EVOP10	700 WIDE	£893.00
			H750 W600	/700 D700	









2 SEATER FULL BACK

		RRP		
E	EVOP11	£976.00	•	EVOP12
ŀ	H750 W1200 D700			H750 W1700 D700

S SEATER FULL BAC	K
	RRP

CORNER WITH	I FULL BAC
	RRP
EVOP13	£1168.0

v	000 €	ID\/E

90° CURVED FULL	BACK
	RRP

			14141
£1255.00 •		EVOP13	£1168.00
		H750 W700 D700	

		RRP
•	EVOP14	£1733.00
	H750 W1400 D1400	





180° WITH BACK





90° CONVEX CURVED

338

	RRP		RRP
EVOP36	£1632.00 •	EVOP15	£1122.00 •
H750 W1400 D1400		H750 W1400 D700	

2 SEATER CORNER

			RRP		
•	EVOP35	L/H	£1211.00	•	EVO
	EVOP34	R/H	£1211.00	•	EVO
	H750 W1200	D700			H750

2 SEATER HALF BACK

				RRP	
00	•	EVOP16	L/H	£869.00	•
00	•	EVOP17	R/H	£869.00	•
		H750 W1200 D700			









3	SFA	TFR	2/3	BACK	
---	-----	-----	-----	-------------	--

H750 W1700 D700

3 SEATER MIDDLE THIRD EVOP18 L/H £1098.00 • EVOP20 £1005.00 R/H £1098.00 • H750 W1700 D700

			RRP	
•	EVOP21	L/H	£897.00	•
	EVOP24	R/H	£897.00	•
	H750 W750	D700		

1 SEATER FULL BACK

2 SEATER FULL BACK EVOP22 L/H £1161.00 • EVOP25 R/H £1161.00 • H750 W1350 D700





2 SEATER HALF BACK





1 SEATER FULL BACK

3 SEATER FULL BACK

		RRP			RRP
EVOP23	L/H	£1434.00 •	EVOP27	L/H	£1053.00 •
EVOP26	R/H	£1434.00 •	EVOP29	R/H	£1053.00 •
H750 W185	50 D700		H750 W13	50 D700	



		RRP			RRP
EVOP28	L/H	£1295.00	EVOP31	WITH ARMS	£1080.00
EVOP30	R/H	£1295.00 •	H750 W 900	D700	
H750 W1850	0 D700				





Leg option	ns	RRP	
SWBEL	Square wooden beech leg	POA	•
SWWAL	Square wooden walnut leg	POA	•
SWWEL	Square wooden wenge leg	POA	•
SWWHL	Square wooden white leg	POA	•
CWBEL	Circular wooden beech leg	POA	•
CWWAL	Circular wooden walnut leg	POA	•
CWWEL	Circular wooden wenge leg	POA	•
CWWHL	Circular wooden white leg	POA	•

2 SEATER FULL BACK

		RRP	
EVOP32	WITH ARMS	£1342.00	•
H750 W15			

3 SEATER FULL	BACK
	RRP


		RRP		Linking	
EVOP33	WITH ARMS	£1619.00	•	FTLP	Linking kit
H750 W200	00 D700				



- Extensive range for layout options
- Use stand alone or linked
- Chairs with backs have sprung seats for extra comfort.

339 Refer to trade price list. E&EO. All items are subject to VAT, where applicable.

EVO PLUS MEDIUM BACK



EVO PLUS MEDIUM BACK















1 SEATER	FULL BACK

H1050 W600 / 700 D700

		RRP			RR	P
EVOPMB9	600 WIDE	£982.00	•	EVOPMB11	£13	355.00
EVOPMB10	700 WIDE	£1197.00	•	H1050 W1200 D700		



-10	J JLAILK I OLL I
RRP	
£1355.00 •	EVOPMB12
	H1050 W1700 D700



CORNER WITH FULL BACK

		RRP	
.00 •	EVOPMB13	£1753.00	•
	H1050 W700 D700		









90° CURVED FULL BACK

	RRP	
EVOPMB14	£2401.00	•
H1050 W1400 D1400		

90° CONVEX CURVED

		RRP	
•	EVOPMB36	£2189.00	•
	1140E0 1144400 D4400		



	RRP
EVOPMB20	£1276.00
H1050 W1700 D700	



		RRP
•	EVOPMB35 L/H	£1796.00
	EVOPMB34 R/H	£1796.00
	H1050 W1200 D700	









2 SEATER HALF BACK

	RRP	
EVOPMB16 L/H	£1141.00 •	EV
EVOPMB17 R/H	£1141.00 •	EV
H1050 W1200 D700		H10

3	SEATER	2/3	BACK	

	RRP
EVOPMB18 L/H	£1476.00
EVOPMB19 R/H	£1476.00
H1050 W1700 D700	

1 SEATER FULL BACK

	RRP
EVOPMB21 L/H	£1597.00
EVOPMB24 R/H	£1597.00
H1050 W750 700	

2 SEATER FULL BACK

		RRP
7.00	EVOPMB22 L/H	£1885.00
7.00	EVOPMB25 R/H	£1885.00
	H1050 W1350 D700	









3 SEATER FULL BAC	:K	2 SEATER HALF BACK		
	RRP		RRP	
EVOPMB23 L/H	£2258.00 •	EVOPMB27 L/H	£1731.00 •	
EVOPMB26 R/H	£2258.00 •	EVOPMB29 R/H	£1731.00 •	
H1050 W1850 D700		H1050 W1350 D700		

3	SE	ΑT	ER	2/	3	ΒA	C

3 SEATER 2/3 BACK					
	RRP				
EVOPMB28 L/H	£2020.00				
EVOPMB30 R/H	£2020.00				
H1050 W1850 D700					

1	SEATER	FULL	BACK

		KKP	
0.00	EVOPMB31 WITH ARMS	£1734.00	e
0.00	H1050 W900 D700		









2 SEATER PRIVACY PANEL

£1420.00 •

2 SEATER FULL BACK

EVOPMB32 WITH AMRS £2033.00 • EVOPMB33 WITH ARMS £2393.00 • H1050 W1500 D700

H1050 W2000 D700

3 SEATER FULL BACK

EVOPMBP1 £1367.00 • EVOPMBP2

1 SEATER PRIVACY PANEL

Panel size - H1050 W1000	Panel size - H1050 W1000
Table size - W650 D750	Table size - W1000 D750



2	SFA	TFR	DRI\	/ACY	PANFI	1

	RRP	
EVOPMBP3	£1471.00	•
Panel size - H1050 W1000		

Table size - W1500 D750

SWBEL	Square wooden beech leg	POA	•	TLSF	Silver frame	POA
SWWAL	Square wooden walnut leg	POA	•	TLBF	Black frame	POA
SWWEL	Square wooden wenge leg	POA	•	TLBGF	Black Graphite	POA
SWWHL	Square wooden white leg	POA	•	TLWF	White frame	POA
CWBEL	Circular wooden beech leg	POA	•	TLCF	Chrome effect frame	POA
CWWAL	Circular wooden walnut leg	POA	•			
CWWEL	Circular wooden wenge leg	POA	•	Linking		RRP
CWWHL	Circular wooden white leg	POA		FTLP	Linking kit	£25.00















Refer to trade price list. E&EO. All items are subject to VAT, where applicable.

FIFTEEN DINER



FIFTEEN DINER





£3117.00 •

RRP

£3503.00 •







2 SEATER LOW BACK

Table not included

	RRP		
15-E-20	£1230.00	•	•
H070 W/700 D2020			ı

4 SEATER LOW BACK

Table not included

	O	3E/	٩I	_

£1913.00 • 15-E-60

5	SE	Αī	ER	LOW	BACK	

15-E-40 H870 W1310 D2020

H870 W1910 H2020

Table not included



RRP

£1735.00 •





2 SEATER HIGH BACK

H1320 W780 D2020

15-E-21

Table not included

4 SEATER HIGH BACK

Table not included

6	SEATER	HIGH	BACK
---	---------------	------	------

	RRP
15-E-41	£2376.00
H1320 W1310 D2020	

• 15-E-61 H1320 W1910 D2020

Table not included







SINGLE DINER TABLE

15-E-1T

H720 W670 D600

DOUBLE DINER TABLE

H720 W1200 D600

RRP			RRP
£325.00	•	15-E-2T	£434.00

TREBLE DINER TABLE

		RRP
•	15-E-3T	£650.00
	H720 W1800 D600	

TABLE MFC FINISHES





347 346 • Refer to trade price list. E&EO. All items are subject to VAT, where applicable.

TV and Bracket NOT included

FIFTEEN MEDIA





FIFTEEN PODS















4 SEATER HIGH BACK MEDIA UNIT

	RRP	
15-EM-41	£2809.00 •	15-
H1320 W1310 D2020		H1

15_FM_61	£4152 00
	RRP

H1320 W1910 D2020

TV and Bracket NOT included

6 SEATER HIGH BACK MEDIA UNIT TV BRACKET

		KKP
•	15-TVB	£34.00

Bracket is suitable for TV's from 23" to 32" screens

SINGLE SEAT POD

	KI
15-E-P11	£1
H1900 W860 D670	

DOUBLE SINGLE SEAT POD

KKP		KKP
£1468.00 •	15-E-P12	£3427.0
	H1900 W860 D2630	

2 SEATER POD

H1900 W1390 D670

	RRP
15-E-P22	£1912.00



DOUBLE 2 SEATER POD

	KKP	
15-E-P24	£4312.00	•
H1900 W1390 D2630		

TABLE MFC FINISHES










FENCE MODULAR SEATING



FENCE











SINGLE ARMCHAIR

	RRP	
FN-01	£797.00	•
H780 W900 D750		

2 SEATER SOFA

	RRP
FN-02	£1264.00
H780 W1500 D750	

3 SEATER SOFA

			RRP	
)	•	FN-03	£1719.00	•
		H780 W2250 D750		



5 SEATER L-SHAPED WITH SCREEN

8 SEATER U-SHAPED

	RRP		RRP		RRP
FN-35	£2855.00 •	FN-45	£4063.00 •	FN-58	£4727.00 •
H780 W2250 D2250		H1440 W2370 D2370		H780 W2250 D3000	









SINGLE ARMCHAIR WITH SCREEN

	RRP	
FN-11	£1247.00	•
111440 W1020 D010		

2 SEATER SOFA WITH SCREEN

	RRP
FN-12	£1867.00
H1440 W1620 D810	

3 SEATER SOFA WITH SCREEN

		RRP
•	FN-13	£2471.00
	H1440 W2370 D810	





PIXEL

٠	1/\LL				Options		RRP	
			RRP		С	Chrome legs	POA	
I	PX10	1 x UK socket (fused at 3.15A), 3 metre lead to 13A UK plug, black		•	NT	Beech wooden legs	POA	
		metre tead to 15A ok plug, black			WL	Walnut wooden legs	POA	



8 SEATER U-SHAPED WITH SCREEN

FN-68	£6378.00	•
11440 W2270 D2120		

1 x UK socket (fused at 3.15A), £412.00 • twin USB fast charger (2.3A max load), 3 metre lead to 13A UK plug, black



353









	RRP
FN-22	£2644.00 •
H1440 W1020 D2430	

4 SEATER BOOTH

	RRP	
FN-24	£3883.00	•
H1440 W1620 D2430		

6 SEATER BOOTH

		RRP
•	FN-26	£5093.00
	H1440 W2370 D2430	



352 • Refer to trade price list. E&EO. All items are subject to VAT, where applicable.

TUX ARMCHAIR







CUSHIONS





•	Comfortable	and plush	armchair w	vith chrome feet
---	-------------	-----------	------------	------------------

- Deep foam seat and back
- Optional cushions available in 4 colours

	Seat Dimensions	Back Dimensions	RRP
OF0706 //			
ARMCHAIR	D530 W520 H460	W530 H320	£549.00













TUX 3 SEATER

FR: Low

FR: Low

Material: 100% Man-made



	Seat Dimensions	Back Dimensions	RRP
OF0707 //	DE20 W1610 H460	W/1600 H220	£690 00

• Deep foam seat and back

• Optional cushions available in 4 colours

FABRIC FINISHES



iR	BL	



	Dimensions	RRP
OF0708 //		
CUSHIONS	D34 W340 T120	£19.00

FR: Low Material: 100% Man-made FABRIC FINISHES









355



Material: 100% Man-made 354

ICEBERG ARMCHAIR



MOONSTONE ARMCHAIR





Seat Dimensions Back Dimensions RRP

£467.00

D530 W540 H450 W580 H360

A modern	leather-faced	armchair	with	silver	metal	fee

• Deep cushions and arms



FINISH

FR: Low Fabric: Leather faced

OF0300 //



ICEBERG SOFA



	Seat Dimensions	Back Dimensions	RRP
OF0301 // SOFA	D530 W1090 H450	W1090 H360	£658.00

вк









D560 W510 H430 W535 H370

• A modern leather-faced armchair with silver metal feet

• Deep cushions and arms

FR: Low Fabric: Leather faced

MS1/BL //



FINISH

MOONSTONE SOFA



Back Dimensions RRP

£693.00

- A modern leather-faced 2 seater sofa with silver metal feet
- Deep cushions and arms

	Seat Dimensions	Back Dimensions	RRP
MS2/DBL //			
SOFA	D570 W1100 H430	W1100 H375	£941.00

FINISH

ВК

FR: Low Fabric: Leather faced **FINISH**

357

Fabric: Leather faced

FR: Low

FACE ARMCHAIR



FACE COFFEE TABLE





KD for easy delivery

	Overall Dimensions	RRP
FA1/BL //		
ARMCHAIR	D775 W785 H850	£259.00

FABRIC FINISH



FR: Low Fabric: Leather look FABRIC FINISH // TOP FINISH







359

FACE 2 SEATER SOFA

FR: Low

FR: Low Fabric: Leather look

Fabric: Leather look



KD for easy delivery

	Overall Dimensions	RRP
FA2/BL //		
SOFA	D775 W1305 H850	£310.00

FABRIC FINISH



358 E&EO. All items are subject to VAT, where applicable.



	Overall Dimensions	RRP
FATAB/BCH/BLK //		
COFFEE TABLE	D610 W610 H390	£130.00

TANDEM 2 SEATER BENCH











- Simple and stylish breakout seating
- Satin silver feet with felt pads
- Power socket option available, contact sales for details

	Overall Dimensions	RRP	
TND01//			
2 SEATER BENCH	D430 W1230 H450	£276.00	•

Unlimited Fabric Available	
Please call for pricing	

FABRIC FINISH

FR: Subject to fabric selected Material: 100% Man-made









TANDEM LINK



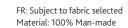
- · Simple and stylish breakout seating
- Satin silver feet with felt pads
- Power socket option not available


	Overall Dimensions	RRP	
TND02 // LINK	D430 W430 H450	£219.00	•

Unlimited Fabric Available
Please call for pricing

FABRIC FINISH







TUB ARMCHAIR









TUB LEATHER LOOK ARMCHAIR









D530 W500 H415 W550 H355

A stylish an	d comfortable	armchair	upholstered	in fal
A Stylisii aii	d common table	arrician	upriotitered	miu

•	Plush	cushioned	back	with	stylish	stitching	detai
---	-------	-----------	------	------	---------	-----------	-------





•	Plush	cushioned	back with	stylish	stitching det	ail

• A stylish and comfortable armchair upholstered in

durable PU

	Seat Dimensions	Back Dimensions	RRP
OF0201 //	D530 W500 H415	W550 H355	£303.00

FINISH



FR: Med Fabric: 100% Man-made

TUB SOFA

OF0101 //



£303.00

Back Dimensions RRP

Back Dimensions RRP

D520 W1100 H415 W550 H355





· A comfortable and durable 2 seater sofa, ideal for any

• Plush cushioned back with stylish stitching detail

waiting area or break room



FABRIC FINISHES

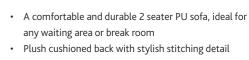


FR: Med Fabric: Leather look

TUB LEATHER LOOK SOFA



		Seat Dimensions	Back Dimensions	RRP
OF0	200 //			
SOFA	λ	D520 W1100 H415	W550 H355	£549.00



Fabric: 100% Man-made

OF0100 //









FR: Med Fabric: Leather look



TUB LUX ARMCHAIR METAL



TUB LUX ARMCHAIR WOOD







•	Stylish tul	armchair,	, available	in 11	exciting	colou
---	-------------	-----------	-------------	-------	----------	-------

- Deep cushioned seat and back upholstered in PU
- Available in yellow, lime, cream, blue, brown, green, orange, pink, red, sky blue & black



•	Stylish tub armchair, available in 11 exciting colours
•	Deep cushioned seat and back upholstered in PU

- Available in yellow, lime, cream, blue, brown, green, orange, pink, red, sky blue & black

	Seat Dimensions	Back Dimensions	RRP
OF2201ML // ARMCHAIR	D520 W500 H400	W600 H460	£330.00

FR: Med Fabric: Leather look

OF2200ML //

Fabric: Leather faced













FR: Med Fabric: Leather look

OF2201WL //

D520 W500 H400 W600 H460

TUB LUX SOFA WOOD

Back Dimensions RRP

£330.00













TUB LUX SOFA METAL



•	Stylish tub	armchair,	available	in 11	exciting	colours
---	-------------	-----------	-----------	-------	----------	---------

- Deep cushioned seat and back upholstered in PU
- · Available in yellow, lime, cream, blue, brown, green, orange,

- Back Dimensions RRP D520 W1070 H400 W1070 H380

FINISHES

- pink, red, sky blue & black

Υ	L		В	BR	GN
OR	PK	RD	SB	вк	

Fabric: Leather faced

- Stylish tub armchair, available in 11 exciting colours
- Deep cushioned seat and back upholstered in PU
- Available in yellow, lime, cream, blue, brown, green, orange, pink, red, sky blue & black

	Seat Dimensions	Back Dimensions	RRP
OF2200WL //			
SOFA	D520 W1070 H400	W1070 H380	£567.00

FINISHES



FR: Med

Fabric: Leather look

NURSERY TUB CHAIRS









JUNIOR WOOD TUB CHAIRS











Available in yellow, lime, blue, brown, orange, pink, red,

- · A miniature version of the classic tub chair

	Seat Dimensions	Back Dimensions	RRP
2203IML //			
JRSERY TUB	D410 W350 H270	W410 H260	£171.00

- light blue & black
- · Perfect for libraries and breakout areas



















Back Dimensions RRP

- Available in yellow, lime, blue, brown, orange, pink, red, light blue & black
- A miniature version of the classic tub chair
- · Perfect for libraries and breakout areas









JUNIOR TUB CHAIRS



Seat Dimensions	Back Dimensions	RRP
D410 W350 H340	W/410 H260	£196.00
	Seat Dimensions D410 W350 H340	

- Available in yellow, lime, blue, brown, orange, pink, red, light blue & black
- · A miniature version of the classic tub chair
- Perfect for libraries and breakout areas





























Fabric: Leather look















Available in grey, navy and mustard

Seat Dimensions Back Dimensions RRP OF0704 // ARMCHAIR D540 W600 H435 W600 H440 £244.00

FABRIC FINISHES







Fabric: 100% Man-made



	Seat Dimensions	Back Dimensions	RRP
OF0705 //			
ARMCHAIR	D490 W500 H400	W570 H490	£234.00









FABRIC FINISHES







RUBY



	Seat Dimensions	Back Dimensions	RRP
OF0709 //	D470 W490 H460	W400 H360	£182 00

Available in grey, navy, mustard and red

FABRIC FINISHES











FR: Med



Fabric: 100% Man-made

FR: Med



OF0309 // SIDE CHAIR

FR: Med

Fabric: 100% Man-made

Fabric: 100% Man-made Arms: Fixed

JUPLO SIDE CHAIR



Back Dimensions RRP

£330.00

- A sturdy wood-framed reception chair
- Generously upholstered seat and back
- Polished wood frame

FABRIC FINISHES















JUPLO ARMCHAIR

Seat Dimensions

D480 W520 H405 W520 H500



	Seat Dimensions	Back Dimensions	RRP
OF0310 // ARMCHAIR	D480 W520 H405	W520 H500	£352.00

- A sturdy wood-framed reception armchair
- Generously upholstered seat and back
- · Polished wood frame

FABRIC FINISHES







JUPLO SOFA



Back Dimensions RRP

£388.00

- Generously upholstered seat and back
- Polished wood frame

Seat Dimensions

D485 W1060 H405 W1060 H535

FABRIC FINISHES









OF0313 //



GLACIER









GLACIER TABLE







	Seat Dimensions	Back Dimensions	RRP
OF0601 //	D470 W610 H410	W610 H420	£222.00

- · Fully-upholstered modular reception chair
- Generously upholstered seat and back, black plastic feet





FABRIC FINISHES











GLACIER ARM

FR: Med

Fabric: 100% Man-made



	Dimensions	RRP
OF0602 //		
ARM	D650 W100 H600	£79.00

- Single arm for the Glacier range of modular reception seating
- Fully upholstered and generously padded
- · Can be used as a left or right arm

// NOTE: Sold as singles

FABRIC FINISHES







E&EO. All items are subject to VAT, where applicable.

FR: Med Fabric: 100% Man-made

OF0307 //

- Square low table with light beech top and upholstered sides
- Ideal for use with Glacier chairs
- Black plastic feet for stability

RRP

£139.00

FABRIC FINISHES







115^{KG} WEIGHT TOLERANCE

RUBIC

Fabric: 100% Man-made

OF0603 // TABLE

FR: Med



D550 W530 H430 W530 H390

D620 W620 H370

Deep foam seat and back with black metal legs

FABRIC FINISHES



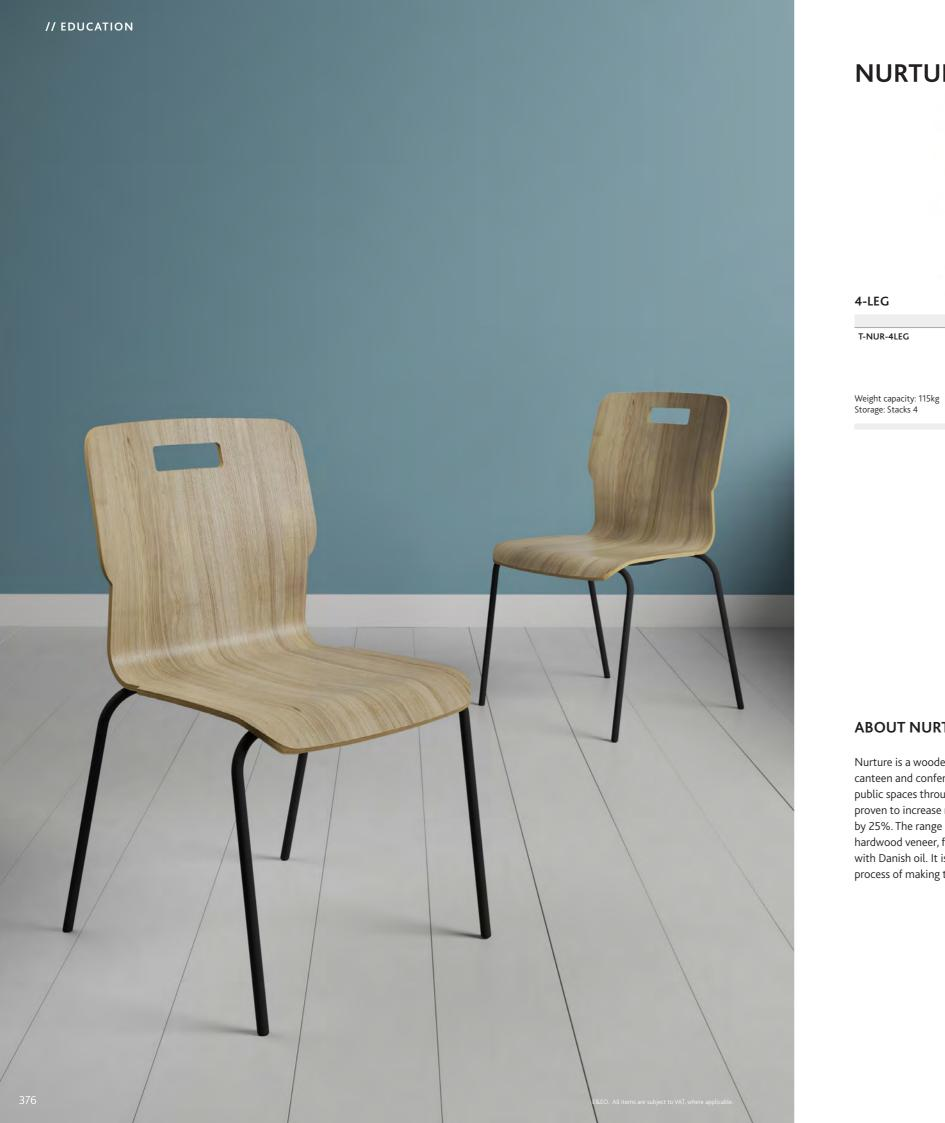
• A comfortable and durable waiting room chair





Fabric: 100% Man-made





NURTURE

T-NUR-4LEG



Overall Dimensions

D560 W515 H875

Seat Dimensions D470 W470 H470

SWIVEL

T-NUR-SWIVEL D560 W515 H875 D470 W470 H435 - 525

TOP FINISHES // FRAME FINISHES

TOP FINISHES // FRAME FINISHES







Weight capacity: 115kg Mechanism: Fixed





ABOUT NURTURE

Nurture is a wooden range of contemporary classroom, stacking, canteen and conference chairs that aim to improve educational and public spaces through a connection with nature. This connection is proven to increase rates of learning, concentration and attendance by 25%. The range is crafted in the UK from layers of premium hardwood veneer, faced with hard wearing laminate and finished with Danish oil. It is also FSC tree tick approved which ensures the process of making this chair is environmentally appropriate.



UNI













4-LEG

	Overall Dimensions	Seat Dimensions
T-UNI-4LEG	D620 W545 H840	D460 W465 H440



Weight capacity: 115kg Storage: Stacks 5













HIGH

T-UNI-HIGH



SKID

Overall Dimensions	Seat Dimensions				
D525 W550 H860	D460 W465 H430				

SEAT FINISHES // FRAME FINISH















4 LEG WITH ARM

	Overall Dimensions	Seat Dimensions
-UNI-4LEGARM	D620 W545 H855	D460 W465 H445

Weight capacity: 115kg Storage: Stacks 5

















Overall Dimensions

D595 W510 H1115







Seat Dimensions

D460 W465 H705



SWIVEL

Overall Dimensions Seat Dimensions D460 W465 H470 - 590 T-UNI-SWIVEL D620 W545 H860

SEAT FINISHES // FRAME FINISHES

Weight capacity: 115kg











Weight capacity: 115kg

SWIVEL + D-KIT

Overall Dimensions **T-UNI-SWIVEL+AC1080** D620 W545 H920


Seat Dimensions D460 W465 H530 - 830

SEAT FINISHES // FRAME FINISHES









Weight capacity: 115kg Storage: Stacks 5

ABOUT STUDY

Weight capacity: 115kg Storage: Stacks 5

Study is a practical heavy-duty chair that is perfect for halls, canteens, meeting rooms and cafeterias. It has a breathable back, a tensile steel frame and a curved polypropylene shell. This chair is ideal when space is a priority as it stacks 5 high. Available in a variety of colours this is a stylish take on a regular multipurpose chair.



TITAN ONE PIECE





SIZE 1 // AGES 3 - 4

Overall Dimensions Seat Dimensions D279 W275 H260 D320 W360 H513

SIZE 2 // AGES 4 - 6

Overall Dimensions Seat Dimensions T2 D343 W363 H563 D279 W275 H310

Weight capacity: 97kg Storage: Stacks 15









Weight capacity: 97kg Storage: Stacks 15











SIZE 3 // AGES 6 - 8

Weight capacity: 107kg Storage: Stacks 15

Overall Dimensions Seat Dimensions D384 W435 H600 D331 W340 H350







SIZE 4 // AGES 8 - 11

Weight capacity: 107kg Storage: Stacks 15

Overall Dimensions Seat Dimensions D408 W435 H690 D331 W340 H380













SIZE 5 // AGES 11 - 14

Weight capacity: 115kg Storage: Stacks 15

Overall Dimensions Seat Dimensions D414 W370 H430









SIZE 6 // AGES 14+

Weight capacity: 158kg Storage: Stacks 15

Overall Dimensions Seat Dimensions D510 W482 H829









TITAN 4-LEG

SIZE 2 // AGES 4 - 6

Weight capacity: 95kg




















SIZE 4 // AGES 8 - 11

SIZE 4 // AGES 8	- 11		SIZE 5 // AGES 11	- 14	
	Overall Dimensions	Seat Dimensions		Overall Dimensions	Seat Dimensions
T14	D416 W438 H700	D320 W387 H380	T15	D477 W497 H790	D406 W423 H430
	GN B P	R O Y L		GN B P	R O Y L
Weight capacity: 95kg	СВ С		Weight capacity: 140kg	СВ С ВК	GR BU



SIZE 6 // AGES 14+

	Overall Dim	Seat I	Dimensi	ions			
T16	D495 W497	D406	W423	H460			
	GN	В	Р	R	0	Υ	L
Weight capacity: 140kg	СВ	С	ВК	GR	BU		



TITAN SKID









SIZE 3 // AGES 6 - 8

Weight capacity: 95kg



Seat Dimensions D320 W387 H350





SIZE 4 // AGES 8 - 11

T24













SIZE 5 // AGES 11 - 14

	Overall Dim	ensions	i	Seat [Dimensi	ions	
T25	D456 W540	D406	W423	H430			
	GN	В	Р	R	0		L











Weight capacity: 140kg















TITAN TEACH & MOVE



TEACH // AGES 14+

	Overall I	Dimens	ions	Seat	Dimens	sions				Overa	all Dim	ensio
T300	D900 W	548 H8	345	D406	W423	H470		T301		D460	W475	H84
Back dimensions: D403 H400 Tablet dimensions: D290/350	G	N E	P	R	O	Υ	L				GN	В
W548 H745 Storage dimensions: D330 W Weight capacity: 130kg	490 s	В	ВК	GR	BU				nsions: W403 H40 pacity: 130kg	00	SB	С





MOVE //	AGES 14+
---------	----------

0	Overall Dimensions			Seat	Dimens	ions	
T301 D	D460 W475 H845			D406 W423 H470			
	GN	В	Р	R	0	Υ	L
Back dimensions: W403 H400 Weight capacity: 130kg	SB	С	ВК	GR	BU		



TITAN HIGH CHAIR

















SIZE 2 // AGES 4 - 6

Weight capacity: 95kg



D530 W550 H770

		SIZE 3 // AGES 6 - 8
ll Dimensions	Seat Dimensions	0

D406 W423 H395





SIZE 4 // AGES 8 - 11

SIZE 4 // AGES 8 -	11							SIZE 5 // AGES 11	- 14							
	Overa	ll Dime	ension	5	Seat I	Dimensi	ions		Overa	all Dim	ension	s	Seat	Dimens	ions	
T61	D530	W550	H920		D406	W423	H560	T62	D530	W550	H970		D406	W423	H610	
		GN	В	P	R	0	V		ı	GN	В	P	R	0	Υ	1
																ļ
Weight capacity: 95kg		СВ	С	вк	GR	BU		Weight capacity: 140kg		СВ	С	ВК	GR	BU		



SIZE 6 // AGES 14+

	Overall Dimensions				Seat Dimensions					
T63	D530 W550 H1020			D406 W423 H685						
		GN	В	Р	R	0	Υ	L		
Weight capacity: 140kg		СВ	С	ВК	GR	BU				



TITAN STOOL





SIZE 2 // AGES 4 - 6

Weight capacity: 97kg









SIZE 3 // AGES 6 - 8

	Overall Dimensions				Seat Dimensions					
T90	D530 W550 H495			D361 W365 H445						
		GΝ	В	Р	R	0	L			
Weight capacity: 97kg		СВ	С	ВК	GR					





Weight capacity: 97kg

	Overall Dimensions	Seat Dimensions
Г91	D530 W550 H600	D361 W365 H560











SIZE 5 // AGES 11 - 14

		Overall Dimensions	Seat Dimensions						
	T92	D530 W550 H650			D361 W365 H610				
L		GN	В	Р	R	0	L		
	Weight capacity: 107kg	СВ	С	ВК	GR				



SIZE 6 // AGES 14+

	Overall Dimensions				Seat Dimensions					
T93	D530 W550	D361 W365 H685								
		GN	В	Р	R	О	L			
Weight capacity: 107kg		СВ	С	ВК	GR					



TITAN SWIVEL



JUNIOR SWIVEL // AGES 6 - 11

	Overall Dimensions				Dimensi	ons			
T30	D600 W600 H765 - 820				D320 W387 H365 - 435				
	GN	В	P	R	0	Υ	L		
Base diameter: 600 Weight capacity: 97kg	СВ	С							



// NOTE: Shown with optional glides

SENIOR SWIVEL // AGES 11+

SENIOR SWIVEL // AGES 11+

		Overall Dimensions				Seat [Dimens	ions	
5	T35	D600 W600 H845 - 930			D406 W423 H435 - 525				
L		G	SN .	В	Р	R	0	Υ	L
	Base diameter: 600 Weight capacity: 107kg	C	В	С	ВК	GR	BU		




JUNIOR SWIVEL // AGES 6 - 11

	Overall Dimensions	Seat Dimensions		Overall Dimensions	Seat Dimensions
T32	D600 W600 H445 - 500	D390 W420 H405 - 475	T33	D600 W600 H505 - 605	D414 W420 H465 - 555
		P R O L		GN B	P R O L
Base diameter: 600 Weight capacity: 97kg	СВ С	BK GR	Base diameter: 600 Weight capacity: 97kg	СВ С	BK GR

Available Options for Titan Swivel

Black base and gas lif





T-BAG-GOLIATH

Wipe clean coverNo liner15 cuft polybead filling



D2000 W1320 H200



MEDIUM

Overall Dimensions T-BAG-MEDIUM D750 W750 H650

Easily removed wipe clean or dry clean cover3.5 cuft polybead filling



Overall Dimensions T-BAG-FLOOR W680 H680

Easily removed machine washable cover1.5 cuft polybead filling



LINK







Overall Dimensions T-LINK-1260 D600 W1200 H760

Number of wheels: 2



SQUARE LINK

Overall Dimensions T-LINK-8060 D800 W800 H760

Number of wheels: 2



• Solid core 12mm laminate

• Create collaborative learning spaces

Mobile

CORNER LINK

Overall Dimensions T-LINK-11172 D800 W1100 H760


Number of wheels: 1

TOP FINISH // FRAME FINISH









KD CLASSROOM TABLES













760 PU EDGE RECTANGULAR TABLE

	Overall Dimensions
T-TABLE-1276	D600 W1200 H760

760 PU EDGE SQUARE TABLE

	Overall Dimensions
T-TABLE-6076	D600 W600 H760

710 PU EDGE RECTANGULAR TABLE

	Overall Dimensions	
T-TABLE-1271	D600 W1200 H710	

710 PU EDGE SQUARE TABLE

	Overall Difficusions	
T-TABLE-6071	D600 W600 H710	

TOP FINISHES // FRAME FINISH









- KD designMetal to metal fixings for strengthPU moulded edge





EXAM DESKS & FOLDING TABLES











EXAM DESK

	Overall Dimensions	
T10	D600 W600 H710	

Graffiti proof wipe clean injection moulded polypropylene top with pen groove with ultra-strong 22mm diameter Black EPC folding frame



18mm thick Beech laminate MDF with pen groove, 22mm diameter Black EPC frame with integral safety bar to assist safer folding and storage

TC66ED-ECON-720-NS D600 W600 H720

MDF EXAM DESK

TC66ED-PREM-720



EXAM DESK TROLLEY

	Overall Dimensions
TCEDT-20T	D1225 W660 H1150



Overall Dimensions

D600 W600 H720

EXAM DESK TROLLEY

	Overall Dimensions
T10 T	D1267 W600 11472

Capacity: 20 exam desks

Capacity: 40 exam desks




LIGHTWEIGHT FOLDING TABLE

	Overall Dimensions
OF0411	D685 W1220 H698
OF0412	D685 W1520 H698
OF0413	D685 W1830 H698

- Lightweight, strong and durable
 Can be used individually or together to form various configurations
 Wipe clean







IT CLASSROOM CHAIRS





	Seat Dimensions	Back Dimensions
CH0709	D445 W460 H490 - 620	D435 H410



HIGH BACK

		Seat Dimensions	Back Dimensions
	CH0707	D445 W460 H490 - 620	D435 H500

FR: Med Fabric: 100% Man-made Mechanism: Fixed back

MID BACK





FR: Med Fabric: 100% Man-made Mechanism: Fixed back











FR: Med Fabric: 100% Man-made Mechanism: Fixed back















ZOOM MB FIXED D-KIT

	Seat Dimensions	Back Dimensions	
CH0709 + AC1014	D445 W460 H730 - 870	D435 H410	

ZOOM MB ADJUSTABLE D-KIT

	Seat Dimensions	Back Dimensions
CH0709 + AC1042	D445 W460 H610 - 865	D435 H410

FR: Med Fabric: 100% Man-made Mechanism: Fixed back Guarantee: 2yr

Weight capacity: 110kg Usage: 5hr



FR: Med Fabric: 100% Man-made Mechanism: Fixed back Guarantee: 2yr Weight capacity: 110kg Usage: 5hr











	Seat Dimensions	
CH0903 + AC1014	D.47E \\\/470 LI70E 02E	D430 H400



CONCEPT MB ADJUSTABLE D-KIT

	Seat Dimensions	Back Dimensions
CH0903 - AC1043	D47E W470 LIEGE 930	D430 11400

Fabric: 100% Man-made Mechanism: PCB Guarantee: 5yr

Weight capacity: 115kg Usage: 8hr




Fabric: 100% Man-made Mechanism: PCB

Weight capacity: 115kg Usage: 8hr









TEACHER FURNITURE





SINGLE LEVER

FR: Med Fabric: 100%

	Seat Dimensions	Back Dimensions
CH2804	D440 W460 H485 - 615	W450 H490

U FINISH /	/ FABRI	C FINISI	HES		
.,					

HIGH BACK

	Seat Dimensions	Back Dimensions	
CH2800	D470 W470 H470 - 600	W450 H500	

FR: Med Fabric: 100% Man-made Mechanism: PCB

U FINISH // FABRIC FINISHE

















SINGLE DESK & 3 DRAWER PEDESTAL

Dimensions			RRP
			KKF
W	D	Н	
1200	750	730	£252.00
1500	750	730	£282.00
1800	750	730	£282.00
	W 1200 1500	W D 1200 750 1500 750	1200 750 730 1500 750 730

BE	ОК	wн
BAVARIAN BEECH	SORANO OAK	WHITE

SINGLE DESK & 5 DRAWER PEDESTALS

	D	Dimensions		
	W	D	Н	
EF1575REC5DP	1500	750	730	£352.00
EF1875REC5DP	1800	750	730	£382.00













DINING HALL TABLES







Seat Dimensions

D470 W610 H410



Back Dimensions
W610 H420



GLACIER ARM

	Dimensions		
OF0602 (sold as singles)	D650 W100 H600		



GLACIER

OF0601



















GLACIER TABLE		
	Dimensions	

D620 W620 H370



	Seat Dimensions	Back Dimensions
OF0307	D550 W530 H430	W530 H390



OF0603









RUBIC









RECTANGULAR

RECIAIOOLAR					
	D	Dimensions			
	W	D	Н		
OMPT1280REC	1200	800	730	£134.00	
OMPT1680REC	1600	800	730	£144.00	
OMPT1880REC	1800	800	730	£150.00	
		_			



TRAPEZOIDAL

	1	RRP		
	W	D	Н	
OMPT1680TRAP	1600	692	730	£254.00



SEMI-CIRCULAR

	1	Dimensions			
	W	D	Н		
OMPT1680SEMI	1600	800	730	£254.00	





SEATPAD EXPLANATION:

The Titan padded seat pad is the perfect addition to Titan chairs ranging from size three to size five. Available in unlimited fabric, these seat pads are upholstered in the UK to a colour and texture of your choosing to make learning a little bit more comfortable.



FABRIC SEAT PAD

Overall Dimensions D345 W365

Upholstered in Camira Phoenix fabric Minimum order quantity of 5



CAMIRA PHEONIX OPTIONS

































Overall Dimensions D480 W650 H1158

Capacity: 15 chairs



EXAM DESK TROLLEY

Overall Dimensions TCEDT-20T D1225 W660 H1150

Capacity: 20 exam desks



EXAM DESK TROLLEY

Overall Dimensions D1267 W600 H473 T10-T

Capacity: 40 exam desks





TROLLEY

FABRIC BAND GUIDE



Where you see the adjacent icon, the product is available upholstered to your exact specification.

Choose multiple on-trend finishes to match your market place or corporate colour scheme, or simply something different to brighten up your business environment.

MANUFACTURER	MATERIAL NAME	1	2	3	4	5	6	LEATHER	WOOL CONTENT %AGE	CRIB FIRE RATING	APPLICATION
Chieftain	Trimcell Classic		•						0	LOW HAZARD	TASK & SS
Chieftain	Trimcell Legend			•					0	LOW HAZARD	TASK & SS
Chieftain	Carino			•					0	CRIB 5	TASK & SS
Chieftain	Just Colour			•					0	CRIB 7	TASK & SS
Chieftain	Just Patterns			•					0	CRIB 5	TASK & SS
Chieftain	Lionella				•				0	CRIB 5	TASK & SS
Chieftain	Casco				•				0	CRIB 5	TASK & SS
Chieftain	Cube				•				0	CRIB 5	TASK & SS
Chieftain	Marquis				•				0	CRIB 5	TASK & SS
Chieftain	Riviera				•				0	CRIB 5	TASK & SS
Chieftain	Self Colour				•				0	CRIB 5	TASK & SS
Chieftain	Traditional				•				0	CRIB 5	TASK & SS
Chieftain	Universal				•				0	CRIB 5	TASK & SS
Chieftain	Multistretch					•			0	CRIB 5	TASK & SS
Agua	Libra	•							0	CRIB 5	TASK & SS
Agua	Paint Pot		•						0	CRIB 5	TASK & SS
Agua	Taurus collection			•					0	CRIB 5	TASK & SS
Agua	Parody			•					0	CRIB 5	TASK & SS
Agua	Nova			•					0	CRIB 5	TASK & SS
Agua	Cashmir			•					0	CRIB 5	TASK & SS
Agua	Funisoft PU				•				0	CRIB 5	TASK & SS
Camira	Cara								0	LOW HAZARD	SCREENS
Camira	Phoenix	•							0	LOW HAZARD	TASK
Camira	Citadel								0	LOW HAZARD	TASK
Camira	Rivet								0	LOW HAZARD	TASK & SS
Camira	Era								0	LOW HAZARD	TASK & SS
Camira	Advantage	•							30	LOW HAZARD	TASK
Camira	Gravity								0	CRIB 5	TASK & SS
Camira	Lucia								0	LOW HAZARD	SCREENS
Camira	Sonus								0	BS 476 PT.7 C.1	SCREENS
Camira	Manhattan								0	LOW HAZARD	TASK
Camira	Racer								0	BS 476 PT.7 C.1	SCREENS
Camira	L2								0	BS 476 PT.7 C.1	SCREENS
Camira	Xtreme								0	CRIB 5	TASK
Camira	Canopy		•						0	LOW HAZARD	TASK & SS
Camira	Sprint		•						0	LOW HAZARD	TASK & SS
Camira	Chateau		•						0	LOW HAZARD	TASK
Camira	Velocity		•						0	LOW HAZARD	TASK & SS
Camira	Vita			•					0	CRIB 5	TASK & SS
Camira	Urban			•					0	CRIB 5	TASK
	X2			•					0	CRIB 5	
Camira	 			•							TASK & SS
Camira	Main Line Plus								67 0	CRIB 5	TASK & SS
Camira	Aspect			•					70	CRIB 5	TASK & SS
Camira	Main Line Flax				•					CRIB 5	TASK & SS
Camira	Halcyon - Linden				•				0	CRIB 5	TASK & SS
Camira	Honeycomb				•				0	CRIB 5	TASK & SS
Camira	Nexus				•				0	LOW HAZARD	SCREENS
Camira	Blazer Lite				•				100	BS 476 PT.7 C.1	SCREENS
Camira	Halcyon - Cedar					•			0	CRIB 5	TASK & SS
Camira	Halcyon - Poplar					•			0	CRIB 5	TASK & SS
Camira	Halcyon - Aspen					•			0	CRIB 5	TASK & SS
Camira	Halcyon - Blossom					•			0	CRIB 5	TASK & SS
Camira	Hi-Tech					•			29	LOW HAZARD	TASK & SS
								_	atured swatches in following	* WHEN TREATED	

Featured swatches in following fabric brand pages

E&EO. All items are subject to VAT, where applicable.

PLEASE NOTE:

FABRIC BANDINGS - Should your fabric of choice not be listed please contact our sales teams who will be happy to assist. The above is intended as a guide only. Please ensure you check the suitability of your selected fabric for its application prior to ordering, LEATHER - All leather fabrics are priced on application.

FABRIC SWATCHES - We recommend that your final fabric selection is made based on a physical swatch only. Please note colour accuracy of printed fabric swatches is not guaranteed and is intended as a guide only.

MANUFACTURER	MATERIAL NAME	1	2	3	4	5	6	LEATHER	WOOL CONTENT %AGE	CRIB FIRE RATING	APPLICATION
Camira	Synergy					•			95	CRIB 5*	TASK & SS
Camira	Hemp					•			60	CRIB 5	TASK & SS
Camira	24/7 +					•			33	CRIB 5	TASK & SS
Camira	24/7 Flax					•			30	CRIB 5	TASK
Camira	Landscape Balance/Contact					•			95	CRIB 5*	TASK & SS
Camira	Intervene Plain/Texture					•			0	CRIB 5	TASK & SS
Camira	Blazer					•			100	CRIB 5*	TASK & SS
Camira	Marvel					•			0	CRIB 5	TASK & SS
Camira	Aquarius					•			100	CRIB 5*	TASK & SS
Camira	Oxygen					•			90	CRIB 5*	TASK
Camira	Silk					•			67	CRIB 5	TASK & SS
Camira	Track					•			0	CRIB 5	TASK & SS
Camira	Synergy 170					•			95	LOW HAZARD	SCREEN
Camira	Hebden					•			60	CRIB 5	TASK & SS
Camira	Main Line Flax Stripe					•			70	CRIB 5	TASK & SS
Camira	Trail					•			0	CRIB 5	TASK & SS
Camira	Individuo						•		95	CRIB 5*	TASK & SS
Camira	Stripes						•		95	CRIB 5	TASK & SS
Camira	Craggan						•		100	CRIB 5	TASK & SS
Camira	Code						•		85	CRIB 5*	TASK & SS
Camira	Century						•		77	CRIB 5	TASK & SS
CrestJTM	Contempo							•	0	CRIB 5	TASK & SS
CrestJTM	Shelly							•	0	CRIB 5	TASK & SS
CrestJTM	Vele							•	0	CRIB 5	TASK & SS
CrestJTM	Cambridge							•	0	CRIB 5	TASK & SS
CrestJTM	Colorado							•	0	CRIB 5	TASK & SS
Yarwood	Dollaro (vinyl)			•					0	CRIB 5	TASK & SS
Yarwood	Aneurin (vinyl)				•				0	CRIB 5	TASK & SS
Yarwood	Ascot (vinyl)				•				0	CRIB 5	TASK & SS
Yarwood	Churchill (vinyl)					•			0	CRIB 5	TASK & SS
Yarwood	Camden							•	0	CRIB 5	TASK & SS
Yarwood	Style							•	0	CRIB 5	TASK & SS
Yarwood	Hammersmith							•	0	CRIB 5	TASK & SS
Yarwood	Capri							•	0	CRIB 5	TASK & SS

* WHEN TREATED

CRIB 5

TASK & SS

Featured swatches in following fabric brand pages

Yarwood

Mustang

PLEASE NOTE:
FABRIC BANDINGS - Should your fabric of choice not be listed please contact our sales teams who will be happy to assist. The above is FABRIC BANDINGS - Should your fabric of choice not be listed please contact our sales teams who will be happy to assist. The about intended as a guide only. Please ensure you check the suitability of your selected fabric for its application prior to ordering. LEATHER - All leather fabrics are priced on application.

FABRIC SWATCHES - We recommend that your final fabric selection is made based on a physical swatch only. Please note colour accuracy of printed fabric swatches is not guaranteed and is intended as a guide only.



Chieftain Fabrics are experts in vinyl upholstery. It is their only focus and they believe that for this reason, they are the best at what they do. Chieftain specialise in the design and production of high quality performance fabric and contract upholstery, and have done for over 60 years. With their unique mix of specialist expertise, innovative R&D and advanced materials, they produce an inherently better fabric.

Chieftain are constantly striving to keep up with ever changing technologies and have the only fabric that has passed both the Tropical test and Crib 7.



FABRIC BAND 3















Application

High traffic areas, stadia seating, restaurant, hotel, healthcare, prisons, high security environments etc.

Characteristics

Surface : Phthalate free PVC Backing: Cotton/PES Weight: 705 g/m2 Thickness: 1.10mm Bursting Strength: 1,200+kPa Abrasion: 500,000+ Martindale Rubs

Flame Retardancy

BS7176 Medium Hazard S.I. 1988 No.1324 Schedule 4 and 5 BS EN1021-1 and 2 CS-25 FMVSS 302 IMO A 652 (16) M2 В2

BS5852 Ignition Source 7 - Crib 7 as standard

Jungle / Tropical Test

ISO 1419: 1995 Accelerated Aging Test

Antimicrobial

ISO 22196 G21

Independent testing has verified that Just Colour is effective at reducing the spread of MRSA, E.Coli, and other similar bacteria.

See Chieftainfabrics.com for further details and cleaning instructions.



























FABRIC BAND 4

Lionella

Application

High traffic areas, stadia seating, restaurant, hotel, healthcare etc

Characteristics Surface: Phthalate free PVC 85%: 15% PU

Backing: 100% Organic Cotton Weight: 800g/m2 Thickness: 1.25mm Bursting Strength: 1,000+kPa

Abrasion : 500,000+ Martindale Rubs

BS5852 Ignition Source 5 - Crib 5 as standard BS7176 Medium Hazard S.I. 1988 No.1324 Schedule 4 and 5 BS EN1021-1 and 2







Pillar Box











Antimicrobial

ISO 22196

Independent testing has verified that Lionella is effective at reducing the spread of MRSA, E.Coli, and other similar bacteria.













chieftainfabrics

Flame Retardancy

CS-25 FMVSS 302 IMO A 652 (16)

See Chieftainfabrics.com for further details and











Trimcell Legend Application

chieftainfabrics

FABRIC BAND 3

Domestic application only - not suitable for contract use.

Characteristics

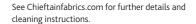
Surface : PVC Backing : PES or Cotton PES Weight: 608g/m2 Thickness: 1.00mm

Bursting Strength: 1,000+kPa Abrasion : 40,000+ Martindale Rubs

Flame Retardancy

BS7176 Low Hazard S.I. 1988 No.1324 Schedule 4 and 5 BS EN1021-1 and 2 CS-25

FMVSS 302 IMO A 652 (16)







Flame Retardancy

BS7176 Medium Hazard

BS EN1021-1 and 2


CS-25

FMVSS 302

IMO A 652 (16)

S.I. 1988 No.1324 Schedule 4 and 5

BS5852 Ignition Source 5 - Crib 5 as standard

















ISO 22196















Independent testing has verified that Carino

is effective at reducing the spread of MRSA, E.Coli,



and other similar bacteria.





















Application

High traffic areas, stadia seating, restaurant, hotel, healthcare etc

Characteristics

Surface : Phthalate free PVC Backing : Cotton/PES Weight: 705 g/m2 Thickness: 1.10mm Bursting Strength: 1,200+kPa






FABRIC BAND 3









417

camira

Camira have been weaving the fabric of the world for decades. They produce fabrics for spaces and places, from offices to schools, trains to buses, and shops to hospitals. Camira manufacture over 8 million metres of fabric a year so you're sure to have touched upon their fabrics either at work, at play or on the move. From their manufacturing plant, registered to ISO 9001 and 14001 standards, they make 8 million metres of fabric a year meeting international flammability regulations, celebrating colour, design, technical and environmental innovation.

CAMIRA MAIN LINE FLAX - FABRIC BAND 4

Composition

70% Virgin Wool, 30% Flax

Enviromental

Rapidly renewable and compostable.

Abrasion Resistance

Heavy duty / 10 year guarantee Independently certified to ≥50,000 Martindale cycles



Flammability EN 1021 - 1 (cigarette)

EN 1021 - 2 (match) BS 7176 Low Hazard BS 5852 Ignition Source 5 BS 7176 Medium Hazard BS 5867-2 Type B Curtains & Drapes UNI 9175 Classe 1 IM ÖNORM B 3825 & A 3800-1

Note: Flammability performance is dependent on components used. \\



cleaning instructions


Light Fastness

5 (ISO 105 - B02)

Fastness to Rubbing


Wet: 3, Dry: 4 (ISO 105 - x12)

See Camirafabrics.com for further details and









Light Fastness

6 (ISO 105 - B02)

Fastness to Rubbing

cleaning instructions

Wet: 4, Dry: 4 (ISO 105 - X12)

See Camirafabrics.com for further details and



CAMIRA SYNERGY - FABRIC BAND 5

Composition

95% Virgin Wool, 5% Polyamide. Non metallic dyestuffs

Weight

400g/m2 ±5% (560g/lin.m ±5%)

Abrasion Resistance

Heavy duty / 10 year guarantee Independently certified to ≥100,000 Martindale cycles



Flammability

EN 1021 - 1 (cigarette) EN 1021 - 2 (match) BS 7176 Low Hazard UNI 9175 Classe 1 IM NF D 60-013

ÖNORM B 3825 & A 3800-1 Optional: Please specify when ordering: BS 5852 Ignition Source 5 when FR treated

BS 7176 Medium Hazard when FR

Note: Flammability performance is dependent on components used

Light Fastness 5 (ISO 105 - B02)

Fastness to Rubbing Wet:4 Dry:4 (ISO 105 - X12)

Cleaning

Vacuum regularly. Professionally dry clean or wipe clean with a damp cloth.

See Camirafabrics.com for further details and cleaning instructions















CAMIRA RIVET - FABRIC BAND 1

Composition

100% Repreve Recycled Polyester. REPREVE® Unifi, Inc.

Environmental

Made from 100% post-consumer recycled polyester.

Weight

280g/m2 ±5% (390g/lin.m +/-5%)



Abrasion Resistance

Heavy duty / 10 year guarantee Independently certified to ≥80,000 Martindale cycles

Flammability


EN 1021 - 1 (cigarette) EN 1021 - 2 (match) BS 7176 Low Hazard

Note: Flammability performance is dependent on components used.











CAMIRA XTREME - FABRIC BAND 3

Composition

LDS 18

100% Recycled Flame Retardant Polyester Non metallic dyestuffs

Environmental

Made from 100% recycled polyester Certified to the EU Ecolabel

Weight

310g/m2 ±5% (435g/lin.m ±5%)

Abrasion Resistance

Heavy duty / 10 year guarantee Independently certified to ≥100,00 Martindale cycles

Flammability

EN 1021 - 1 (cigarette) EN 1021 - 2 (match) BS 7176 Low Hazard BS 5852 Ignition Source 5 BS 7176 Medium Hazard DIN 4102 B1

UNI 8456 & UNI 9174 Classe 1 NF D 60-013

Note: Flammability performance is dependent on components used.

Light Fastness 6 (ISO 105 - B02)


Fastness to Rubbing

Wet:4, Dry:4 (ISO 105 - x12) See Camirafabrics.com for further details and

cleaning instructions.















418

FINISHES & COLOURS

Our finishes are designed for ease of coordination and use, abundance of choice and thoughtfulness to the environment. The offering consists of a wide selection of textiles, paints, decors, veneer finishes, glass, acrylic, metals, and plastics.

On these pages we have listed some of our most popular MFC and Steel finishes to assist you in choosing the right finishes for your project.

STOCKED MFC COLOUR RANGES

Height Adjustable Desking, Bench Desking, Desking, Meeting Tables & Wooden Storage










Care & Maintenance



lead to changes in the gloss level and/or scratching of the material.

Due to its resistant, hygienic and dense surface, these Laminates do not require any special form of care. The surface

is generally easy to clean. Do not use sanitary cleaners or detergents with abrasive components, as such cleaners may



LEG FINISHES





PROJECT RANGE MFC FINISHES

Ranges Project, Storage & Meeting Tables

Due to its resistant, hygienic and dense surface, these Laminates do not require any special form of care. The surface is generally easy to clean. Do not use sanitary cleaners or detergents with abrasive components, as such cleaners may lead to changes in the gloss level and/or scratching of the material.




















LEG FINISHES





PICNIC AND PLATEAU MEETING TABLE FINISHES

Ranges

Picnic & Plateau

Care & Maintenance

Due to its resistant, hygienic and dense surface, these Laminates do not require any special form of care. The surface is generally easy to clean. Do not use sanitary cleaners or detergents with abrasive components, as such cleaners may lead to changes in the gloss level and/or scratching of the material.







LEG FINISHES





TALOS STEEL COLOURS

Ranges

Talos

Care & Maintenance

Carefully remove any loose surface deposits with a wet sponge. Use a soft brush (non abrasive) and a dilute solution of a mild detergent, eg, pH-neutral liquid hand dishwashing detergent in warm water (DO NOT use solvents) to remove dust, salt and other deposits.









BISLEY STEEL COLOURS

Ranges

Bisley Steel Storage

Care & Maintenance

Carefully remove any loose surface deposits with a wet sponge. Use a soft brush (non abrasive) and a dilute solution of a mild detergent, eg, pH-neutral liquid hand dishwashing detergent in warm water (DO NOT use solvents) to remove dust, salt and other deposits.



